# BACTERIAL NANOCELLULOSE FOR PAPERMAKING AND PACKAGING



Pratima Bajpai

**Bentham Books** 

# **Bacterial Nanocellulose for Papermaking and Packaging**

Authored by

## Pratima Bajpai

Pulp and Paper Consultant India

#### **Bacterial Nanocellulose for Papermaking and Packaging**

Author: Pratima Bajpai

ISBN (Online): 978-981-5322-16-3

ISBN (Print): 978-981-5322-17-0

ISBN (Paperback): 978-981-5322-18-7

© 2024, Bentham Books imprint.

Published by Bentham Science Publishers Pte. Ltd. Singapore. All Rights Reserved.

First published in 2024.

#### BENTHAM SCIENCE PUBLISHERS LTD.

#### End User License Agreement (for non-institutional, personal use)

This is an agreement between you and Bentham Science Publishers Ltd. Please read this License Agreement carefully before using the book/echapter/ejournal (**"Work"**). Your use of the Work constitutes your agreement to the terms and conditions set forth in this License Agreement. If you do not agree to these terms and conditions then you should not use the Work.

Bentham Science Publishers agrees to grant you a non-exclusive, non-transferable limited license to use the Work subject to and in accordance with the following terms and conditions. This License Agreement is for non-library, personal use only. For a library / institutional / multi user license in respect of the Work, please contact: permission@benthamscience.net.

#### **Usage Rules:**

- 1. All rights reserved: The Work is the subject of copyright and Bentham Science Publishers either owns the Work (and the copyright in it) or is licensed to distribute the Work. You shall not copy, reproduce, modify, remove, delete, augment, add to, publish, transmit, sell, resell, create derivative works from, or in any way exploit the Work or make the Work available for others to do any of the same, in any form or by any means, in whole or in part, in each case without the prior written permission of Bentham Science Publishers, unless stated otherwise in this License Agreement.
- 2. You may download a copy of the Work on one occasion to one personal computer (including tablet, laptop, desktop, or other such devices). You may make one back-up copy of the Work to avoid losing it.
- 3. The unauthorised use or distribution of copyrighted or other proprietary content is illegal and could subject you to liability for substantial money damages. You will be liable for any damage resulting from your misuse of the Work or any violation of this License Agreement, including any infringement by you of copyrights or proprietary rights.

#### **Disclaimer:**

Bentham Science Publishers does not guarantee that the information in the Work is error-free, or warrant that it will meet your requirements or that access to the Work will be uninterrupted or error-free. The Work is provided "as is" without warranty of any kind, either express or implied or statutory, including, without limitation, implied warranties of merchantability and fitness for a particular purpose. The entire risk as to the results and performance of the Work is assumed by you. No responsibility is assumed by Bentham Science Publishers, its staff, editors and/or authors for any injury and/or damage to persons or property as a matter of products liability, negligence or otherwise, or from any use or operation of any methods, products instruction, advertisements or ideas contained in the Work.

#### Limitation of Liability:

In no event will Bentham Science Publishers, its staff, editors and/or authors, be liable for any damages, including, without limitation, special, incidental and/or consequential damages and/or damages for lost data and/or profits arising out of (whether directly or indirectly) the use or inability to use the Work. The entire liability of Bentham Science Publishers shall be limited to the amount actually paid by you for the Work.

#### General:

2. Your rights under this License Agreement will automatically terminate without notice and without the

<sup>1.</sup> Any dispute or claim arising out of or in connection with this License Agreement or the Work (including non-contractual disputes or claims) will be governed by and construed in accordance with the laws of Singapore. Each party agrees that the courts of the state of Singapore shall have exclusive jurisdiction to settle any dispute or claim arising out of or in connection with this License Agreement or the Work (including non-contractual disputes or claims).

need for a court order if at any point you breach any terms of this License Agreement. In no event will any delay or failure by Bentham Science Publishers in enforcing your compliance with this License Agreement constitute a waiver of any of its rights.

3. You acknowledge that you have read this License Agreement, and agree to be bound by its terms and conditions. To the extent that any other terms and conditions presented on any website of Bentham Science Publishers conflict with, or are inconsistent with, the terms and conditions set out in this License Agreement, you acknowledge that the terms and conditions set out in this License Agreement shall prevail.

Bentham Science Publishers Pte. Ltd. 80 Robinson Road #02-00 Singapore 068898 Singapore Email: subscriptions@benthamscience.net



#### CONTENTS

FOREWORD	1
PREFACE	ii
ACKNOWLEDGEMENTS	iii
CHAPTER 1 GENERAL BACKGROUND AND INTRODUCTION INTRODUCTION BIBLIOGRAPHY	1
CHAPTER 2 PROPERTIES OF BACTERIAL NANOCELLULOSE INTRODUCTION BIBLIOGRAPHY	14
CHAPTER 3 BIOSYNTHESIS OF BACTERIAL NANOCELLULOSE INTRODUCTION BIBLIOGRAPHY	28
CHAPTER 4 METHODS FOR THE PRODUCTION OF BACTERIAL NANOCELLULOSE INTRODUCTION Static Fermentation Agitated Fermentation Industrial-scale Manufacturing BIBLIOGRAPHY	39 39 41 49 52
CHAPTER 5 APPLICATION OF BACTERIAL NANOCELLULOSE IN PAPERMAKING AND PACKAGING INTRODUCTION Brief Description of Stock Preparation, Papermaking, and Packaging Process	70
Application in Papermaking Additive/Paper-reinforcing Agent Coating	87
Enhancement of the Characteristics of Paper Manufactured from Low-quality and Nonwoody Fiber Sources Increasing Fire Resistance of Paper Increasing Barrier Properties of Paper Products	99
Impact on the Physical Properties and Printing Quality Increasing Durability of Paper Other Applications	102 102 104
Application in Packaging Active Packaging Intelligent Packaging BIBLIOGRAPHY	10 11
CHAPTER 6 CHALLENGES AND FUTURE PERSPECTIVES INTRODUCTION	12 12
SUBJECT INDEX	35

## FOREWORD

Dr. Pratima Bajpai is one of the most prestigious and renowned authors in the pulp and paper industry. She has a great ability to write extensively yet concisely, using her expertise and the most important bibliographical references. Her books are very well accepted by people interested in improving their knowledge. Several of her texts are related to the important utilization of biotechnology in fields, such as environmental and industrial processing technologies. The utilization of microorganisms as an aid to develop new products and improve traditional (or even new) production processes has deserved great attention at present days. In recent years, bacterial or microbial cellulose has played an important role in some specific areas in terms of product development, mainly those related to medicine. As an extension of this specific biotech area, bacterial nanocellulose is expected to have new and promising industrial potentials, mainly in the paper and packaging industries. In this regard, this book by Dr. Bajpai covers theoretical, practical, and product development approaches to bacterial nanocellulose. The topics being reviewed in the book are at the frontier of technological knowledge, and Dr. Bajpai has the vision to write about them and disclose them to future book readers. These technologies are natural and environment-friendly and may bring benefits to human society. For this reason, I am sure this book will become a kind of knowledge foundation on this topic to help further developments in the industry, paper businesses, and the environment.

> Celso Foelkel Consultant, Professor, Writer, and Researcher

## PREFACE

Large-scale biopolymers that may be obtained from various natural sources are the subject of an increasing amount of research. Significant advancements in this sector show how promising it is to create and apply novel biomaterials for a variety of uses. The most prevalent molecule on earth, cellulose, is one of the earliest and most promising biopolymers. The primary sources of cellulose for all goods made or produced from it are wood and cotton. Furthermore, certain bacterial species that may be cultivated in culture are also responsible for the synthesis of cellulose, as are plankton and unicellular algae found in seas. When compared to other naturally occurring or artificially created nanomaterials, bacterial nanocellulose (BNC) is a singular natural nanomaterial. Numerous bacteria have the ability to generate BNC, which helps them survive in various ecological environments. Beyond its potential applications in biology, BNC has also shown promise in the paper sector, as evidenced by recent research. High inter-fiber hydrogen bonding is ensured by its nanoscale fiber size and plenty of free hydroxyl groups. As a result, BNC has a lot of promise for use as a reinforcing material. It works particularly well with recycled and nonwoody cellulose fiber paper. Modified BNC exhibits significant promise for the creation of specialty and fireresistant sheets in addition to improving the strength and durability of paper. By creating innovative, value-added products that extend the life of paper, BNC has the potential to completely transform the papermaking sector. To make this technique commercially viable, however, the biotechnological components of BNC must be enhanced in order to reduce manufacturing costs. The production of culture techniques, biosynthesis, special structural features, and uses in papermaking and packaging are all covered in this book to highlight the significance of BNC as a highly biocompatible and promising material that can be obtained from sustainable natural resources.

> Pratima Bajpai Pulp and Paper Consultant India

## ACKNOWLEDGEMENTS

I am grateful for the help of many people and companies/organizations for providing information. I am also thankful to various publishers who gave me permission to use their content. Deepest appreciation is extended to Elsevier, Springer, Hindawi, MDPI, IntechOpen, Frontiers, SpringerOpen, and other open-access journals and publications. I would also like to offer my sincere thanks to Ms Jana Jenson, Senior Publications Manager to include the material from Tappi Journal.

## **General Background and Introduction**

**Abstract:** Bacterial nanocellulose (BNC) is a singular natural nanomaterial when compared to other naturally occurring or artificially created nanomaterials. Numerous bacteria have the ability to generate BNC, which helps them survive in various ecological environments. Due to its exceptional physico-chemical and biological properties, it is becoming a biomaterial that is significant in many industrial areas. BNC is a strong contender for usage in papermaking because of its intrinsic nanometric size and strength characteristics. For the manufacture of cellulose, *Gluconacetobacter xylinus*, previously known as *Acetobacter xylinus*, is the species of bacteria that has been investigated the most. These bacteria are confined behind a gelatinous, skin-like BNC membrane, which keeps them at the surface of the culture medium throughout the production of cellulose. Bacterial-derived cellulose nanofibrils have the benefit of having unique characteristics, plus the ability to modify culture conditions to change the way the nanofibrils develop and crystallize. An overview and background information on bacterial nanocellulose are provided in this chapter.

**Keywords:** Acetobacter xylinus, Bacterial nanocellulose, Cellulose biosynthesis, Cellulose nanofibrils, *Gluconacetobacter xylinus*, Nanomaterial, Papermaking.

#### **INTRODUCTION**

Cellulose is one of the most abundant and commercially significant biodegradable polymers on Earth on a worldwide scale (Romling and Galperin, 2015; Kim *et al.*, 2006). With the yearly production of cellulose anticipated to exceed 180 billion tons, the market is seeing an increase in demand for cellulose and its derivatives (Sundarraj and Ranganathan, 2018; Zhang *et al.*, 2021; Hafid *et al.*, 2021). Cellulose is the most prevalent biomaterial derived from renewable resources like fungi, algae, and terrestrial plants (Gupta *et al.*, 2019). It is a homogenous polymer composed of  $\beta$ -(1, 4) connected  $\beta$ -D-glucopyranose units (Moon *et al.*, 2011; Mohite and Patil, 2014). As it is widely accessible, inexpensive, and easy to process, cellulose has long drawn the interest of academics and is frequently used in many different applications (Motaung and Linganiso, 2018). Cellulose is appropriate for numerous industrial uses because of its many attributes, including its low weight, hydrophilic and hygroscopic nature, non-toxicity, mechanical strength, biodegradability, and recyclability (Zhang *et al.*, 2021; Du *et al.*, 2018; Hafid *et al.*, 2021). Cellulose and its derivatives, like microcrystalline cellulose,

> Pratima Bajpai All rights reserved-© 2024 Bentham Science Publishers

#### 2 Bacterial Nanocellulose for Papermaking and Packaging

cellulose esters, cellulose ethers, cellulose fiber, and nanocellulose, can be used to make a lot of different things. These are widely utilized in the manufacture of paper, textiles, pharmaceuticals, medicines for pets, cosmetics, food, and water treatment products (Lakshmi *et al.*, 2017; Arca *et al.*, 2018; He *et al.*, 2020; Kassab *et al.*, 2020).

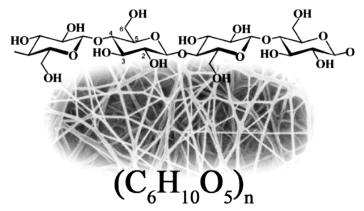
Acetobacter xylinus was first identified in 1886, and since the 1950s, its cellulose synthesis has drawn growing interest (Brown, 1886a,b). The production of bacterial nanocellulose (BNC) from "Acetobacter xylinum" has been the focus of many studies since the 1970s, when Malcolm Brown and colleagues at the University of Texas conducted their studies on it (Brown, 1996, Brown et al., 1976a,b). In nature, BNC biofilms are able to promote bacterial colonization of disintegrating substrates and reduce the chances that other species will effectively compete with cellulose-synthesizing bacteria for scarce resources, such as decaying fruit. The purpose of cellulose biofilms is to capture carbon dioxide generated during the tricarboxylic acid cycle, preserve moisture to keep the bacteria from getting dehydrated, and offer buoyancy to the bacteria. Moreover, it has been proposed that bacteria make cellulose to shield themselves from harmful substances and UV radiation as well as to maintain an aerobic environment (Eichhorn et al. 2001; Brown 2004; Putra et al. 2008; Rajwade et al. 2015; Retegi et al. 2010; Ross et al. 1991; Schramm and Hestrin 1954; Williams and Cannon 1989; Iguchi et al. 2000; Somerville 2006; Shoda and Sugano 2005; Glaze, 1956). The cellulose biofilms produced by plant-associated bacteria assist in binding the bacteria to the plant tissue, creating an environment that is more suitable for their growth (Romling, 2002). A special kind of nanocellulose that is used in several sectors is BNC. Despite this, its immense potential as a multifunctional material has been constrained by high production costs.

Fig. (1) depicts the chemical structure of BNC (Mensah *et al.*, 2021). It contains several hydroxyl groups (OH), which creates an environment that is conducive to the absorption and assimilation of other hydrophilic compounds and nanoparticles (Portela da Gama and Dourado, 2018; Keshk, 2014; Jozala *et al.*, 2016; Gama *et al.*, 2012).

Bacteria release a viscous gel made of cellulose fibrils with a delicate structure found outside of their cell walls. The BNC fibrils have a width of 20–100 nm and are made up of even smaller cellulose nanofibrils, which have a width of 2-4 nm. BNC shows a higher degree of polymerization, molar mass, crystallinity (60–80%), and purity. BNC usually has a very high mechanical strength, but it is also quite elastic and formable. Due to its extremely porous structure and huge specific surface area, BNC has a great water-retaining capacity when compared to cellulose nanoparticles derived from plants. The structure of BNC is more

#### **General Background**

intricate and sophisticated. It is devoid of lignin and hemicellulose. It demonstrates increased water absorption capacity, Young's modulus, and crystallinity. It may be grown in any thickness and form and generated on a variety of substrates. The quality of the cellulose is determined by the bacterial strain and the growth medium.



**Fig. (1).** Chemical structure of bacterial cellulose (Mensah *et al.*, 2021) (distributed under the terms and conditions of the Creative Commons Attribution (CC BY) license).

The cornerstone for the economical use of BNC in the Philippines was formed in 1819 by the fortunate discovery of pineapple peels in Laguna, which were used to bleach pina cloth. In addition, acetic acid bacteria were cultivated on pineapple peels in order to promote their proliferation and cellulose synthesis. The Nata de Coco cottage enterprise has developed into a prosperous conventionally fermented food business in numerous Pacific countries after multiple attempts at fermenting under static culture (Lapuz *et al.*, 1967; Anna Seumahu *et al.*, 2007; Sanchez, 2008; Rahayu and Budhiono, 1996; Setyawaty *et al.*, 2011; Gallardo-de Jesus *et al.*, 1973).

Due to its ability to hold onto water and its nanostructured form, which resembles the shape of the cell protein collagen, BNC is perfect for immobilizing and adhering to cells. BNC is useful for a variety of applications because of its various distinctive qualities as well as the fact that it is a material that is Generally Regarded As Safe (GRAS) (Reshmy *et al.*, 2021; Skočaj, 2019; Lourenço *et al.*, 2023). Biocomposites of BNC are used in wound repair, tissue regeneration, drug delivery, and the creation of artificial blood channels (Biofill is one example) (de Amorim *et al.*, 2020). If the high production costs can be decreased by using state-of-the-art multipurpose culture medium and switching to high-efficiency bioreactors for bioprocessing, BNC could be able to compete more successfully in the biomedical business.

## **Properties of Bacterial Nanocellulose**

Abstract: Bacterial cellulose is recognized as a multifaceted, versatile biomaterial with abundant applications. It is a completely biodegradable, ecological, non-toxic, chemically stable, and biocompatible material. Unlike plant cellulose, it is characterized by high crystallinity, a higher degree of polymerization, and higher tensile strength and Young's modulus. In addition, bacterial cellulose, unlike vegetable cellulose, has a smaller diameter of fibres and hence possesses higher hydrophilicity. The properties of bacterial cellulose depend on multiple factors, such as culture conditions, the type of microorganisms, and nutrients present in the growth medium. These factors have a huge impact on the properties of the polymer, such as strength, crystallinity, degree of polymerization, or hygroscopicity.

**Keywords:** Bacterial cellulose, Biodegradable, Biocompatible, Chemically stable, Degree of polymerization, Non-toxic, Renewable.

#### INTRODUCTION

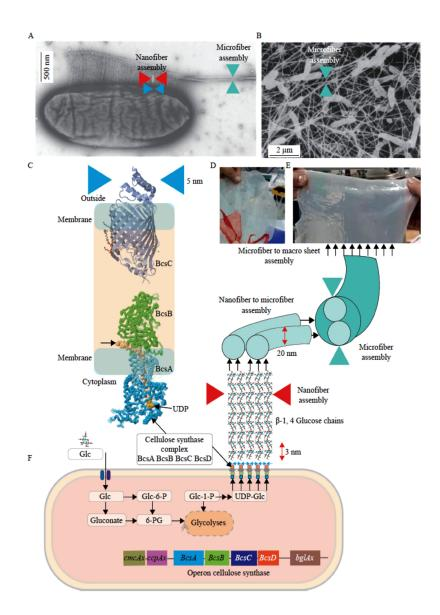
The use of cellulose nanoparticles, also referred to as cellulose elements with at least one dimension within the range of 1 to 100 nm, has expanded in recent years due to their numerous desirable characteristics, including their reusability, abundance, affordability, low cost of raw materials, the higher surface to volume ratio, stiffness and strength, extremely low thermal expansion coefficient, and low density and weight combined with biological degradation. There are many methods for extracting cellulose nanoparticles from lignocellulose, including acid hydrolysis and extensive mechanical processing. The fact that some bacteria may produce cellulose microfibres as a significant metabolite in a particular fermentation medium and favorable circumstances for fermentation is already well recognized (Barja, 2021). Despite having the same chemical formula as plant cellulose, bacterial nanocellulose (BNC) is fundamentally different from it because of its distinct nanofiber architecture. BNC has become increasingly popular in recent years as a result of the peculiar way in which released fibrils self-assemble into nanostructured biomaterials with extraordinary biophysical properties that are useful for a range of biological applications (Sharma and Bhardwaj, 2019; Reshmy et al., 2001; Lahiri et al., 2021). BNC also falls under the group of substances whose safety has been largely acknowledged.

> Pratima Bajpai All rights reserved-© 2024 Bentham Science Publishers

#### **Bacterial** Nanocellulose

#### Bacterial Nanocellulose for Papermaking and Packaging 15

Adrian Brown first made reference to BNC in 1886. In fact, when studying the chemical reactions of Bacterium aceti, he utilized an additional acetic ferment known for its ability to yield the "mother of vinegar" (Brown, 1986a,b; 1996). This did not resemble Bacterium aceti in appearance, and the film that formed on the medium's surface was quite durable and felt like an animal membrane to the touch. Additionally, Brown was able to confirm that this "vinegar plant" possessed all the properties of cellulose based on the outcomes of treating this film with various chemical solutions (Hu et al., 2014). The name "Bacterium xylinum" was given to this acetic ferment as a result of this discovery. Nowadays, the bacterium is referred to as *Komagataeibacter xvlinus* (or sometimes Gluconacetobacter xylinus) and is considered to be the reference acetic acid bacteria for producing cellulose. Although plant cellulose (PC) and BNC are chemically similar, there are significant differences between them in terms of macromolecular characteristics, purity, and physical properties. Since BNC does not include lignin, hemicellulose, or pectin, it has a higher degree of purity than PC and can crystallize and polymerize to a greater extent (Czaja *et al.*, 2007). Thus, lengthy and constrictive purifying operations are avoided by using BNC for PC, thus reducing pollution. BNC contains a network of ultrafine fibers with a diameter of 20–100 nm, or approximately 100 times more slender than cellulose fibers from plants (Fig. 1A-E). It is very resistant to wet environments, has great elasticity, and has outstanding conformability due to its distinctive nanomorphology, which allows it to hold 200 times its dry weight in water (Ross et al., 1991). Bandages have been made using these unique qualities, among other things, in the medical industry (Moradali and Rehm, 2020). In actuality, BNC is a porous substance that functions as a physical barrier to prevent pathogens from the outside while allowing the passage of antibiotics and other medications. Additionally, because of its exceptional capacity to hold water, it hastens wound healing since re-epithelialization advances while the site is still moist (Ullah *et al.*, 2016; Picheth et al., 2017). BNC can be used in speakers and headphones as a high-frequency diaphragm due to its extraordinary capacity to preserve its form (high Young's modulus) and quick sound transmission over a broad frequency range (Iguchi et al., 2000). The paper industry also utilizes BNC since it can be added to paper pulp in particular amounts to create higher-quality paper with better tensile strength and four to five times stronger folding resistance (Iguchi et al., 2000). Last but not least, the distinct inherent properties of BNC have also been marketed in industries, including food, textiles, agriculture, and cosmetics (Wang et al., 2019; Lin et al., 2013). Considering all of these features, together with the fact that using PC reduces forest resources and thus causes a number of environmental problems, BNC can be used as a viable substitute for plant-based cellulose.



**Fig. (1).** Bacterial nanocellulose biosynthesis. A and B: Electron microscopy image of bacteria synthesizing cellulose and their assembly into nanofibers and microfibers in the medium. C: Cellulose synthase complex. D: Dry bacterial nanocellulose sheet (red is a dyed piece). E: Wet bacterial nanocellulose sheet. F: Schematic representation of bacterial cell synthesizing cellulose assembling into nanofiber and microfiber structures (Barja *et al.*, (2021); distributed under the Creative Commons Attribution (CC BY 4.0) license).

## **Biosynthesis of Bacterial Nanocellulose**

**Abstract:** Bacterial nanocellulose (BNC) biosynthesis is a well-organized and strictly controlled process and has two stages: first, the formation of 1,4-glucan linkages, and subsequently the assembly and cellulose crystallization. The process starts with the carbon source, such as glucose and fructose, being transported into the cell, where the cellulose precursor UDPG is produced. Bcs then polymerizes glucose from UDPG into 1,4-glucan strands. Finally, cellulose chains are secreted as sub-fibrils through pores in the cell membrane and then combined into ribbons in a 3D nanofiber network supported by hydrogen bonds.

**Keywords:** Bacterial cellulose, Bacterial nanocellulose, Cellulose biosynthesis, Glucokinase phosphorylates, Glucose-6-phosphate, Phosphoglucomutase, UDPG-pyrophosphorylase.

#### **INTRODUCTION**

Various bacterial genera are involved in the synthesis and metabolism of cellulose, such as *Azotobacter, Rhizobium, Aerobacter, Salmonella, Agrobacterium, Acetobacter, Achromobacter, Escherichia, Pseudomonas, Putida, Burkholderia, etc.* Table 1 lists some of the popular bacterial strains that produce bacterial nanocellulose (BNC).

Bacterial cell synthesis is a major contributor to the production of BNC through oxidative fermentation. Glucose chains made inside a bacterial cell are released *via* the cellular pore when a bacterial cell starts BNC production. These glucose chains aggregate to form cellulose strips. The web-like network of cellulose strips creates an extremely porous matrix network, and hydrogen bonds serve to hold the cellulose chain together. These BNC fibrils, when used as biocomposites, are about 100 times smaller in size as compared to plant cellulose. The bacterial species that has been found to produce cellulose in amounts that are commercially viable is *Acetobacter* sp. According to Esa *et al.* (2014), the fibrous patterns give BNC porosity and mechanical strength. In the presence of water and air, BNC develops a white, leathery texture. Although it has a molecular structure that is similar to phytocellulose, it is very different from it in terms of biocompatibility,

Pratima Bajpai All rights reserved-© 2024 Bentham Science Publishers

#### **Biosynthesis of Bacterial**

#### Bacterial Nanocellulose for Papermaking and Packaging 29

tensile strength, purity, porosity, polymerization, and capability for water retention and reuse (Wu *et al.*, 2014).

Bacterial Strain	Supplement	Carbon Source	Duration	Yield (g/L)	References
Acetobacter xylinum BRC 5	Oxygen ethanol	Glucose	50 h	15.3	Halib et al. (2012)
Acetobacter xylinum BPR2001	Oxygen, agar,	Fructose	72 h	14.10	Shi et al. (2014)
Acetobacter xylinum BPR2001	—	Molasses	72 h	7.82	Phisalaphong and Chiaoprakobkij (2012)
Acetobacter xylinum BPR2001	Agar	Fructose	56 h	12.00	Han <i>et al.</i> (2018)
<i>A. xylinum</i> ssp. sucrofermentans BPR2001	Oxygen, agar	Fructose	44h	8.70	Lin et al. (2011)
<i>A. xylinum</i> ssp. sucrofermentans BPR2001	Oxygen	Fructose	52 h	10.40	Khirrudin (2012)
Acetobacter xylinum NUST4.1	Sodium Alginate	Glucose	5 days	6.00	Xiao <i>et al.</i> (2012)
Gluconacetobacter xylinus IFO 13773	_	Molasses	7 days	5.76	Keshk and Sameshima, 2006
Gluconacetobacter sp. RKY5	—	Glycerol	144 h	5.63	Khirrudin (2012)
Gluconacetobacter xylinus strain K3	Green tea	Mannitol	7 days	3.34	Wu et al. (2013)
Gluconacetobacter xylinus IFO 13773	Lignosulfonate	Glucose	7 days	10.10	Karim <i>et al.</i> (2016)
Acetobacter xylinum E25	—	Glucose	7 days	3.50	Urbina et al. (2018)
Acetobacter sp. A9	Ethanol	Glucose	8 days	15.20	Shi et al. (2014)
Acetobacter sp. V9	Ethanol	Glucose	8 days	4.16	Hussain et al. (2017)
Gluconacetobacter hansenii PJK	Ethanol	Glucose	72 h	2.50	Hussain <i>et al.</i> (2017)
Gluconacetobacter hansenii PJK	Oxygen	Glucose	48 h	1.72	Lin et al. (2011)

Mishra et al. (2022) (Distributed under the terms of Creative Commons CC-BY license).

The process of BNC synthesis is a complex, highly specific, and highly controlled process that involves several steps (Barja 2021; Lee *et al.*, 2014; Tonouchi, 2016; Acheson *et al.*, 2019a, b; Morgan *et al.*, 2013). Numerous genes encode for distinct enzymes found in catalytic complexes in addition to regulatory proteins

(Fig. 1F, Chapter 2) (Barja, 2021) When using glucose as a source of carbon, BNC is broken down by four primary metabolic pathways (Barja, 2021):

- Glucokinase phosphorylates glucose to glucose-6-phosphate (Glc-6-P).
- Phosphoglucomutase isomerises Glc-6-P to Glc-1-P.
- UDPG-pyrophosphorylase produces uridine diphosphate glucose (UDP-glucose), a direct precursor of cellulose.
- The cellulose synthase complex polymerizes UDP.

BcsA, BcsB, BcsC, and BcsD are the four proteins that make up cellulose synthase in *K. europaeus* and *K. xylinus* (Fig. 1C, Chapter 2) (Barja, 2021). The genes that produce these proteins come together to create an operon known as "bacterial cellulose synthase" (bcs), which is controlled by a single promoter (Ross *et al.*, 1987). The catalytic role of the inner membrane in producing BNC and enlarging the transmembrane hole is played by the membrane protein BcsA (Fig. 1C and F, Chapter 2) (Barja, 2021) Eight transmembrane segments make up its structure, along with two cytoplasmic domains: a catalytic  $\beta$ -1,glycosyltransferase domain that is preserved between transmembrane helices four and five and a C-terminal fragment with a PilZ domain that binds the cyclic secondary messenger diguanosine monophosphate (c-di-GMP). The secondary messenger cdi- GMP stimulates BcsA activity (Ross *et al.*, 1987). C-Di-GMP binds to PilZ in BcsA, causing a change in conformation that enables UDPglucose to pass through the catalyst site. Cellulose synthase, therefore, does not work or function poorly without cdi-GMP (Ross *et al.*, 1991).

 $\beta$ -1,4-glucan chains are formed when the UDP-glycoprotein disassembles due to the activity of the catalytic domain. A solitary TM helix that interacts with BcsA holds the BcsB protein on the inner membrane (Fig. 1C and F, Chapter 2) (Barja, 2021).

It is believed that BcsB has two carbohydrate-binding domains that it uses to direct the polymer over the periplasm and in the direction of the outer membrane (Morgan *et al.*, 2013). BcsB is essential for the catalytic action of BcsA under all conditions due to their interaction, which enables the stability of the BcsA TM region and the synthesis of catalytically active synthase. BcsA and BcsB are combined into a single polypeptide in several species. The BcsC protein's structure, which includes a beta-barrel inside the outer membrane and a periplasmic domain that contains a tetratricopeptide repeat, suggests that this protein is involved in the construction of the complex. Moreover, pore-forming the outer membrane using BcsC would make the release of periplasmic cellulose from the cell easier. In contrast to *in vitro* research, BcsC is necessary for producing cellulose *in vivo* (Saxena *et al.*, 1994).

## Methods for the Production of Bacterial Nanocellulose

**Abstract:** Bacterial nanocellulose (BNC) has been produced utilizing a range of techniques, which include continuous culture techniques employing common bioprocesses like bioreactors, as well as batch and fed-batch growth techniques. The final application of BNC dictates the manufacturing strategy since the procedure directly affects the supramolecular structure and mechanical and physical characteristics of BNC. Techniques for the production of bacterial nanocellulose are described in this chapter.

**Keywords:** Agitated fermentation, Bacterial nanocellulose, Batch culture, Continuous culture, Fed-batch culture, Industrial-scale production, Static fermentation.

#### **INTRODUCTION**

Over the past 10 years, researchers have become interested in bacterial nanocellulose (BNC) because of its excellent physical properties, which include biocompatibility, thermal stability, crystallinity, and good tensile capabilities (Zhang et al., 2020; Abol-Fotouh et al., 2019; Reshmy et al. 2021; Al-Hagar and Abol-Fotouh, 2022). Even though its molecular structure resembles plant cellulose (C6H10O5), BNC is formed as a network of three-dimensional nanofibers, is naturally clean and devoid of hemicellulose and lignin, and has far superior properties in terms of water-holding capacity, surface area, and polymerization (Cacicedo et al., 2016; Chen, 2016). BNC has been utilized in a number of industries, including food packaging, food industry, waste-water treatment, textiles, pharmaceutical and biomedical industries, as well as electroconductive composites (Abol-Fotouh et al., 2019; Reshmy et al., 2021; Gregory *et al.*, 2021). Despite the wide variability in production output, it has been demonstrated that several taxa, including Agrobacterium, Komagataeibacter, Agrobacterium, Azotobacter, Rhizobium, Salmonella, Sarcina, and Achromobacter, among others, synthesize BNC (Rahman, et al., 2021). However, Komagataeibacter (formerly Acetobacter) members were found to be the most productive producers of BNC. Komagataeibacter xylinus is used as the

#### 40 Bacterial Nanocellulose for Papermaking and Packaging

Pratima Bajpai

model bacterial strain for BNC synthesis (Singhania *et al.*, 2021). Although BNC is becoming more important on a global basis, there are still a number of obstacles in the way of its mass production and use, such as lengthy propagation times, limited yields, and thin cellulose layers (Blanco Parte *et al.* 2020). Researchers have worked hard to improve the BNC yield independent of production circumstances, medium composition, or strain efficacy. The medium makes up around 30% of the overall production expenses (Zhang *et al.*, 2020; Abol-Fotouh *et al.*, 2020). Researchers have explored less costly sources of carbon and nitrogen, such as food leftovers, paper industry effluents, wastes from the textile industry, and agro-industrial wastes. Optimizing the production parameters is another way to increase the BNC yield. Furthermore, there is a need to examine several bioreactors to identify which ones would provide the ideal circumstances for the used bacteria, whether they are in a static or agitated form (Gregory, *et al.*, 2021).

BNC has been produced utilizing a range of techniques, including fed-batch and batch culture as well as continuous cultivation in bioreactors and other common bioprocesses (Costa *et al.*, 2017; Raiszadeh-Jahromi *et al.*, 2020; Ye *et al.*, 2019; Tsouko *et al.*, 2020; Kumar *et al.*, 2019; Revin *et al.*, 2018; Zhang *et al.*, 2018; Yang *et al.*, 2019; Mangayil *et al.*, 2021; Lee *et al.*, 2021; Wu *et al.*, 2021; Khan *et al.*, 2020; Gao *et al.*, 2021; Sharma and Bhardwaj, 2019).

Numerous experiments comparing the static and agitated modes of BNC manufacturing have been conducted to determine which is the most effective technique (Czaja *et al.*, 2004; Zywicka *et al.*, 2015). The discovery of new strains producing BNC emerged (Castro *et al.*, 2012). The ultimate use of BNC dictates the manufacturing approach, as the process has a direct effect on the material's supramolecular structure and also its physical and mechanical properties. In place of traditional sugar sources, novel substrates like wastewater from various industries, many of which are rich in sugars, such as the wastewater from hot water wood extract, candied jujube-processing industry, and agroindustrial wastes like sugarcane scum during production of jaggery, coconut water, and pineapple waste, are becoming more important (Li *et al.*, 2015; Kiziltas *et al.*, 2015; Adnan, 2015; Khattak *et al.*, 2015; Vazquez *et al.*, 2013).

The final use of BNC determines whether these two production methods, stirred culture or static culture, should be used as the technique of culture that affects the physical, mechanical, and morphological properties of the resultant polymer. For instance, cellulose generated in agitated culture is less strong mechanically than cellulose produced in static culture. Contrary to static cultures, agitated cultures yield lower yields and are more susceptible to microbial mutation, which may influence BNC generation. Greater culture space and more time are needed for

#### Methods for the Production

static cultures (Jeon *et al.* 2014; Chawla *et al.* 2009; Keshk, 2014; Lee *et al.* 2014; Cakar *et al.* 2014; Reshmy *et al.*, 2021; Singhania *et al.*, 2022; Tyagi and Suresh, 2015).

Fig. (1) shows bacterial cellulose production (de Souza *et al.*, 2023). At the airliquid contact of the culture medium, a gelatinous pellicle develops during static fermentation (Figs. **2a** and **b**) (Zhong, 2020). The culture fluid contains little, uneven pellets that are suspended entirely during an agitated fermentation (Figs. **2c** and **d**) (Zhong, 2020).

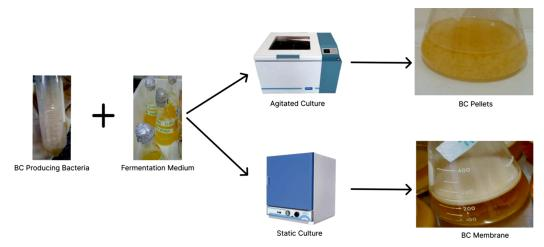


Fig. (1). Bacterial cellulose production. de Souza *et al.* (2023). Distributed under the terms and conditions of the Creative Commons Attribution (CC BY) license.

#### **Static Fermentation**

The most common way of making BNC is by static cultivation, which results in the formation of a dense layer of white, leather-like pellicle BCP at the interface between the air and the liquid (Kuo *et al.* 2015b). The creation of flat BNC with very pure structures and properties is advantageous for the application for which it is designed. It produces pellicles that are utilized in wound treatment and have a lamellar structure and little branching.

One well-known and often utilized technique for creating BNC is static culture. The method is well-liked for fabricating BNC in a lab setting as it is simple to use and necessitates little shear force. Incubation takes place in different shapes and sizes of containers using a culture media that has a pH range of 4.5 to 6.5. BNC, made using the static technique, has the same form as the container holding the nutrition media. Based on several studies, this approach is utilized to yield the most uniform supramolecular BNC structure and very stable substance. Due to its

## Application of Bacterial Nanocellulose in Papermaking and Packaging

**Abstract:** Bacterial nanocellulose (BNC) has several intriguing potential uses and is now employed in various industries because of its remarkable mechanical qualities. The application of bacterial nanocellulose in papermaking and packaging is discussed. A brief description of papermaking and packaging is also presented. BNC is a preferred material for the paper manufacturing sector. The active and intelligent food packaging of BNC offers a new and innovative approach to extending the shelf life and maintaining, improving, or monitoring product quality and safety.

**Keywords:** Active packaging, Bacterial nanocellulose, Barrier properties, Coating, Cellulose nanofibrils, Fire-resistant paper, Intelligent packaging, Mineral filler, Papermaking, Packaging, Printing quality, Specialty papers.

#### **INTRODUCTION**

It is crucial to familiarize readers with stock preparation, papermaking, and packaging procedures before delving into the use of bacterial nanocellulose in these processes.

## Brief Description of Stock Preparation, Papermaking, and Packaging Process

A number of procedures are used in stock preparation to adjust pulp qualities so they match the final product. Optimizing stock preparation requires striking a balance between the dependability and efficiency of the papermaking process and the final product's quality. Fiber stock preparation systems aim to adjust various raw materials so that the final stock provided to the paper machine meets both the equipment's specifications and the quality standards set for the paper or board that is produced. Both recovered paper grades and other kinds of virgin pulps are utilized as raw materials (Biermann, 1996; Paulapuro, 2000). They are available for purchase as bundles, loose stuff, or suspensions in integrated mill scenarios. Regarding the fibers, additives, and contaminants, the end product is a suspension with predefined quality in terms of composition and attributes. This quality essen-

#### Papermaking and Packaging

tially determines the runnability of paper machines. It serves as the foundation for both the board's and the finished paper's quality.

The manufacturing of paper and paperboard involves many processes (Table 1). Similarly, in stock preparation, several steps are involved (Table 2). These procedures differ significantly depending on the required supply quality and the raw stock used. For example, the slushing and deflaking processes are skipped when the pulp is pushed straight out of the pulp mill. The following processes are carried out at paper mills: metering, mixing, and dispersion of fiber and additives. Regarding the manufacture of virgin pulp stock, Kadant Lamort has presented some novel ideas.

Operation	Processes
Raw Material Preparation	Debarking Chipping and Conveying
Pulping	Chemical Pulping Semichemical Pulping Mechanical Pulping Recycled Paper Pulping
Chemical Recovery	Evaporation Recovery Boiler Recausticizing Calcining
Bleaching	Mechanical or Chemical Pulp Bleaching
Stock Preparation and Papermaking	Preparation of stock Dewatering, Pressing and drying Finishing

Table 1. Steps involved in the manufacturing of pulp and paper.

Table 2. Unit proc	esses in stock	preparation.
--------------------	----------------	--------------

Unit Process	Objective
Slushing and deflaking	To break down the fiber raw material into a suspension of individual fibers. Slushing should at least result in a pumpable suspension, enabling coarse separation and deflaking if required. In the case of recovered paper, ink particles and other nonpaper particles should be detached from the fibers.
Screening	To separate particles from the suspension, which differ in size, shape, and deformability from the fibers.
Fractionation	To separate fiber fractions from each other according to defined criteria, such as size or deformability of the fibers.

72 Bacterial Nanocellulose for Papermaking and Packaging (Table 2) cont.....

Pratima Bajpai

Unit Process	Objective	
Centrifugal cleaning	To separate particles from the suspension, which differ in specific gravity, size, and shape from the fibers.	
Refining	To modify the morphology and surface characteristics of the fibers.	
Selective flotation	To separate particles from the suspension, which differ in surface properties (hydrophobicity) from the fibers.	
Nonselective flotation	To separate fine and dissolved solids from water.	
Bleaching	To impart yellowed or brown fibers with the required brightness and luminance.	
Washing	To separate fine solid particles from suspension (solid/solid separation).	
Dewatering	To separate water and solids.	
Dispersing	To reduce the size of dirt specks and stickies (visibility, floatability), to detach ink particles from fibers.	

Based on Holik (2006).

To create a slush or slurry, dry pulp is mixed with water using pulpers. The pulper's stock undergoes frequent acceleration and deceleration, and the steep velocity gradients create hydrodynamic shear forces that follow work to separate any flakes into individual fibers and relax the fibers.

For the majority of paper grades, pulp from a mill that does not undergo mechanical treatment is inappropriate. Unbeaten virgin pulp produces bulky, rough-surfaced paper with low strength. Strong bonds must form at the places of contact, and the fibers need to be evenly matted into a sheet of high-quality paper. The techniques that alter the undesired traits include beating and refining (Baker, 2000). One of the most crucial steps in preparing fibers for papermaking is mechanical treatment. "Beating" refers to batch processing stock in a Hollander beater or similar device. When pulps are constantly run through one or more refiners, either in parallel or in series, the process is referred to as refining. For particular paper grades, refining generates distinct fiber characteristics in different ways. Generally, the goal is to minimize the formation of drainage resistance while maximizing the bonding capacity of the fibers without unduly weakening each one individually. Therefore, the qualities needed for the finished paper serve as the basis for the refining process. Due to variations in their physical characteristics, various fiber types respond in multiple ways (Baker, 2000, 2005). The kind of fibers must be considered throughout the refining process. Table 3presents typical refining conditions for a few hardwood pulps. Refining is affected by a number of elements, including the kind of pulps, equipment characteristics, and process parameters (Table 4).

**CHAPTER 6** 

## **Challenges and Future Perspectives**

Abstract: Bacterial nanocellulose (BNC) is a material of enormous industrial concern and is known to have applicability in versatile fields. Therefore, the additional impetus is obligatory to make this greener material a competitive product while at the same time being economically viable. BNC is widely used in different technological applications. Thus, there are constant efforts for feasible procurement of BNC by bringing down the production costs and yield augmentation and overall improving its performance by tailoring the physical, mechanical and biological properties. BNC has great potential as a reinforcing material and is especially applicable for recycled paper and for paper made of nonwoody cellulose fiber. By enhancing the strength and durability of paper, modified BNC shows great potential for the production of fireresistant and specialized papers. However, the biotechnological aspects of BNC need to be improved to minimize the cost of its production and, thus, make this process economically feasible.

**Keywords:** Bacterial nanocellulose, Green material, Low-cost substrates, Natural biopolymer, Nonwoody cellulose fiber, Specialty papers.

#### **INTRODUCTION**

BNC has caught the attention of researchers and industrialists from a wide range of fields because of its unique properties. BNC has nano-structures that are highly purified and highly crystalline. The high production of BNC at a high yield is comparable to the yield produced by photosynthesis in plant cellulose. Additionally, a lot less area is needed for fermentation than for plant development. Fermentation also uses industrial and agricultural waste as nutrients. This lowers the expense as well as the incorrect disposal of waste-related environmental contaminants. From a structural standpoint, BNC is distinguished by its distinct structure, which includes an uncharged 3D reticulated network. As a result, BNC has additional benefits, such as superior mechanical qualities and a large water-holding capacity. It also has high gas permeability and excellent suspension stability. Furthermore, BNC has low viscosities and is highly tolerant to acids, salts, and ethanol. Moreover, BNC is renewable, bio-compatible, and biodegradable. Furthermore, BNC with various morphologies and physicochemical properties can be easily produced by the addition of polymers and nanoparticles in the culture medium. As a result, BNC is an environmentally

friendly and highly competitive substitute for plant-based cellulose nano-fibers (Zhong, 2020; Sharma and Bhardwaj, 2019).

Up to now, both static and agitated fermentations have been used in industry to create BNC. BNC has found widespread commercial use in a variety of industries, including food processing, personal hygiene products, home chemicals, biomedical fields, textiles, pulp and paper, and composite materials. The applications of BNC will grow in number in the future. However, there are also a number of areas that need to be improved for further industrial production and application development of BNC. Static fermentation has a restricted capacity for output since it takes more time and work. A number of strategies may be used to increase production efficiency, such as isolating strains that produce large amounts of BNC, creating novel culture medium and fermentation reactors, and using automated machinery. Large amounts of BNC may be produced via agitated fermentation, although the yield of BNC is decreased by bacterial mutations that do not make cellulose. As a result, there is a constant need to increase the yield and production efficiency of BNC. The price of BNC is more than that of cellulose nanofibers obtained from plants, and as marketing needs rise, industrial wastes, such as coconut water, become more costly and insufficient. Thus, novel low-cost nutrient sources for BNC production may also be utilized, including fruit juices, liquid fermentation effluent, and beet molasses. There are still very few uses for BNC nowadays. Exploiting these new uses for BNC should receive more attention. These firms should be releasing well-developed items from their ongoing development. Plant-based cellulose nanofibers are produced more quickly in the industrial process. Plant-based cellulose nanofibers and BNC will have a competitive relationship in some sectors. As a result, BNC may continue to be competitive in the business sector by effectively utilizing its advantages (Zhong, 2020).

Mass production of BNC is currently not possible despite several studies exploring the viability of low-cost industrial-scale manufacturing procedures for BNC. Nonetheless, as BNC is attracting industrial attention and is seen as a potential commodity with multi-field applications, efforts are being made to convert this biotechnological product into a commercially viable and competitive component.

Numerous studies have also explored the potential applications of BNC, but a significant amount of studies are needed to look into all of the possibilities related to its biotechnological production, especially with regard to the culture medium's cost-effectiveness. This will enable further uses for BNC, particularly in the areas of ecological (*e.g.*, decreased usage of organic solvents and metals) and nanotechnology (*e.g.*, nanoparticles as a delivery system for food, cosmetics, and

Future Perspectives

pharmaceutical items). Thus, research on better fermentation methods for increased output ought to go on.

The use of mother vinegar, an agro-industrial waste product of conventional vinegar manufacture, is one potential remedy that would be appropriate for the papermaking sector (Lavrič Gregor et al., 2020). This agro-industrial waste is almost the same as BNC made in a static environment. It is not clear, unlike BNC made in a lab, but the stain from the fermented fruit is much lessened when it is bathed in sodium hydroxide and dried. However, as acetic acid is always a fermentation byproduct of acetic bacteria fermented in a static culture with BNC as a byproduct, the smell of the mother vinegar, or acetic acid, is not a problem. During the mother vinegar's lyophilization process, the acetic acid is removed and becomes undetectable. Furthermore, no complaints of an acetic odor in the finished product, that is, BNC, have been made when BNC was made under static fermentation conditions. In fact, few studies have demonstrated that mother vinegar is a more cost-effective and preferred raw material for the manufacture of BNC than commercially available plant-derived nanocellulose. The paper sheets that have been enhanced with BNC from mother vinegar exhibit properties similar to those that are being presented here. Although this residue might not be appropriate for use in biological applications, it could be an excellent alternative to the costly industrially manufactured nanocellulose, or BNC, used in the papermaking sector (Lavrič Gregor et al., 2020). The objectives of a circular economy are met by the recycling of residuals, which reduces waste and encourages its reuse in a new industry.

Increasing the cost-effectiveness of cultural media can likewise boost BNC production. Static fermentation limits production capacity since it takes more time and effort. Finding high-yielding BNC-producing strains, introducing better culture media and bioreactors, and utilizing automated equipment are some strategies for improving production efficiency. BNC can be produced by large-scale agitated fermentation. However, its productivity is limited by bacterial mutations that do not produce cellulose. BNC production capacity is, therefore, continuously in need of development. High-end nanocellulose production may surely be enhanced by biotechnological approaches, including low-cost substrates combined with high-yielding microbial species and innovative bioreactor designs with optimized process parameters.

Despite a lot of research being done on BNC manufacturing, the objective of producing BNC in an economically viable manner has not been satisfactorily attained. The problems in achieving effective manufacture and continued use of BNC are mentioned in Table **1**. These obstacles fall into four main categories:

#### **SUBJECT INDEX**

#### A

Absorption 2, 89, 113 of moisture and water 113 tensile energy 89 Acid 14, 43, 48, 57, 111, 112, 131, 132 acetic 43, 48, 57, 131 gluconic 57, 132 hydrolysis 14 lactic 57 lauric 111 sorbic 111, 112 Active packaging 109, 110, 111 development 109 material 110 systems 111 Additives 33, 34, 70, 71, 74, 84, 94 additional 84 chemical 74, 94 Adhering, filler 94 Agitated culture 4, 98 methods 4 techniques 98 Agitated fermentation techniques 53 Alzheimer's disease 132 Anthocyanins, isolated 114 Antibacterial effect 110 Antimicrobial 110, 111, 112 activity 111, 112 agents 110 effect 110 Antioxidant agents 109 Artificial skin 17

#### B

Bacteria 1, 2, 5, 6, 7, 16, 17, 32, 43, 44, 49, 56, 57, 93, 94, 108, 116 pathogenic 116 synthesizing cellulose 16 Bacterial 28, 41, 50 cell synthesis 28

cellulose production 41, 50 Bacterial nanocellulose 29, 35 manufacturing 35 production 29 **Biochemical reactions 44** Biocompatibility 6, 18, 23, 28, 39 -nontoxic 6 Biocompatible material 14 Biodegradability 1, 6, 23, 46, 106, 132 environmental 23 Biofilm reactor 55 Biological 1, 44, 129 pathways 44 properties 1, 129 Biomaterial 1, 14, 20, 99, 100, 105 versatile 14 **Biomedical material 18** Biopolymer synthesis 57 Biosynthesis, downstream 4 **Biosynthetic 4** pathway enzyme expression 4 processes 4 Bleaching pressure 73 BNC 4, 23, 28, 49, 52, 55, 59, 89, 93, 98, 110 antimicrobial film 110 fermentation production 59 fiber diffusion 93 manufacturing process 4, 55 membrane production process 52 mixing 49, 89 oxidation 23 porosity 28 treatment 98 BNC-based 55, 59, 104, 115, 132 biocomposites 55 food packaging production 59 intelligent packaging 115 medicines 132 repair fluid 104 BNC production 32, 34, 35, 45, 46, 47, 50, 52, 54, 56, 57, 59, 130, 131, 132 capacity 131

Pratima Bajpai All rights reserved-© 2024 Bentham Science Publishers

134

#### Subject Index

techniques 50 Business, biomedical 3

#### С

Cell 3, 44, 47 lvsis 44 metabolism 47 protein collagen 3 Cellophane fabrication 107 Cellulose 1, 2, 3, 5, 7, 8, 14, 15, 17, 21, 28, 30, 31, 32, 40, 45, 47, 49, 51, 52, 59, 70, 92, 105, 106, 107, 108, 130 biofilms 2 biosynthesis 1, 28, 31 fibers 2, 15, 17 fibrils 2, 17 fibrous 92 framework 105 hydrolysis activity 31 microcrystalline 1 microfiber 32 microfibres 14 microfibril 8 nanofibers 21, 32, 59, 130 nanofibrils 1, 2, 70 producing 15, 30 synthase activity 31 synthesis 2, 3, 7, 31, 45 Chemical(s) 17, 45, 82, 83, 71, 94, 105, 107, 114 nitrogen-based 114 oxygen demand (COD) 45 pulp bleaching 71 sensors 114 traditional paper-strengthening 94 Chemistry, green 106 Clustered regularly interspaced short palindromic repeats (CRISPR) 34 Compound annual growth rate (CAGR) 106 Contaminants, waste-related environmental 129

#### D

Damage, environmental 56 Degradation 11, 14, 99, 108 biological 14 chemical 108 microbial 108 Bacterial Nanocellulose for Papermaking and Packaging 135

Denser architecture 133 Deterioration 113, 114, 116 microbial 114 salmon 113 Development, inhibited microbial 111

#### Е

Effluents, liquid fermentation 130 Energy, non-agricultural 108 Environment, aerobic 2 Enzymes, antibacterial 110

#### $\mathbf{F}$

Fermentation 14, 17, 28, 45, 46, 47, 50, 52, 57, 58, 94, 95, 96, 129, 130, 131 acetic 95.96 broth 46 lipid 45, 46, 47 methods 131 oxidative 28 process 17, 50 reactors 52, 130 Fiber(s) 23, 70, 71, 72, 73, 74, 77, 78, 79, 83, 85, 86, 89, 104, 105, 107 break 74 brown 72 clusters 73 coarseness 73 consistency 73 growing 23 lignocellulosic 107 plant 86 Fibrils 4, 14, 32, 89, 94 released 14 Field emission scanning electron microscopy 22 Films 7, 15, 83, 87, 93, 107, 110, 114, 115, 116 biocompatible 110 molten 83 nanofibrillar 7 plastic 87 Food 2, 6, 15, 39, 58, 59, 108, 110, 111, 112, 113, 114, 115, 130 contamination 110 industry 39, 59 packaged 113 packaging 6, 39, 58, 110

#### 136 Bacterial Nanocellulose for Papermaking and Packaging

packed 113 spoilage 111, 113 Food business 3, 58 fermented 3 Food spoiling 114, 115 microbial 115 Foodborne illness 111 FT-IR spectrum 43

#### G

Gas sensor 115, 116 Generation 40, 43, 45, 46, 99, 132 influence BNC 40 negligible BNC 45 Genes 30, 31, 34, 35, 57 antibiotic-resistance 35 Genetic engineering process 35 Glucokinase phosphorylates 28, 30 glucose 30 Glucomannan adsorption 93 Glucose 21, 28, 29, 30, 43, 45, 46, 47, 57, 99, 132 oxygen ethanol 29 polymerization 132 Glycoside hydrolases 31 Growth 2, 5, 17, 46, 48, 112, 116, 132 bacterial 116, 132 enterocolitica 112

#### Η

Harper machine 82 Hastens wound healing 15 Headbox's effects 78 Heterologous gene expression 34 High 113, 131 antioxidant activity 113 -end nanocellulose production 131 Holes, irregular 34 Homologous recombination 34, 57 Hot 46, 47, 104 -humid aging 104 water extract (HWE) 46, 47 Humid conditions 22 Humidity sensor 116 Hydraulic forces 73 Hydrodynamic shear forces 72 Hydrolysate 44 Hydrophilic 1, 2, 5 18

compounds 2 nature 5 Hydrophilicity 22 Hydrophobicity 72 Hydroxyapatite 104 Hygroscopic nature 1 Hygroscopicity 14

#### I

Index, tensile energy absorption 89 Industrial 58, 106 BNC production 58 ecology 106 Industries 15, 39, 40, 70, 85, 104, 105, 130, 131 alcohol 105 biomedical 39 candied jujube-processing 40 medical 15 textile 40

#### L

Lignocellulosic 46, 106 biomass 106 biorefineries 46 Lipid fermentation effluent 45, 46 environment 45 Lipid fermentation wastewater 48 Load-bearing material 6 Lysozyme activity 110

#### Μ

Machine 70, 71, 75, 77, 78, 79, 80, 81, 82, 83 glazed 82 hybrid twin-wire 79 Manufacturing 4, 8, 56, 58, 71, 77, 86, 93, 95, 103, 105 bionanocellulose 58 costs 4 efficiency 56 mechanisms 93 methods 86 Mass 2, 40, 130 molar 2 production 40, 130 Mechanical properties 19, 40, 110 of bacterial cellulose 19

#### Pratima Bajpai

#### Subject Index

Media 41. 43 nutrition 41 synthetic 43 Metabolic processes 7 Metabolite, target 4 Methods 44, 93, 98 agitation 93 conventional 98 microbial 44 Microbes, harmful 114 Microbial 17, 40, 56, 108 cellulose 17, 108 contamination 56 mutation 40 Microbiological producers 4 Microfibrils, crystalline cellulose 31 Microorganism growth 45 Monocytogenes 112

#### Ν

Nano-fibers, plant-based cellulose 130 Nanocellulose 18, 19, 20, 85, 94, 131 composition 94 plant 18, 19, 20 plant-derived 131 vegetable 85 Nanocomposite 23, 105 properties 23 Nanocrystalline cellulose 108 Nanofiber 19, 28, 108 architecture 19 networks 28, 108 Nanoparticles 2, 18, 107, 111, 129, 130 cellulosic 107 metal oxide 111 mobile 18 Natural 109, 114, 129 biopolymer 129 dyes 109, 114 Non-replicating plasmid 35 Nonselective flotation 72 Nutrient sources 43, 56, 57

#### 0

Optical brightening agents (OBA) 103 Oxidation, lipid 112, 115 Oxygen 29, 44, 47, 49, 52, 87, 93, 94, 104, 107, 109, 113, 115

Bacterial Nanocellulose for Papermaking and Packaging 137

dissolved 47 permeability 104 scavenger 109, 113

#### P

Packaged 113, 115 fruits 113 mangoes 115 Packaging industry 106, 107 Paper-based packaging 107 Papermaking 8, 70, 75, 78, 85, 86, 87, 91, 131 industry 86 process 70, 75, 78, 91 sector 8, 85, 87, 131 Pellicle 23, 41, 44, 51, 52 gelatinous 41 growing 51 Pentose phosphate pathway 35 Phosphoglucomutase 28 Plant(s) 1. 2. 130 -associated bacteria 2 -based cellulose nanofibers 130 terrestrial 1 Plant cellulose (PC) 5, 14, 15, 17, 22, 28, 39, 59, 84, 98, 105, 108 growth 59 outperforms 5 Polymerization, glucose residue 8 Polymers 1, 6, 14, 17, 23, 30, 40, 74, 83, 106, 109, 110, 129 bioactive 109 biodegradable 1 glucose-based linear 6 organic 23 Printing 87, 96 flexo 87 ink 87, 96 Process 72, 74, 84, 130 industrial 130 mechanical 84 refining 72, 74 Product 2, 5, 44, 58, 59, 70, 88, 99, 100, 102, 130 biotechnological 130 commercial 59 water treatment 2 Production 17, 43, 56, 130 biotechnological 130 commercial 43, 56

138 Bacterial Nanocellulose for Papermaking and Packaging

industrial 130 oxygen 17 Properties 105, 111 bactericidal 111 magnetic 105 Proteins, cellulose complementing 31 Protonic-conduction humidity 116

#### R

Renewable resources 1, 106 Resistance, electrical 116

#### S

Scanning electron 22, 95 microscope 95 microscopy 22 Sensor 114, 115 hydrogen sulfide 115 Shear force 49 Sheet(s) 80, 81, 82, 83, 84, 87, 88, 89, 90, 91, 95, 96, 97, 98, 99, 100, 103 density 96 manufacturing process 88 coated 103 eucalyptus 100 Slurry 78, 51 fibers 78 reticulated cellulose 51 Smoothing press 80 Spoilage, microbial 115 Stock 71, 75, 76 preparation system 75, 76 virgin pulp 71 Sugar 4, 58 business 58 cane bagasse 4 Systems, foil drainage 79

#### Т

Techniques 4, 39, 40, 44, 45, 57, 72, 91, 92, 99 biotechnological 45 conventional 44 Tensile 88, 89, 90, 93, 94, 96, 97, 98, 99, 101, 103 index 88, 89, 90, 93, 94, 96, 97, 98, 99, 103 strength index 101 Thermal 18, 20, 39, 55, 94 aging 94 properties 18, 20, 55 stability 39 Thermogravimetric analysis 94, 99 Transmembrane 30 helices 30 hole 30 segments 30

#### W

Waste(s) 17, 40, 56, 57, 59, 85, 95, 106, 129, 131 agricultural 59, 129 agro-industrial 40, 95, 131 food industry 56 product, agro-industrial 131 treatment 85 Water 3, 5, 15, 58, 72, 77, 78, 79, 80, 81, 82, 87, 88, 93, 97, 100, 104, 105, 106 absorbing 5 absorption 100 condensed 81 jets 78 purification 105 -soluble binders 82 vapor penetration 93 vaporized 106 Wood-based nanocellulose additions 87

#### Z

Zinc oxide nanoparticles 111

#### Pratima Bajpai