# **PREDICTION IN MEDICINE:** THE IMPACT OF MACHINE LEARNING ON HEALTHCARE

Editors: Neeta Verma Anjali Singhal Vijai Singh Manoj Kumar

~~

**Bentham Books** 

# Prediction in Medicine: The Impact of Machine Learning on Healthcare

Edited by

# Neeta Verma

CSE Department, Inderprastha Engineering College Ghaziabad, AKTU University, U.P, India

# **Anjali Singhal**

CSE Department, Inderprastha Engineering College Ghaziabad, AKTU University, U.P, India

# Vijai Singh

CSE Department, Inderprastha Engineering College Ghaziabad, AKTU University, U.P, India

# &

# Manoj Kumar

University of Wollongong in Dubai Dubai, UAE

#### Prediction in Medicine: The Impact of Machine Learning on Healthcare

Editors: Neeta Verma, Anjali Singhal, Vijai Singh and Manoj Kumar

ISBN (Online): 978-981-5305-12-8

ISBN (Print): 978-981-5305-13-5

ISBN (Paperback): 978-981-5305-14-2

© 2024, Bentham Books imprint.

Published by Bentham Science Publishers Pte. Ltd. Singapore. All Rights Reserved.

First published in 2024.

#### BENTHAM SCIENCE PUBLISHERS LTD.

#### End User License Agreement (for non-institutional, personal use)

This is an agreement between you and Bentham Science Publishers Ltd. Please read this License Agreement carefully before using the book/echapter/ejournal (**"Work"**). Your use of the Work constitutes your agreement to the terms and conditions set forth in this License Agreement. If you do not agree to these terms and conditions then you should not use the Work.

Bentham Science Publishers agrees to grant you a non-exclusive, non-transferable limited license to use the Work subject to and in accordance with the following terms and conditions. This License Agreement is for non-library, personal use only. For a library / institutional / multi user license in respect of the Work, please contact: permission@benthamscience.net.

#### **Usage Rules:**

- 1. All rights reserved: The Work is the subject of copyright and Bentham Science Publishers either owns the Work (and the copyright in it) or is licensed to distribute the Work. You shall not copy, reproduce, modify, remove, delete, augment, add to, publish, transmit, sell, resell, create derivative works from, or in any way exploit the Work or make the Work available for others to do any of the same, in any form or by any means, in whole or in part, in each case without the prior written permission of Bentham Science Publishers, unless stated otherwise in this License Agreement.
- 2. You may download a copy of the Work on one occasion to one personal computer (including tablet, laptop, desktop, or other such devices). You may make one back-up copy of the Work to avoid losing it.
- 3. The unauthorised use or distribution of copyrighted or other proprietary content is illegal and could subject you to liability for substantial money damages. You will be liable for any damage resulting from your misuse of the Work or any violation of this License Agreement, including any infringement by you of copyrights or proprietary rights.

#### **Disclaimer:**

Bentham Science Publishers does not guarantee that the information in the Work is error-free, or warrant that it will meet your requirements or that access to the Work will be uninterrupted or error-free. The Work is provided "as is" without warranty of any kind, either express or implied or statutory, including, without limitation, implied warranties of merchantability and fitness for a particular purpose. The entire risk as to the results and performance of the Work is assumed by you. No responsibility is assumed by Bentham Science Publishers, its staff, editors and/or authors for any injury and/or damage to persons or property as a matter of products liability, negligence or otherwise, or from any use or operation of any methods, products instruction, advertisements or ideas contained in the Work.

#### Limitation of Liability:

In no event will Bentham Science Publishers, its staff, editors and/or authors, be liable for any damages, including, without limitation, special, incidental and/or consequential damages and/or damages for lost data and/or profits arising out of (whether directly or indirectly) the use or inability to use the Work. The entire liability of Bentham Science Publishers shall be limited to the amount actually paid by you for the Work.

#### General:

2. Your rights under this License Agreement will automatically terminate without notice and without the

<sup>1.</sup> Any dispute or claim arising out of or in connection with this License Agreement or the Work (including non-contractual disputes or claims) will be governed by and construed in accordance with the laws of Singapore. Each party agrees that the courts of the state of Singapore shall have exclusive jurisdiction to settle any dispute or claim arising out of or in connection with this License Agreement or the Work (including non-contractual disputes or claims).

need for a court order if at any point you breach any terms of this License Agreement. In no event will any delay or failure by Bentham Science Publishers in enforcing your compliance with this License Agreement constitute a waiver of any of its rights.

3. You acknowledge that you have read this License Agreement, and agree to be bound by its terms and conditions. To the extent that any other terms and conditions presented on any website of Bentham Science Publishers conflict with, or are inconsistent with, the terms and conditions set out in this License Agreement, you acknowledge that the terms and conditions set out in this License Agreement shall prevail.

Bentham Science Publishers Pte. Ltd. 80 Robinson Road #02-00 Singapore 068898 Singapore Email: subscriptions@benthamscience.net



#### CONTENTS

FOREWORD	
PREFACE	
LIST OF CONTRIBUTORS	
CHAPTER 1 PREDICTIVE ANALYSIS: FORECASTING PATIENT'S OUTCOMES AND	
MEDICAL TRENDS	
Alka Singhal and Dhanalekshmi Gopinathan	
INTRODUCTION	
Impact of Technology on Healthcare	
Improved Patient Care	
Enhanced Diagnostics and Treatment	
Medication Management	
Preventive Healthcare	
Big Data and Analytics	
Improved Communication	••••
Enhanced Research and Development	
Patient Empowerment	
Efficiency and Cost Reduction	
Predictive Analysis and Healthcare	
Disease Prevention and Early Intervention	
Optimizing Treatment Plans	
Reducing Hospital Readmissions	
Resource Allocation and Operational Efficiency	
Chronic Disease Management	
Fraud Detection and Revenue Management	
Personalized Medicine	•••••
Population Health Management	
Enhancing Patient Engagement	
Preparing for Public Health Challenges	
PRINCIPLES OF HEALTH PREDICTIVE ANALYSIS	
Uncertainty and Error Measurement	
Focus of Health Forecasting	
Data Aggregation and Accuracy	••••
Horizons of Health Forecasting	
PATTERNS IN HEALTH PREDICTIVE ANALYSIS	
Temporal Patterns	
Applications	
Example	
Spatial Patterns	
Applications	
Example	· • • • • • •
Epidemiological Patterns	
Applications	
Example	
Genetic Patterns	
Applications	
Example	
Social and Behavioral Patterns	
Applications	

Example	
Clinical Patterns	
Applications	
Example	
Environmental Patterns	
Applications	
Example	
Pharmacological Patterns	
Applications	
Example	
Technological Patterns	
Applications	
Example	
Economic Patterns	
Applications	
Example	
STEPS IN PREDICTIVE ANALYSIS MODELING	
Planning	
Problem Definition	
Data Collection	
Data Preparation	
Data Cleaning	
Feature Selection	
Model Building	
Algorithm Selection	
Training the Model	
Model Evaluation	
Validation Dataset	
Metrics	
Model Selection and Fine-Tuning	
Hyperparameter Tuning	
Comparing Models	
Implementation	
Deployment	
Monitoring and Maintenance	
Continuous Monitoring	
Model Maintenance	
Predictive Analytics Modeling	
STEPS IN PREDICTIVE ANALYSIS MODELING IN HEALTHCARE	
Step 1	
Step 2	
Step 3	
Step 4	
Step 5	15
Step 6	15
Step 7	
Predictive Analysis in Healthcare Using Machine Learning	15
Predictions on Cardiovascular Diseases	
Diabetes Predictions	
Hepatitis Disease Prediction	
Cancer Predictions Using Machine Learning	

Predictive Analysis in Healthcare Using Artificial Intelligence (AI)	
Disease Diagnosis and Risk Prediction	
Patient Outcomes and Treatment Optimization	
Chronic Disease Management	
Fraud Detection and Revenue Cycle Management	
Resource Allocation and Operational Efficiency	
Drug Discovery and Development	
Natural Language Processing (NLP) for Unstructured Data	
CHALLENGES IN PREDICTIVE ANALYSIS IN HEALTHCARE	
CONCLUSION	
REFERENCES	
CHAPTER 2 PREDICTION AND ANALYSIS OF DIGITAL HEALTH RECORDS,	
GEONOMICS, AND RADIOLOGY USING MACHINE LEARNING	
Sundeep Raj, Arun Prakash Agarwal, Sandesh Tripathi and Nidhi Gupta	
INTRODUCTION	
OVERVIEW OF ARTIFICIAL INTELLIGENCE	
Different Learning Methodologies	
Healthcare Applications of Artificial Intelligence	
Digital Health Records	
Radiology	
Genetic Engineering and Genomics	
CHALLENGES AND RISKS	
CONCLUSION	
REFERENCES	
A SURVEY	
Uma Sharma, Deeksha Sharma, Pooja Pathak, Sanjay Kumar Singh and Pushpanjali Singh	
A SURVEY Uma Sharma, Deeksha Sharma, Pooja Pathak, Sanjay Kumar Singh and Pushpanjali Singh INTRODUCTION	
A SURVEY Uma Sharma, Deeksha Sharma, Pooja Pathak, Sanjay Kumar Singh and Pushpanjali Singh INTRODUCTION MEDICAL IMAGE ANALYSIS	
A SURVEY Uma Sharma, Deeksha Sharma, Pooja Pathak, Sanjay Kumar Singh and Pushpanjali Singh INTRODUCTION MEDICAL IMAGE ANALYSIS Medical Imaging	
A SURVEY Uma Sharma, Deeksha Sharma, Pooja Pathak, Sanjay Kumar Singh and Pushpanjali Singh INTRODUCTION MEDICAL IMAGE ANALYSIS Medical Imaging X-Ray Imaging	
A SURVEY Uma Sharma, Deeksha Sharma, Pooja Pathak, Sanjay Kumar Singh and Pushpanjali Singh INTRODUCTION MEDICAL IMAGE ANALYSIS Medical Imaging X-Ray Imaging Ultrasound Imaging	
A SURVEY Uma Sharma, Deeksha Sharma, Pooja Pathak, Sanjay Kumar Singh and Pushpanjali Singh INTRODUCTION MEDICAL IMAGE ANALYSIS Medical Imaging X-Ray Imaging Ultrasound Imaging Magnetic Resonance Imaging	
A SURVEY Uma Sharma, Deeksha Sharma, Pooja Pathak, Sanjay Kumar Singh and Pushpanjali Singh INTRODUCTION MEDICAL IMAGE ANALYSIS Medical Imaging X-Ray Imaging Ultrasound Imaging Magnetic Resonance Imaging Computerized Tomography	
A SURVEY Uma Sharma, Deeksha Sharma, Pooja Pathak, Sanjay Kumar Singh and Pushpanjali Singh INTRODUCTION MEDICAL IMAGE ANALYSIS Medical Imaging X-Ray Imaging Ultrasound Imaging Magnetic Resonance Imaging Computerized Tomography Mammography	
A SURVEY Uma Sharma, Deeksha Sharma, Pooja Pathak, Sanjay Kumar Singh and Pushpanjali Singh INTRODUCTION MEDICAL IMAGE ANALYSIS Medical Imaging X-Ray Imaging Ultrasound Imaging Magnetic Resonance Imaging Computerized Tomography Mammography MACHINE LEARNING	
A SURVEY Uma Sharma, Deeksha Sharma, Pooja Pathak, Sanjay Kumar Singh and Pushpanjali Singh INTRODUCTION MEDICAL IMAGE ANALYSIS Medical Imaging X-Ray Imaging Ultrasound Imaging Magnetic Resonance Imaging Computerized Tomography Mammography Machine Learning Techniques	
A SURVEY Uma Sharma, Deeksha Sharma, Pooja Pathak, Sanjay Kumar Singh and Pushpanjali Singh INTRODUCTION MEDICAL IMAGE ANALYSIS Medical Imaging X-Ray Imaging Ultrasound Imaging Magnetic Resonance Imaging Computerized Tomography Mammography MACHINE LEARNING Machine Learning Techniques Supervised Learning	
A SURVEY Uma Sharma, Deeksha Sharma, Pooja Pathak, Sanjay Kumar Singh and Pushpanjali Singh INTRODUCTION MEDICAL IMAGE ANALYSIS Medical Imaging X-Ray Imaging Ultrasound Imaging Magnetic Resonance Imaging Computerized Tomography Mammography MACHINE LEARNING Machine Learning Techniques Supervised Learning Unsupervised Learning	
A SURVEY Uma Sharma, Deeksha Sharma, Pooja Pathak, Sanjay Kumar Singh and Pushpanjali Singh INTRODUCTION MEDICAL IMAGE ANALYSIS Medical Imaging X-Ray Imaging Ultrasound Imaging Magnetic Resonance Imaging Computerized Tomography Mammography MACHINE LEARNING Machine Learning Techniques Supervised Learning Unsupervised Learning DEEP LEARNING	
A SURVEY Uma Sharma, Deeksha Sharma, Pooja Pathak, Sanjay Kumar Singh and Pushpanjali Singh INTRODUCTION MEDICAL IMAGE ANALYSIS Medical Imaging X-Ray Imaging Ultrasound Imaging Magnetic Resonance Imaging Computerized Tomography Mammography MACHINE LEARNING Machine Learning Techniques Supervised Learning Unsupervised Learning CNN (Convolution Neural Network)	
A SURVEY Uma Sharma, Deeksha Sharma, Pooja Pathak, Sanjay Kumar Singh and Pushpanjali Singh INTRODUCTION MEDICAL IMAGE ANALYSIS Medical Imaging X-Ray Imaging Ultrasound Imaging Magnetic Resonance Imaging Computerized Tomography Mammography Mammography MACHINE LEARNING Machine Learning Techniques Supervised Learning Unsupervised Learning CONN (Convolution Neural Network) Basic Building Blocks of CNN	
A SURVEY Uma Sharma, Deeksha Sharma, Pooja Pathak, Sanjay Kumar Singh and Pushpanjali Singh INTRODUCTION MEDICAL IMAGE ANALYSIS Medical Imaging X-Ray Imaging Ultrasound Imaging Magnetic Resonance Imaging Computerized Tomography Mammography MACHINE LEARNING Machine Learning Techniques Supervised Learning Unsupervised Learning DEEP LEARNING CNN (Convolution Neural Network) Basic Building Blocks of CNN Convolutional Layer	
A SURVEY Uma Sharma, Deeksha Sharma, Pooja Pathak, Sanjay Kumar Singh and Pushpanjali Singh INTRODUCTION MEDICAL IMAGE ANALYSIS Medical Imaging X-Ray Imaging Ultrasound Imaging Magnetic Resonance Imaging Computerized Tomography Mammography MACHINE LEARNING Machine Learning Techniques Supervised Learning Unsupervised Learning DEEP LEARNING CNN (Convolution Neural Network) Basic Building Blocks of CNN Convolutional Layer Rectified Linear Unit (RELU) or Activation Layer	
A SURVEY Uma Sharma, Deeksha Sharma, Pooja Pathak, Sanjay Kumar Singh and Pushpanjali Singh INTRODUCTION MEDICAL IMAGE ANALYSIS Medical Imaging X-Ray Imaging Ultrasound Imaging Magnetic Resonance Imaging Computerized Tomography Mammography MACHINE LEARNING Machine Learning Techniques Supervised Learning Unsupervised Learning DEEP LEARNING CNN (Convolution Neural Network) Basic Building Blocks of CNN Convolutional Layer Rectified Linear Unit (RELU) or Activation Layer Pooling Layer	
A SURVEY Uma Sharma, Deeksha Sharma, Pooja Pathak, Sanjay Kumar Singh and Pushpanjali Singh INTRODUCTION MEDICAL IMAGE ANALYSIS Medical Imaging X-Ray Imaging Ultrasound Imaging Magnetic Resonance Imaging Computerized Tomography Mammography MACHINE LEARNING Machine Learning Techniques Supervised Learning Unsupervised Learning Unsupervised Learning CNN (Convolution Neural Network) Basic Building Blocks of CNN Convolutional Layer Rectified Linear Unit (RELU) or Activation Layer Pooling Layer Fully Connected Layer	
A SURVEY Uma Sharma, Deeksha Sharma, Pooja Pathak, Sanjay Kumar Singh and Pushpanjali Singh INTRODUCTION MEDICAL IMAGE ANALYSIS Medical Imaging X-Ray Imaging Ultrasound Imaging Magnetic Resonance Imaging Computerized Tomography Mammography MACHINE LEARNING Machine Learning Techniques Supervised Learning Unsupervised Learning Unsupervised Learning CNN (Convolution Neural Network) Basic Building Blocks of CNN Convolutional Layer Rectified Linear Unit (RELU) or Activation Layer Pooling Layer Fully Connected Layer RNN (Recurrent Neural Network)	
A SURVEY Uma Sharma, Deeksha Sharma, Pooja Pathak, Sanjay Kumar Singh and Pushpanjali Singh INTRODUCTION MEDICAL IMAGE ANALYSIS Medical Imaging X-Ray Imaging Ultrasound Imaging Magnetic Resonance Imaging Computerized Tomography Mammography MACHINE LEARNING Machine Learning Techniques Supervised Learning Unsupervised Learning Unsupervised Learning CNN (Convolution Neural Network) Basic Building Blocks of CNN Convolutional Layer Rectified Linear Unit (RELU) or Activation Layer Pooling Layer Fully Connected Layer	

Image Preprocessing	54
Segmentation	
Feature Extraction	
Pattern Recognition or Classification	
OPEN-SOURCE TOOLS	
CONCLUSION	
REFERENCES	
	00
CHAPTER 4 APPLICATIONS OF MACHINE LEARNING PRACTICES IN HUMAN	
HEALTHCARE MANAGEMENT SYSTEMS	60
Ajay Satija, Priti Pahuja, Dipti Singh and Athar Hussain	
INTRODUCTION	
RESEARCH OBJECTIVES	
NEED FOR MACHINE LEARNING IN THE HEALTHCARE INDUSTRY	
CHALLENGES OF MACHINE LEARNING IN THE MEDICAL INDUSTRY	
Data Availability and Quality	
Data Security and Privacy	
Interpretability and Transparency	
Limited Sample Sizes	
Regulatory Compliance	
Integration into Healthcare Systems	
Bias and Fairness	
Clinical Adoption and Validation	
APPLICATIONS OF MACHINE LEARNING IN HEALTHCARE	
Machine Learning in Medical Diagnosis	
Machine Learning in Clinical Trail	
Patient Enrolment and Eligibility Requirements	
Trial Protocol Design and Optimization	
Endpoint Prediction and Biomarker Identification	
Data Monitoring and Quality Assurance	
Drug Development and Discovery	67
Predicting and Tracking Adverse Events	
Real-world Evidence (RWE) Generation	
Machine Learning in Drug Development	68
Target Identification	68
Predicting Drug-Drug Interactions	68
Machine Learning Models Help with Drug Formulation Optimization	68
Clinical Trial Optimization	68
Drug Efficacy Prediction	68
Drug Repurposing	69
Toxicity Prediction	69
Genomic Medicine	69
Patient Stratification	69
Utilization of Real-World Information	69
Data Integration	69
Market Access and Commercialization	69
Robotic-based Surgery	
Machine Learning in Organ Image Processing	71
RISK MANAGEMENT IN HEALTHCARE THROUGH MACHINE LEARNING	
Finding and Preventing Fraud	71
Medical Decision Assistance Frameworks	72

Risk Management for Security and Privacy Monitoring Adverse Drug Events FUTURE SCOPE OF MACHINE LEARNING IN THE H Personalized Medicine Better Diagnostics Drug Discovery and Development Robotics and Surgery Montal Health	IEALTHCARE INDUSTRY
FUTURE SCOPE OF MACHINE LEARNING IN THE H Personalized Medicine Better Diagnostics Drug Discovery and Development Robotics and Surgery	IEALTHCARE INDUSTRY
Personalized Medicine Better Diagnostics Drug Discovery and Development Robotics and Surgery	······
Drug Discovery and Development Robotics and Surgery	
Robotics and Surgery	······
	······
Montal Health	······
	······
Public Health	
Administrative Efficient	······
Research and Development	
Worldwide Health	
CONCLUSIONS	
REFERENCES	
IAPTER 5 MULTIMODAL DEEP LEARNING IN MEDIC MPREHENSIVE EXPLORATION OF CARDIOVASCULA Sonia Raj and Neelima Bayappu INTRODUCTION DATA PREPARATION AND PREPROCESSING	AR RISK PREDICTION
Image Dataset Characteristics	
Clinical Data Characteristics Demographics	
Medical History Medication and Treatment Records	
Laboratory Tests	
Vital Signs Imaging Data	
8 8	
Clinical Assessments Symptoms and Subjective Data	
Electronic Health Records (EHRs) Environmental Factors	
Socioeconomic Variables	
Genetic and Genomic Data	
METHODOLOGY	
Multimodal Data Fusion	
Multimodal Deep Learning Algorithms MULTIMODAL DEEP LEARNING FOR CARDIOVASO	CHI AD DICEACEC
CHALLENGES	
CONCLUSION	
REFERENCES	

Security and Privacy	
Continuous Improvement	
Validation and Compliance	
PROCESS OF HYPERTENSION DETECTION MODEL	
Data Collection	
Wearable Devices	
Clinical Trials	
Public Health Databases	
Data Variables	
Various Data Collection Methods	
Data Quality Control	
Record Keeping	
Participant Recruitment	
Data Annotation	
Data Validation	
Example of Datasets	
Framingham Heart Study	
PTB Diagnostic ECG Database	
PhysioNet	
Data Preprocessing	
Data Gathering	
Data Cleaning	
Data Transformation with Feature Scaling	
Feature Engineering	103
Temporal Aggregation	
Balancing the Dataset	
Normalization	
Feature Selection on Data Sets	
Correlation Analysis	
Information Gain	
SelectKBest	
Data Splitting	
Random Sampling	
Stratified Random Sampling	105
Nonrandom Sampling	
Machine Learning Models for Hyper Tension Detection	
Logistic Regression	
Support Vector Machines (SVM)	105
Random Forest	
Gradient Boosting Algorithms (e.g., XGBoost, LightGBM)	
Artificial Neural Networks (ANN)	
K-Nearest Neighbors (KNN)	
Decision Trees	
Naive Bayes	
Ensemble Methods	
Gaussian Processes	
Long Short-Term Memory (LSTM) Networks	
Testing and Interoperability	
Preprocess Test Data	
Load Trained Model	
Predict on Test Data	

	Interpret Results	
	Adjust and Refine	
	Deploy the Model (Optional)	
	Continuous Monitoring and Updating	
	Ethical Considerations	
	Applications of Hypertension Detection System	
	Early Diagnosis and Prevention	
	Personalized Health Monitoring	
	Clinical Decision Support	
	Population Health Management	
	Employee Wellness Programs	
	Integration with Electronic Health Records (EHR)	
	Pharmacovigilance and Medication Adherence	
	Health Coaching Platforms	
	Clinical Trials and Research	
	Public Health Campaigns	
	Existing Models	
	Hypertension Detection Using Wearable Devices	
	Mobile Health (mHealth) Apps	
	Integration of Genetic Information	
	Telehealth Platforms	
	Explainable AI (XAI)	
	Importance of XAI in Healthcare	
	Transparency and Trust	
	Safety and Reliability	
	Regulatory Compliance	
	Techniques for Explainable AI in Healthcare	
	Model-Specific Methods	
	Post-Hoc Explanation Methods	
	Visualization Techniques	
CON	CLUSION	
	RE SCOPE IN HYPERTENSION DETECTION MODEL	
	Personalized Medicine	
	Multi-Modal Data Fusion	
	Explainable AI (XAI) in Healthcare	
	Real-Time Monitoring and Alerts	
	Longitudinal Health Monitoring	
	Integration with Telehealth and Remote Patient Monitoring	
	AI-Enabled Decision Support Systems	
	Preventive Healthcare Applications	
	Continuous Model Improvement	
	Global Health Initiatives	
	Ethical Considerations and Bias Mitigation	
	Integration with Precision Medicine	
	Blockchain for Data Security	
	RENCES	

FOR

Pro	teek Jain, Abhishek Saxena, Rohit Bathla, Rachna Behl and Urvashi Rahul	
Sax	ena	
IN	RODUCTION	118
M	CHINE LEARNING	. 119
	Various Types of Machine Learning Algorithms	120
	Supervised Algorithm	120
	Unsupervised Algorithm	. 120
	Semi-Supervised Algorithm	. 121
	Reinforcement	
	Application of Machine Learning in Healthcare	123
RC	LE OF MACHINE LEARNING IN HEALTHCARE	
	Automating and Streamlining Processes	124
	Tailoring Treatment Approaches	124
	Cost Reduction	
	Tracing Payments Fraud	124
	Enhancing Patient Satisfaction	
	Early Disease Detection	
	Improving Population Health	
	Robot-Assisted Surgery	
	Enhancing Safety	
	Supporting Clinical Research and Trials	
	Drug Development	
	Explainable AI (XAI) in the Healthcare Sector	
	Quantum Computing's Impact on Healthcare	
	Blockchain Integration in Healthcare Data Management	
	Telemedicine and the Synergy with AI	
ST	EPS OF MACHINE LEARNING	
	Processing Steps	
	Step 1: Defining the Problem Statement	
	Step 2: Data Gathering	
	Step 3: Data Preparation	
	Step 4: Data Analysis	
	Dimensionality Reduction	
	Standardization	
	Normalization	
	Step 5: Building A Model	
	Step 6: Model Evaluation Optimization	
	Step 7: Predictions	
FU	ΓURE SCOPE	
	NCLUSION	
	FERENCES	
	ER 8 GROWING IMPORTANCE OF MACHINE LEARNING IN HEALTHCARE TO	
	IINE POTENTIAL RISK	. 136
	hismita Mishra	
	RODUCTION	
	CESSITY OF MACHINE LEARNING IN HEALTHCARE	
	LARS OF MACHINE LEARNING IN THE HEALTHCARE SECTOR	
	ERATURE REVIEW	
	PLICATIONS OF MACHINE LEARNING IN HEALTHCARE	
AN	ALYSIS OF THE IMPACT OF MACHINE LEARNING ON HEALTH CARE	. 149

CONCLUSION AND FUTURE SCOPE	
REFERENCES	1
CHAPTER 9 CHALLENGES AND OPPORTUNITIES FOR THE HEALTHCARE	1
Prateek Jain, Rachna Behl, Abhishek Saxena and Rohit Bathla	
INTRODUCTION	1
Artificial Intelligence	
Types of Artificial Intelligence	
Based on Capabilities	1
Based on Functionalities	1
MACHINE LEARNING	1
Need for Machine Learning	1
Advantages of Machine Learning in Healthcare	
Machine Learning and its Models	1
Supervised Classification Machine Learning Algorithms	1
Advantages and Disadvantages of Supervised Learning	1
Linear Regression	1
Decision Tree	
K Nearest Neighbors	1
Unsupervised Machine Learning	
Reinforcement Learning	
Scope of Machine Learning in Healthcare	
OVERVIEW OF MACHINE LEARNING IN HEALTHCARE	
Predictive Analytics	
Diagnosis and Treatment	
Personalised Medicine	
Clinical Decision Support	
Population Health Management	
APPLICATION OF MACHINE LEARNING IN HEALTHCARE SEGMENTS	
Drug Discovery	
Clinical Trials	
Cancer Risk or Susceptibility Prediction	
Cancer Classification	
Radio Imaging	
CHALLENGES IN HEALTHCARE BY MACHINE LEARNING	
Data Challenges	
Patient Safety	
Biases in Dataset	
Privacy Concerns / Ethical Consideration	
<b>OPPORTUNITIES IN HEALTHCARE BY USING MACHINE LEARNING</b>	
Automating and Streamlining Processes	
Tailoring Treatment Approaches	
Cost Reduction	
Fraud Detection	
Enhancing Patient Satisfaction	
Early Disease Detection	
Improving Population Health	
Robot-Assisted Surgery	
Enhancing Safety	
Supporting Clinical Research and Trials	
Drug Development	

Explainable AI (XAI) in the Healthcare Sector	185
Quantum Computing's Impact on Healthcare	
Blockchain Integration in Healthcare Data Management	
Telemedicine and Synergy with AI	
RESEARCH IMPLICATIONS	
Need for more Research on Healthcare Challenges	
Importance of Technology in Healthcare	
Need for more Research on Healthcare Policies	
Importance of Healthcare Workforce Development	
FUTURE SCOPE	
CONCLUSION	
REFERENCES	188
CHAPTER 10 FUNDAMENTALS OF MACHINE LEARNING IN HEALTHCARE	191
Farooq Shaik, Rajesh Yelchuri and Jatindra Kumar Dash	
INTRODUCTION	191
MACHINE LEARNING IN HEALTHCARE	
Types of Machine Learning	
Supervised Learning	
Unsupervised Learning	
Reinforcement Learning	
KEY CONCEPTS OF MACHINE LEARNING	
Data	
Clinical Treasures	194
Beyond the Clinic Walls	
Uncommon, but Powerful	
Data Features	
Models	
Algorithms	
Implementing Machine Learning in Healthcare	
Identify the Problem	
Collect Data	
Preprocess Data	
Develop Models	
Evaluate Models	
Deploy Models	
Monitor and Maintain	
SUPERVISED LEARNING ALGORITHMS	
Supervised Learning Algorithms in Health Care	
Linear Regression	
Logistic Regression	
Decision Trees	
Random Forests	
Support Vector Machines (SVM)	
Neural Networks	
Naive Bayes	
Applications of Supervised Learning Algorithms in Health Care	
Disease Diagnosis and Prognosis	
Medical Image Analysis	
Drug Discovery and Development	
Personalized Medicine	

	200
Fraud Detection and Healthcare Billing	
UNSUPERVISED LEARNING ALGORITHMS	
Unsupervised Learning Algorithm in Health Care	
Clustering and Patient Segmentation	
Anomaly Detection and Fraud Prevention	
Dimensionality Reduction and Feature Extraction	
Recommendation Systems	
Data Imputation and Missing Data Handling	
Anomaly Detection in Medical Images	
EVALUATION AND VALIDATION OF MACHINE LEARNING MODELS	
Model Evaluation	
Model Validation	
FUTURE AVENUES IN HEALTHCARE	
Personalized Medicine	
Early Disease Detection	
Predictive Analytics and Risk Assessment	
CONCLUSION	
REFERENCES	
CHAPTER 11 HEALTHCARE MACHINE LEARNING INSIGHTS	219
Ajay Kumar, Kanika Singhal and Kirti Kushwah	
INTRODUCTION	
LITERATURE REVIEW	
USE OF MACHINE LEARNING IN THE MEDICAL FIELD	223
<b>OPPORTUNITIES IN HEALTH CARE USING MACHINE LEARNING</b>	22/
MACHINE LEARNING FUNDAMENTALS FOR CLINICAL MODELS	
	224
MACHINE LEARNING FUNDAMENTALS FOR CLINICAL MODELS	
MACHINE LEARNING FUNDAMENTALS FOR CLINICAL MODELS PILLARS OF MACHINE LEARNING FOR HEALTHCARE	
MACHINE LEARNING FUNDAMENTALS FOR CLINICAL MODELS PILLARS OF MACHINE LEARNING FOR HEALTHCARE HEALTHCARE APPLICATIONS WITH MACHINE LEARNING	
MACHINE LEARNING FUNDAMENTALS FOR CLINICAL MODELS PILLARS OF MACHINE LEARNING FOR HEALTHCARE HEALTHCARE APPLICATIONS WITH MACHINE LEARNING FUTURE SCOPE	
MACHINE LEARNING FUNDAMENTALS FOR CLINICAL MODELS PILLARS OF MACHINE LEARNING FOR HEALTHCARE HEALTHCARE APPLICATIONS WITH MACHINE LEARNING FUTURE SCOPE CONCLUSION REFERENCES	
MACHINE LEARNING FUNDAMENTALS FOR CLINICAL MODELS PILLARS OF MACHINE LEARNING FOR HEALTHCARE HEALTHCARE APPLICATIONS WITH MACHINE LEARNING FUTURE SCOPE CONCLUSION REFERENCES CHAPTER 12 REVOLUTIONIZING HEALTHCARE: THE POWER OF MACHINE	222 227 228 229 229 229 229 230
MACHINE LEARNING FUNDAMENTALS FOR CLINICAL MODELS PILLARS OF MACHINE LEARNING FOR HEALTHCARE HEALTHCARE APPLICATIONS WITH MACHINE LEARNING FUTURE SCOPE CONCLUSION REFERENCES CHAPTER 12 REVOLUTIONIZING HEALTHCARE: THE POWER OF MACHINE EARNING	222 227 228 229 229 229 229 230
MACHINE LEARNING FUNDAMENTALS FOR CLINICAL MODELS PILLARS OF MACHINE LEARNING FOR HEALTHCARE HEALTHCARE APPLICATIONS WITH MACHINE LEARNING FUTURE SCOPE CONCLUSION REFERENCES CHAPTER 12 REVOLUTIONIZING HEALTHCARE: THE POWER OF MACHINE EARNING Monika Sharma, Dimple Tiwari, Neeta Verma and Anjali Singhal	
MACHINE LEARNING FUNDAMENTALS FOR CLINICAL MODELS PILLARS OF MACHINE LEARNING FOR HEALTHCARE HEALTHCARE APPLICATIONS WITH MACHINE LEARNING FUTURE SCOPE CONCLUSION REFERENCES CHAPTER 12 REVOLUTIONIZING HEALTHCARE: THE POWER OF MACHINE EARNING Monika Sharma, Dimple Tiwari, Neeta Verma and Anjali Singhal INTRODUCTION	
MACHINE LEARNING FUNDAMENTALS FOR CLINICAL MODELS PILLARS OF MACHINE LEARNING FOR HEALTHCARE HEALTHCARE APPLICATIONS WITH MACHINE LEARNING FUTURE SCOPE CONCLUSION REFERENCES CHAPTER 12 REVOLUTIONIZING HEALTHCARE: THE POWER OF MACHINE EARNING Monika Sharma, Dimple Tiwari, Neeta Verma and Anjali Singhal INTRODUCTION APPLICATIONS OF HEALTHCARE USING MACHINE LEARNING	
MACHINE LEARNING FUNDAMENTALS FOR CLINICAL MODELS PILLARS OF MACHINE LEARNING FOR HEALTHCARE HEALTHCARE APPLICATIONS WITH MACHINE LEARNING FUTURE SCOPE CONCLUSION REFERENCES CHAPTER 12 REVOLUTIONIZING HEALTHCARE: THE POWER OF MACHINE EARNING Monika Sharma, Dimple Tiwari, Neeta Verma and Anjali Singhal INTRODUCTION APPLICATIONS OF HEALTHCARE USING MACHINE LEARNING Medical Imaging	
MACHINE LEARNING FUNDAMENTALS FOR CLINICAL MODELS PILLARS OF MACHINE LEARNING FOR HEALTHCARE HEALTHCARE APPLICATIONS WITH MACHINE LEARNING FUTURE SCOPE CONCLUSION REFERENCES CHAPTER 12 REVOLUTIONIZING HEALTHCARE: THE POWER OF MACHINE EARNING Monika Sharma, Dimple Tiwari, Neeta Verma and Anjali Singhal INTRODUCTION APPLICATIONS OF HEALTHCARE USING MACHINE LEARNING Medical Imaging Predictive Analytics and Risk Stratification	
MACHINE LEARNING FUNDAMENTALS FOR CLINICAL MODELS PILLARS OF MACHINE LEARNING FOR HEALTHCARE HEALTHCARE APPLICATIONS WITH MACHINE LEARNING FUTURE SCOPE CONCLUSION REFERENCES CHAPTER 12 REVOLUTIONIZING HEALTHCARE: THE POWER OF MACHINE EARNING Monika Sharma, Dimple Tiwari, Neeta Verma and Anjali Singhal INTRODUCTION APPLICATIONS OF HEALTHCARE USING MACHINE LEARNING Medical Imaging Predictive Analytics and Risk Stratification Drug Discovery and Development	
MACHINE LEARNING FUNDAMENTALS FOR CLINICAL MODELS PILLARS OF MACHINE LEARNING FOR HEALTHCARE HEALTHCARE APPLICATIONS WITH MACHINE LEARNING FUTURE SCOPE CONCLUSION REFERENCES CONCLUSION REFERENCES CHAPTER 12 REVOLUTIONIZING HEALTHCARE: THE POWER OF MACHINE EARNING Monika Sharma, Dimple Tiwari, Neeta Verma and Anjali Singhal INTRODUCTION APPLICATIONS OF HEALTHCARE USING MACHINE LEARNING Medical Imaging Predictive Analytics and Risk Stratification Drug Discovery and Development Personalized Medicine and Treatment	224 227 228 229 229 229 230 230 232 232 234 234 234 234 234 234 234 234
MACHINE LEARNING FUNDAMENTALS FOR CLINICAL MODELS PILLARS OF MACHINE LEARNING FOR HEALTHCARE HEALTHCARE APPLICATIONS WITH MACHINE LEARNING FUTURE SCOPE CONCLUSION REFERENCES CHAPTER 12 REVOLUTIONIZING HEALTHCARE: THE POWER OF MACHINE EARNING Monika Sharma, Dimple Tiwari, Neeta Verma and Anjali Singhal INTRODUCTION APPLICATIONS OF HEALTHCARE USING MACHINE LEARNING Medical Imaging Predictive Analytics and Risk Stratification Drug Discovery and Development Personalized Medicine and Treatment Clinical Decision Support System	224         227         228         229         229         230         231         232         232         233         234         235         234         234         235         234         235         234         234         235         234         234         235         236         236         236         236         236         2
MACHINE LEARNING FUNDAMENTALS FOR CLINICAL MODELS         PILLARS OF MACHINE LEARNING FOR HEALTHCARE         HEALTHCARE APPLICATIONS WITH MACHINE LEARNING         FUTURE SCOPE         CONCLUSION         REFERENCES         CHAPTER 12         REVOLUTIONIZING HEALTHCARE: THE POWER OF MACHINE         EARNING         Monika Sharma, Dimple Tiwari, Neeta Verma and Anjali Singhal         INTRODUCTION         APPLICATIONS OF HEALTHCARE USING MACHINE LEARNING         Medical Imaging         Predictive Analytics and Risk Stratification         Drug Discovery and Development         Personalized Medicine and Treatment         Clinical Decision Support System         Healthcare Operations and Resource Management	224         227         228         229         230         231         232         234         235         234         235         234         235         234         235         234         235         234         235         236         236         237         236         2
MACHINE LEARNING FUNDAMENTALS FOR CLINICAL MODELS PILLARS OF MACHINE LEARNING FOR HEALTHCARE HEALTHCARE APPLICATIONS WITH MACHINE LEARNING FUTURE SCOPE CONCLUSION REFERENCES CHAPTER 12 REVOLUTIONIZING HEALTHCARE: THE POWER OF MACHINE EARNING Monika Sharma, Dimple Tiwari, Neeta Verma and Anjali Singhal INTRODUCTION APPLICATIONS OF HEALTHCARE USING MACHINE LEARNING Medical Imaging Predictive Analytics and Risk Stratification Drug Discovery and Development Personalized Medicine and Treatment Clinical Decision Support System Healthcare Operations and Resource Management Remote Patient Monitoring	224         227         228         229         229         230         231         232         232         233         234         234         234         234         234         234         234         234         234         234         234         234         234         234         234         234         235
MACHINE LEARNING FUNDAMENTALS FOR CLINICAL MODELS         PILLARS OF MACHINE LEARNING FOR HEALTHCARE         HEALTHCARE APPLICATIONS WITH MACHINE LEARNING         FUTURE SCOPE         CONCLUSION         REFERENCES         CHAPTER 12         REVOLUTIONIZING HEALTHCARE: THE POWER OF MACHINE         EARNING         Monika Sharma, Dimple Tiwari, Neeta Verma and Anjali Singhal         INTRODUCTION         APPLICATIONS OF HEALTHCARE USING MACHINE LEARNING         Medical Imaging         Predictive Analytics and Risk Stratification         Drug Discovery and Development         Personalized Medicine and Treatment         Clinical Decision Support System         Healthcare Operations and Resource Management         Remote Patient Monitoring         Natural Language Processing (NLP) in Healthcare	224         227         228         229         229         230         231         232         232         233         234         234         234         234         234         234         234         235         234         235         236         237         234         235         235         235
MACHINE LEARNING FUNDAMENTALS FOR CLINICAL MODELS         PILLARS OF MACHINE LEARNING FOR HEALTHCARE         HEALTHCARE APPLICATIONS WITH MACHINE LEARNING         FUTURE SCOPE         CONCLUSION         REFERENCES         CHAPTER 12         REVOLUTIONIZING HEALTHCARE: THE POWER OF MACHINE         EARNING         Monika Sharma, Dimple Tiwari, Neeta Verma and Anjali Singhal         INTRODUCTION         APPLICATIONS OF HEALTHCARE USING MACHINE LEARNING         Medical Imaging         Predictive Analytics and Risk Stratification         Drug Discovery and Development         Personalized Medicine and Treatment         Clinical Decision Support System         Healthcare Operations and Resource Management         Remote Patient Monitoring         Natural Language Processing (NLP) in Healthcare         Fraud Detection and Healthcare Security	224         227         228         229         229         230         231         232         232         233         234         234         234         234         234         235         236         237         234         235         236         237         234         235         235         236         237         236         237         238         239         236         237         238         239         231         232         233         235         236         237         238         239         2310         232         2335         234         235         236         237         238         239         236 <td< td=""></td<>
MACHINE LEARNING FUNDAMENTALS FOR CLINICAL MODELS PILLARS OF MACHINE LEARNING FOR HEALTHCARE HEALTHCARE APPLICATIONS WITH MACHINE LEARNING FUTURE SCOPE CONCLUSION REFERENCES CONCLUSION REFERENCES CHAPTER 12 REVOLUTIONIZING HEALTHCARE: THE POWER OF MACHINE EARNING Monika Sharma, Dimple Tiwari, Neeta Verma and Anjali Singhal INTRODUCTION APPLICATIONS OF HEALTHCARE USING MACHINE LEARNING Medical Imaging Predictive Analytics and Risk Stratification Drug Discovery and Development Personalized Medicine and Treatment Clinical Decision Support System Healthcare Operations and Resource Management Remote Patient Monitoring Natural Language Processing (NLP) in Healthcare Fraud Detection and Healthcare Security Public Health and Epidemiology	224         227         228         229         229         230         231         232         232         232         232         232         232         234         234         234         234         235
MACHINE LEARNING FUNDAMENTALS FOR CLINICAL MODELS PILLARS OF MACHINE LEARNING FOR HEALTHCARE HEALTHCARE APPLICATIONS WITH MACHINE LEARNING FUTURE SCOPE CONCLUSION REFERENCES CHAPTER 12 REVOLUTIONIZING HEALTHCARE: THE POWER OF MACHINE EARNING Monika Sharma, Dimple Tiwari, Neeta Verma and Anjali Singhal INTRODUCTION APPLICATIONS OF HEALTHCARE USING MACHINE LEARNING Medical Imaging Predictive Analytics and Risk Stratification Drug Discovery and Development Personalized Medicine and Treatment Clinical Decision Support System Healthcare Operations and Resource Management Remote Patient Monitoring Natural Language Processing (NLP) in Healthcare Fraud Detection and Healthcare Security Public Health and Epidemiology NEED OF MACHINE LEARNING IN HEALTHCARE	224         227         228         229         229         230         231         232         232         232         232         233         234         234         234         234         234         234         235
MACHINE LEARNING FUNDAMENTALS FOR CLINICAL MODELS PILLARS OF MACHINE LEARNING FOR HEALTHCARE HEALTHCARE APPLICATIONS WITH MACHINE LEARNING FUTURE SCOPE CONCLUSION REFERENCES CONCLUSION REFERENCES CHAPTER 12 REVOLUTIONIZING HEALTHCARE: THE POWER OF MACHINE EARNING Monika Sharma, Dimple Tiwari, Neeta Verma and Anjali Singhal INTRODUCTION APPLICATIONS OF HEALTHCARE USING MACHINE LEARNING Medical Imaging Predictive Analytics and Risk Stratification Drug Discovery and Development Personalized Medicine and Treatment Clinical Decision Support System Healthcare Operations and Resource Management Remote Patient Monitoring Natural Language Processing (NLP) in Healthcare Fraud Detection and Healthcare Security Public Health and Epidemiology	
MACHINE LEARNING FUNDAMENTALS FOR CLINICAL MODELS PILLARS OF MACHINE LEARNING FOR HEALTHCARE HEALTHCARE APPLICATIONS WITH MACHINE LEARNING FUTURE SCOPE CONCLUSION REFERENCES CHAPTER 12 REVOLUTIONIZING HEALTHCARE: THE POWER OF MACHINE EARNING Monika Sharma, Dimple Tiwari, Neeta Verma and Anjali Singhal INTRODUCTION APPLICATIONS OF HEALTHCARE USING MACHINE LEARNING Medical Imaging Predictive Analytics and Risk Stratification Drug Discovery and Development Personalized Medicine and Treatment Clinical Decision Support System Healthcare Operations and Resource Management Remote Patient Monitoring Natural Language Processing (NLP) in Healthcare Fraud Detection and Healthcare Security Public Health and Epidemiology NEED OF MACHINE LEARNING IN HEALTHCARE	

Diseases Risk Prediction	238
Health Monitoring	239
Healthcare Discoveries	
Epidemic Outbreak Prediction	
Data Models in Healthcare	
Logistic Regression (LR)	
Neural Networks (NN)	
K-Nearest Neighbor (KNN)	
Support Vector Machine (SVM)	
Decision Tree (DT)	
Ensemble Learners	
APPLICATIONS OF VIRTUAL REALITY IN HEALTHCARE	
Medical Training and Education	243
Nursing and Delivery of Medicine	
IMPACT OF MACHINE LEARNING ON HEALTHCARE	
Disease Prediction and Prevention	
Diagnostic Assistance	
Personalized Treatment Plans	
Drug Discovery and Development	
Clinical Decision Support	
Remote Monitoring and Predictive Analytics	
CONCLUSION	
REFERENCES	
Rati Goel and Suchismita Mishra INTRODUCTION	
Computed Tomography (CT)	
Ultrasound	250
Magnetic Resonance Imaging (MRI)	250
Fluoroscopy	250
Ophthalmic Imaging	
HUMAN BODY DISEASES THAT ARE DETECTED BY IMAGE PROCESSING	J
TECHNIQUES	251
Kidney Stone	251
Breast Cancer	
Brain Tumor	
IMAGE PROCESSING TECHNIQUES TO DETECT THE ABNORMALITIES	
Image Acquisition	
Image Preprocessing (Conversion RGB to Gray)	
Image Contrast Enhancement by Intensity Adjustment	
Median Filter	
Segmentation	
Segmentation by Morphological Operation	
Clustering Segmentation	-
Threshold Segmentation	
Morphological Operation for Area Localization	
Morphological Operation for Area Localization Classification by Convolution Neural Networks	
Morphological Operation for Area Localization	

	269
CHAPTER 14 EXPLORING THE FUNDAMENTAL CONCEPTS OF MACHINE LEARNIN	G
FOR MEDICAL ENHANCEMENT	271
Rohit Bathla, Prateek Jain, Rachna Behl and Abhishek Saxena	
INTRODUCTION	271
Overview of Machine Learning	271
Ranking	273
Prediction	273
Classification	273
Automation	273
Suggestions	273
Anomaly Detection	
Clustering	274
Importance of Machine Learning	
Scope of Machine Learning	
SURVEY FOR MACHINE LEARNING IN HEALTHCARE	
APPLICATIONS OF MACHINE LEARNING IN HEALTHCARE	
Medical Imaging Analysis	277
Diagnostic Decision Support Systems	
Drug Response Prediction	
Precision Medicine	277
Early Warning Systems	
Optimizing Treatment Protocols	
Remote Patient Monitoring	278
Predictive Analytics for Chronic Diseases	
Claims and Billing Fraud Detection	
Revenue Cycle Optimization	
Electronic Health Record (EHR) Analysis	
Clinical Coding Automation	
Epidemiological Modeling	
Disease Surveillance	
Genomic Data Analysis	
Drug Discovery	
Automated Tumor Detection	
Histopathology Image Analysis	
Predictive Analytics for Mental Health	
Virtual Mental Health Assistants	
MACHINE LEARNING CHALLENGES AND CONSIDERATIONS	
BENEFITS OF MACHINE LEARNING IN HEALTHCARE	
Improved Diagnostic Accuracy	
Personalised Treatment Plans	
Efficient Data Analysis	
Clinical Decision Support Systems (CDSS)	
Predictive Analytics for Preventive Care	
Remote Patient Monitoring	
Optimized Resource Allocation	
Automated Administrative Processes	
Drug Discovery and Development	
Enhanced Imaging Analysis	
Epidemiological Surveillance and Outbreak Prediction	283

Continuous Learning and Adaptation	283	
Patient Engagement and Education		
Support for Medical Research	283	
MACHINE LEARNING ALGORITHMS USED IN HEALTHCARE	284	
Supervised Learning Algorithms	284	
Logistic Regression	284	
Support Vector Machines (SVM)		
Random Forest		
Gradient Boosting	285	
Unsupervised Learning Algorithms:		
K-Means Clustering		
Hierarchical Clustering		
Principal Component Analysis (PCA)		
Reinforcement Learning Algorithms	287	
DEEP LEARNING		
Deep Learning Algorithms	288	
Convolutional Neural Networks (CNN)		
Recurrent Neural Networks (RNN)		
RELATION OF GENERATIVE AI WITH HEALTHCARE	290	
Medical Imaging and Diagnostics	290	
Image Generation and Enhancement		
Anomaly Detection		
Segmentation and Reconstruction		
Drug Discovery and Development		
Molecule Generation		
Simulation of Drug Interactions		
Personalized Medicine		
Genomic Data Analysis		
Predictive Modeling		
Clinical Decision Support		
Data Synthesis		
Treatment Recommendations           Patient Monitoring and Virtual Health Assistants		
Chatbots and Virtual Assistants		
Symptom Checking	291	
Administrative Applications		
Automated Documentation		
Revenue Cycle Management		
Medical Education and Training	292 292	
Simulation and Training		
Content Creation ETHICAL AND REGULATORY CONSIDERATIONS		
	292	
Bias and Fairness	292	
Privacy and Security	292	
Regulatory Compliance	292	
LARGE LANGUAGE MODELS (LLMS)	292	
GPT Series by OpenAI	293	
GPT-4	293	
GPT-3	293 294	
BERT by Google	294 294	
BERT by Google BERT (Bidirectional Encoder Representations from Transformers)	∠94	

T5 by Google	
T5 by Google T5 (Text-To-Text Transfer Transformer)	
RoBERTa by Facebook AI	
RoBERTa by Facebook AI RoBERTa (Robustly Optimized BERT Approach)	
XLNet by Google/CMU	
XLNet	
BioBERT by Naver	
BioBERT (Biomedical BERT)	
Clinical BERT by MIT	
Clinical BERT	
Med-BERT by Microsoft	
Med-BERT	
GENERATIVE ADVERSARIAL NETWORKS (GANS)	
Structure of GANs	
Generator Network	
Discriminator Network	
Working Mechanism	•••••
Applications in Healthcare	
Medical Image Synthesis	
Image-to-Image Translation	•••••
Drug Discovery	
Personalized Medicine	
Genomics	
Healthcare Training	
RECENT PROGRESS IN THE DEPLOYMENT OF ML ALGORITHMS IN MEDICI	INF
FUTURE SCOPE	
CONCLUSION	
REFERENCES	

### FOREWORD

The authors navigate the connection between medicine and machine learning, unraveling the profound influence that machine learning has had on healthcare practices and patient care. They explain the integration of cutting-edge technologies that have become paramount in enhancing diagnostics, treatment, and patient outcomes. Among the groundbreaking innovations, machine learning has emerged as a transformative force, revolutionizing the way for medical predictions.

As we embark on this enlightening journey, readers will gain insights into the myriad applications of machine learning in predictive medicine. From early disease prediction with the help of machine learning, the impact is far-reaching and transformative. The relationship between data-driven algorithms and medical expertise has ushered in an era where predictive analytics not only assist clinicians in decision-making but also contribute to a more patient-centric and efficient healthcare ecosystem.

This content delves into the far-reaching applications of machine learning, from predictive diagnostics to treatment optimization, offering a panoramic view of its transformative influence on medical practices. By unraveling complex patterns and deciphering the intricate tapestry of patient data, machine learning not only augments the capabilities of healthcare professionals but propels us toward a future where proactive, personalized, and precise medicine is the norm. The compilation is not merely a testament to technological advancements; it is a celebration of the collaborative synergy between medical professionals, data scientists, and technologists. By embracing the potential of machine learning, authors pave the way for a future where healthcare is not only proactive but also increasingly precise and personalized.

I commend the contributors of authors for this volume for their insightful exploration of a topic that holds immense promise for the future of healthcare. Their collective expertise and dedication have illuminated the path towards a healthcare and machine learning integration that is not only more efficient but also inherently compassionate and patient-focused.

I extend my gratitude to the contributors of this work, whose dedication to unraveling the complexities of machine learning in medicine has resulted in a resource that will undoubtedly shape the discourse surrounding the future of healthcare.

Ajay Kumar Director Inderprastha Engineering College AKTU University U.P, India

# PREFACE

The purpose of this book is to unravel the intricate threads that weave together the realms of machine learning and medical science. The content of this book aspires to be a guide through the intricate labyrinth of possibilities that machine learning presents in the field of medicine. In the dynamic landscape of modern healthcare, the intersection of medicine and technology has ushered in an era of unprecedented possibilities. The integration of machine learning, a subset of artificial intelligence, has emerged as a transformative force, reshaping the way we approach diagnosis, treatment, and patient care.

The book, "Prediction in Medicine: The Impact of Machine Learning on Healthcare," endeavors to navigate the intricate tapestry of advancements that this synergy has birthed. A journey is embarked through the various facets of predictive analytics, examining how machine learning algorithms are reshaping diagnostic paradigms, treatment strategies, and the overall patient experience. From the nuanced interpretation of medical imaging to the prediction of disease trajectories, the fusion of machine learning and healthcare is a narrative of innovation, precision, and ultimately improved patient outcomes. This book is not just a testament to the strides made in the field but also a guide for practitioners, researchers, and policymakers navigating this evolving landscape. It is an exploration of the promises and pitfalls, the breakthroughs and barriers that accompany the union of medicine and machine learning. On the precipice of a medical revolution, it becomes imperative to comprehend the profound implications of machine learning in the realm of healthcare. The content serves as a comprehensive exploration of how predictive analytics, driven by sophisticated algorithms and vast datasets, is becoming a linchpin in the decision-making processes of medical professionals, whether you are a healthcare professional seeking insights into the future of your field or a curious reader intrigued by the union of machine learning and medicine, which invites you to embark on a voyage of discovery. Striking a balance between technological advancement and ethical guidelines is paramount to ensure that these tools are wielded judiciously and for the betterment of patient outcomes.

As we embark on this intellectual journey, may this book serve as a compass, navigating the reader through the vast terrain of predictive medicine and offering insights into a future where data-driven decisions are synonymous with superior healthcare.

Neeta Verma CSE Department Inderprastha Engineering College, Ghaziabad AKTU University, U.P, India

Anjali Singhal CSE Department Inderprastha Engineering College, Ghaziabad AKTU University, U.P, India

Vijai Singh CSE Department Inderprastha Engineering College, Ghaziabad AKTU University, U.P, India

**Manoj Kumar** University of Wollongong in Dubai Dubai, UAE

iii

# **List of Contributors**

Alka Singhal	Jaypee Institute of Information Technology, Uttar Pradesh, India
Arun Prakash Agarwal	Sharda School of Engineering & Technology, Sharda University, Greater Noida, Uttar Pradesh-201306, India
Ajay Satija	Panipat Institute of Engineering & Technology, Panipat, Haryana, India
Athar Hussain	Department of Civil Engineering, Netaji Subhas University of Technology, Delhi (West Campus), India
Amrita Bhatnagar	Ajay Kumar Garg Engineering College, Ghaziabad, Uttar Pradesh, India
Abhishek Saxena	Manav Rachna University, Faridabad, Haryana, India
Ajay Kumar	Inderprastha Engineering College, Ghaziabad, India
Anjali Singhal	Inderprastha Engineering College, Ghaziabad, Uttar Pradesh 201009, India
Dhanalekshmi Gopinathan	Jaypee Institute of Information Technology, Uttar Pradesh, India
Deeksha Sharma	Inderprastha Engineering College, Ghaziabad, Uttar Pradesh 201009, India
Dipti Singh	School of Vocational Studies and Applied Sciences, Gautam Buddha University, Greater Noida, Uttar Pradesh, India
Dimple Tiwari	ABES Engineering College, Ghaziabad, Uttar Pradesh 201009, India
Farooq Shaik	SRM University AP, Andhra Pradesh, India
Jatindra Kumar Dash	SRM University AP, Andhra Pradesh, India
Kamna Singh	Ajay Kumar Garg Engineering College, Ghaziabad, Uttar Pradesh, India
Kanika Singhal	Inderprastha Engineering College, Ghaziabad, India
Kirti Kushwah	Inderprastha Engineering College, Ghaziabad, India
Monika Sharma	ABES Engineering College, Ghaziabad, Uttar Pradesh 201009, India
Nidhi Gupta	Sharda School of Engineering & Technology, Sharda University, Greater Noida, Uttar Pradesh-201306, India
Neelima Bayappu	Manipal Institute of Technology, Manipal Academy of Higher Education (MAHE), Manipal, Karnataka-576104, India
Neeta Verma	Inderprastha Engineering College, Ghaziabad, Uttar Pradesh 201009, India
Pooja Pathak	ABES Engineering College, Ghaziabad, Uttar Pradesh 201009, India
Pushpanjali Singh	Dr. A.P.J. Abdul Kalam University, Lucknow, Uttar Pradesh 226031, India
Priti Pahuja	Deenbandhu Chhotu Ram University of Science and Technology Murthal, Haryana, India
Prateek Jain	Manav Rachna International Institute of Research & Studies, Faridabad, Haryana, India
Rohit Bathla	Manav Rachna International Institute of Research & Studies, Faridabad, Haryana, India
Rachna Behl	Manav Rachna International Institute of Research & Studies, Faridabad, Haryana, India

Rajesh Yelchuri	SRM University AP, Andhra Pradesh, India
Rati Goel	Inderprastha Engineering College, Ghaziabad, Uttar Pradesh 201010, India
Sundeep Raj	Sharda School of Engineering & Technology, Sharda University, Greater Noida, Uttar Pradesh-201306, India
Sandesh Tripathi	Birla Institute of Applied Sciences, Bhimtal, Nainital, Uttarakhand-263136, India
Sanjay Kumar Singh	ABES Engineering College, Ghaziabad, Uttar Pradesh 201009, India
Sonia Raj	Manipal Institute of Technology, Manipal Academy of Higher Education (MAHE), Manipal, Karnataka-576104, India
Suchismita Mishra	Inderprastha Engineering College, Ghaziabad, Uttar Pradesh 201010, India
Uma Sharma	Inderprastha Engineering College, Ghaziabad, Uttar Pradesh 201009, India
Urvashi Rahul Saxena	Manav Rachna International Institute of Research & Studies, Faridabad, Haryana, India

v

**CHAPTER 1** 

# Predictive Analysis: Forecasting Patient's Outcomes and Medical Trends

#### Alka Singhal<sup>1,\*</sup> and Dhanalekshmi Gopinathan<sup>1</sup>

<sup>1</sup> Jaypee Institute of Information Technology, Uttar Pradesh, India

**Abstract:** Predictive analysis is rapidly transforming the healthcare industry by leveraging advanced data analytics techniques to predict patient outcomes and identify medical record trends. With the increasing availability of electronic health records (EHRs), wearable devices, and other healthcare data sources, healthcare organizations can use the results of predictive analytics to improve patient care, optimize resource allocation, and enhance overall healthcare delivery.

Predictive analysis is a data-driven approach that utilizes historical data and statistical algorithms to make informed predictions about future events. In the context of healthcare, predictive analysis involves extracting valuable patterns from huge amounts of patient data to anticipate patient outcomes, disease progression, and medical trends. Predictive analytics can identify individuals at high risk of having specific diseases based on their past medical records and history, genetics, lifestyle, and environmental factors. Early detection allows for proactive interventions, such as lifestyle changes, screenings, or preventive treatments, which can significantly reduce healthcare costs and improve patient outcomes. Healthcare providers can use this information to tailor treatment plans, allocate resources efficiently, and prioritize patient care. Predictive analytics can assess patient adherence to medication regimens by analyzing historical data and patient behavior.

The chapter explores the significance of predictive analysis in healthcare and its applications in Healthcare Policy and Planning. Policymakers can use predictive analysis to anticipate healthcare needs, allocate budgets, and plan for future healthcare infrastructure requirements. Predictive analysis is revolutionizing healthcare by enabling the forecasting of patient outcomes and medical trends. By harnessing the power of data and advanced analytics, healthcare providers, researchers, and policymakers can make more informed decisions, improve patient care, and contribute to the overall well-being of populations. As technology continues to advance and more data becomes available, the usage of predictive analysis in healthcare is expected to expand, offering even greater opportunities to enhance the quality and efficiency of healthcare delivery.

\* **Corresponding author Alka Singhal:** Jaypee Institute of Information Technology, Uttar Pradesh, India; E-mail: alkasinghal83@gmail.com

Neeta Verma, Anjali Singhal, Vijai Singh & Manoj Kumar (Eds.) All rights reserved-© 2024 Bentham Science Publishers

#### 2 Prediction in Medicine

Singhal and Gopinathan

Keywords: Artificial intelligence, Healthcare, Machine learning, Predictive analysis.

#### **INTRODUCTION**

As technology advances daily, it continually permeates various aspects of our lives.

The field of health has witnessed significant developments over the years, with advancements spanning information gathering, treatments, and research. Information technology has provided medical professionals with innovative tools, introducing novel approaches to the practice of reshaping our behaviors in profound ways in medicine. Predictive Health Care combines the diagnosis, treatment, and prevention of diseases through modern technology, which has undergone a transformative shift [1, 2].

Health Information Systems, with the combination of computer science, and healthcare, focus on optimizing the acquisition, storage, retrieval, and utilization of health data. This convergence has empowered physicians to enhance their ability to diagnose and treat patients, effectively. The continuous development in the evolution of technology in the health and medical sector has not only saved numerous lives but has also contributed to an ongoing improvement in the overall quality of life.

The advancement of technology has led to the improvement of both the quantity and quality of healthcare interventions. Efforts directed toward eradicating illnesses through precise diagnosis and effective treatment have resulted in significant progress.

Healthcare organizations worldwide face challenges such as cost reduction, improved coordination for efficient outcomes, accomplishing more with fewer resources, and adopting a more patient-centric approach [3]. Simultaneously, there is a growing realization that the healthcare industry contends with entrenched inefficiencies and suboptimal clinical outcomes. Developing competency in predictive analytics can empower these organizations to generate actionable insights, envision their future direction, enhance outcomes, and reduce the time required to achieve value.

#### Impact of Technology on Healthcare

The impact of technology on healthcare has been transformative, revolutionizing various aspects of the industry [4, 5]. Here are key areas where technology has made a significant impact:

**Prediction in Medicine 3** 

**Predictive** Analysis

**Improved Patient Care** 

#### Electronic Health Records (EHR)

Digital records have replaced paper-based systems, enabling seamless and secure sharing of patient information among healthcare providers, resulting in more coordinated and efficient care.

#### <u>Telemedicine</u>

Technology facilitates remote consultations, enabling patients to access medical advice and treatment without the need for physical visits, particularly useful in rural or underserved areas.

#### **Enhanced Diagnostics and Treatment**

#### <u>Medical Imaging</u>

Advanced imaging technologies, such as MRI, CT scans, and ultrasound, provide detailed insights for accurate diagnostics and treatment planning.

#### <u>Robot-Assisted Surgery</u>

Robotics aid surgeons in performing minimally invasive procedures with precision, reducing recovery times and improving outcomes.

#### **Medication Management**

#### <u>Digital Health Apps</u>

Mobile applications help patients manage medications, track health metrics, and receive reminders, promoting adherence to treatment plans.

#### <u>Telepharmacy</u>

Remote pharmacy services enable patients to consult with pharmacists and receive medication guidance, improving access to pharmaceutical expertise.

#### **Preventive Healthcare**

#### Wearable Devices

Fitness trackers and health monitoring devices allow individuals to track their physical activity, monitor vital signs, and receive insights into their overall health.

# Prediction and Analysis of Digital Health Records, Geonomics, and Radiology Using Machine Learning

Sundeep Raj<sup>1,\*</sup>, Arun Prakash Agarwal<sup>1</sup>, Sandesh Tripathi<sup>2</sup> and Nidhi Gupta<sup>1</sup>

<sup>1</sup> Sharda School of Engineering & Technology, Sharda University, Greater Noida, Uttar Pradesh-201306, India

<sup>2</sup> Birla Institute of Applied Sciences, Bhimtal, Nainital, Uttarakhand-263136, India

Abstract: Building different machine learning algorithms and their potential applications to enhance healthcare systems is very important. AI has countless uses in healthcare, including the analysis of medical data, early disease diagnosis and detection, evidence-based objectives to minimize human error, reducing errors between and among observers, risk identification and interventions for healthcare management, health monitoring in real-time, helping patients and clinicians choose the right medication, and assessing drug responses. Machine learning techniques have transformed many facets of healthcare, ranging from new tools that allow people to better control their health to new models that assist physicians in making more accurate decisions. Since the advent of the pacemaker and the first computerized records for blood test results and chest X-ray reports by Kaiser in the 1950s, physicians have seen the potential of algorithms to save lives. As new developments in image processing, deep learning, and natural language processing are revolutionizing the healthcare sector, this rich history of machine learning for healthcare feeds innovative research today.

It is necessary to comprehend the human effects of machine learning, including transparency, justice, regulation, simplicity of deployment, and integration into clinical processes, in order to use it to enhance patient outcomes. The application of machine learning for risk assessment and diagnosis, illness progression modeling, enhancing clinical workflows, and precision medicine will be covered in this chapter, which starts with an introduction to clinical care and data. We shall include all methodological details for each of these covering topics like algorithmic fairness, causal inference, off-policy reinforcement learning, interpretability of ML models, and the foundations of deep learning on imaging and natural language.

Neeta Verma, Anjali Singhal, Vijai Singh & Manoj Kumar (Eds.) All rights reserved-© 2024 Bentham Science Publishers

<sup>\*</sup> **Corresponding author Sundeep Raj:** Sharda School of Engineering & Technology, Sharda University, Greater Noida, Uttar Pradesh-201306, India; E-mail: sundeepraj11@gmail.com

#### Digital Health Records

Advances in AI and ML technologies have significantly improved the ability to forecast and recognize health emergencies, disease conditions, disease populations, and immunological responses, to name a few. Even though there is still doubt about the usefulness of ML-based techniques and how to interpret their findings in clinical contexts, their use is spreading quickly. Here, we provide a succinct introduction to machine learning-based methodologies and learning algorithms, such as reinforcement learning, supervised learning, and unsupervised learning, with examples. Subsequently, we explore the applications of machine learning (ML) in various healthcare domains such as genetics, neuroimaging, radiology, and electronic health records. Along with offering ideas for potential future uses, we also skim the surface regarding the dangers and difficulties associated with applying machine learning to the healthcare industry, including issues of privacy and ethics.

**Keywords:** Artificial intelligence, Genomics, HER, Healthcare, Machine learning, Support vector machine.

#### **INTRODUCTION**

During the 1950s, the first Artificial intelligence machine was proposed by Alan Turing [1], which marked the beginning of machine learning applications. Machine learning was first used for face detection for security services [2], and it has since been utilised in public transit to increase efficiency and lower danger [3, 4] as well as more recently in a variety of biotechnology and healthcare applications [5]. Similar developments are predicted for medicine and healthcare. Machine learning and artificial intelligence have substantially altered daily life and corporate processes. This field has made remarkable strides recently, offering doctors relief from workloads and increasing precision, prognosis, and care quality.

The potential of a doctor or an analyst is to perform their own duties, recognize trends in healthcare, and create models for disease prediction which are mostly aided by recent advances in machine learning. Machine learning-based techniques have additionally been put into practice in large medical organizations in order to attain higher efficiency in the following areas: blood samples [5], identification of irregularities in organs [6 - 8], robot-assisted surgeries [9, 10], and bones [11], as well as the organization of health records electronically. Recently in the fight against COVID-19, hospital response times have been accelerated by the use of machine learning algorithms.

With GE's Clinical Command Centre, a deep learning technology, hospitals were capable of exchanging, tracking, and organizing patients, rooms, beds, EHRs, ventilators, as well as staff throughout the pandemonium [12]. Artificial intelligence has also been utilized by researchers to monitor and identify SARS-CoV2 genetic sequences and to create vaccinations [13].

#### 26 Prediction in Medicine

As the medical sector expands into the modern technological era, numerous innovations appear. Advancements in the discipline, such as faster diagnostic times, greater accuracy, and ease of use, depend heavily on machine learning and artificial intelligence models and applications. Outlining the drawbacks and benefits of methods based on machine learning in the healthcare sector is the aim of this chapter.

We hope to give a concise summary of the many machine learning approaches and draw attention to the regions where these types of methods are mainly used since the healthcare business is engulfed in the use of new machine learning technologies. We talk about their extensive potential and application for the development of the future of the healthcare sector. We discuss the risks and challenges that arise from their application in terms of ethics and logistics.

#### **OVERVIEW OF ARTIFICIAL INTELLIGENCE**

While artificial intelligence, deep learning, and machine learning are sometimes used synonymously, they refer to distinct sets of algorithms and learning processes. The general name for any computerised intelligence that mimics and learns from human intelligence is Artificial Intelligence (AI) [14]. While self-driving cars and robots are the most well-known examples of autonomous technology, AI is also used in many commonplace applications, including web searches and personalised marketing. Due to Artificial Intelligence's increased levels of decision-making, precision, problem-solving capacity, and computing skills, AI application and development have made great leaps in recent years and have been applied to many domains [15].

In the process of developing Artificial Intelligence algorithms, the collected data is divided into two sets—a training set and a test set—in order to guarantee impartial forecasts, populations representative, and trustworthy learning. The training set, as its name implies, is used to train algorithms. It consists of sets of defining characteristics (data points) and, in the type of supervised learning, correlating predictions. The testing data set, which is basically new to the algorithm, is only used to evaluate its performance. This step is used to ensure that biases in the training dataset's algorithm testing are eliminated [16]. When an algorithm produces satisfactory results during training and testing, it is put into use in healthcare environments.

The use of artificial intelligence (AI) is widespread and has numerous applications in various sub-regions; here, we give a summary of two of these sub-regions: deep learning and machine learning.

# Medical Imaging Using Machine Learning and Deep Learning: A Survey

Uma Sharma<sup>1,\*</sup>, Deeksha Sharma<sup>1</sup>, Pooja Pathak<sup>2</sup>, Sanjay Kumar Singh<sup>2</sup> and Pushpanjali Singh<sup>3</sup>

<sup>1</sup> Inderprastha Engineering College, Ghaziabad, Uttar Pradesh 201009, India <sup>2</sup> ABES Engineering College, Ghaziabad, Uttar Pradesh 201009, India

<sup>3</sup> Dr. A.P.J. Abdul Kalam University, Lucknow, Uttar Pradesh 226031, India

**Abstract:** Machine learning and deep learning which are the subsets of Artificial intelligence, have numerous uses in medical imaging. Advancements in machine learning and deep learning led to drastic improvements in medical imaging fields like the evaluation of risks, recognition, identification, prediction, and treatment results. The decision-making power of computers based on artificial intelligence has elevated the effectiveness and efficiency of human decisions. Techniques based on machine learning and deep learning are not only effective and efficient but also speedy. In the medical field, the stage of the diagnosed disease is of great importance as the treatment and recovery rates depend on it. So based on the best and fastest decisions given by machine learning and deep learning techniques, medical practitioners can give their services in a better way.

We have given a summary of the methods used in medical imaging based on machine learning and deep learning algorithms with the benefits and pitfalls of these algorithms. These algorithms offer remarkable methods for classification, segmentation, and autonomous decision-making ability for the analysis of medical images.

Keywords: CNN, Deep learning, Medical image, Machine learning, RNN.

#### **INTRODUCTION**

In the field of medical imaging, significant impressions of the images give the idea about the overall health of an individual. But the main work is the study of these patterns. These impressions must be studied by a team of experts as only one view is not able to give the exact information. For best results, images are to

Neeta Verma, Anjali Singhal, Vijai Singh & Manoj Kumar (Eds.) All rights reserved-© 2024 Bentham Science Publishers

<sup>\*</sup> **Corresponding author Uma Sharma:** Inderprastha Engineering College, Ghaziabad, Uttar Pradesh 201009, India; E-mail: umasharma107@gmail.com

#### Medical Imaging

be analyzed repeatedly but still, this can give wrong results. Medical imaging has seen significant advancements with the application of machine learning (ML) and deep learning (DL) techniques. These technologies have shown promise in various aspects of medical imaging, including boosting efficiency, helping with treatment planning, and increasing diagnostic accuracy. These techniques can best extract the image features for making the diagnosis of interest [1]. Many machine learning and deep learning techniques are available but artificial neural networks are the foundation of medical imaging [2 - 4]. Mathematical calculations are involved in artificial neural networks which imitate the function of the human brain.

The number of nodes decides the complexity and intelligence level of the decision or work done. CNN and RNN are the branches of neural networks also used in medical imaging. In CNN, after the starting layer, specific filter layers, activation layers, and pooling layers are used [5]. In the end, minute features are recognized by using different layers. In the RNN (Recurrent Neural Network), due to recurrent linkages of the nodes, previous flow patterns are stored or remembered by the network. In medical imaging, the release of information is scattered over multiple layers with the relation among different layers. So it is the beauty of RNN that the related information can be extracted from the previous layers to better understand the subsequent layers [6].

In the first part of the paper, we have discussed different medical imaging methods, then in the second part, machine learning techniques related to medical diagnosis are explained under the categories of supervised and unsupervised learning. In the next part, the role of deep learning in medical imaging is discussed. After that, open-source tools are given for the implementation of machine learning techniques. Finally, the conclusion is set out.

#### MEDICAL IMAGE ANALYSIS

#### Medical Imaging

Maximum techniques involved in medical imaging are based on small incisions so that doctors can see inside the body without surgery. In the medical field, numerous imaging methods are there, which are helpful in the identification and cure of many medical disorders. Each method has its advantages and disadvantages (Fig. 1).

46 Prediction in Medicine

Sharma et al.

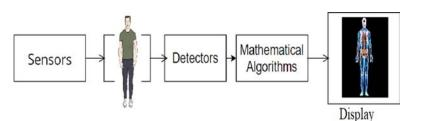


Fig. (1). General medical imaging method.

#### X-Ray Imaging

X-rays are ionizing radiations that interact with electrons in orbits rather than the nuclei as their energy levels are low. It is called ionizing energy as it provides energy that is sufficient for the ionization of atoms. Its wavelength is from 0.01nm to 10 nm. Medical diagnosis through X-ray is a noninvasive technique as X-rays can pass through the body without any incision. The type of material is responsible for the amount of X-ray absorption and scattering inside the matter.

In the X-ray tube, the filament wire emits electrons, and these electrons are drawn toward the revolving anode, which produces the alternating current. The focus point on the anode generates X-rays. Based on a particular area or problem, the contrast of rays can be increased for better picture contrast. Photostimulable phosphor (PSP) plates are used as receptors in X-ray radiography [7]. After acquiring the digital image from PSP, the image is scaled and recorded. Fig. (2) shows the concept of an X-ray imaging system.

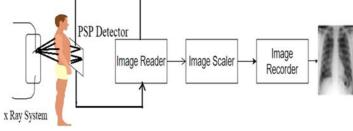


Fig. (2). X-ray imaging system.

#### **Ultrasound Imaging**

Ultrasound methods of medical imaging are quite popular these days. These methods are affordable as compared to other medical imaging techniques. Ultrasound methods are safe for the health of humans and animals as compared to magnetic resonance imaging and positron emission tomography [8].

One disadvantage of ultrasound imaging is that it is affected by noise and has poor image quality as compared to other imaging techniques. Also, the expert

# **Applications of Machine Learning Practices in Human Healthcare Management Systems**

Ajay Satija<sup>1,\*</sup>, Priti Pahuja<sup>2</sup>, Dipti Singh<sup>3</sup> and Athar Hussain<sup>4</sup>

<sup>1</sup> Panipat Institute of Engineering & Technology, Panipat, Haryana, India

<sup>2</sup> Deenbandhu Chhotu Ram University of Science and Technology Murthal, Haryana, India

<sup>3</sup> School of Vocational Studies and Applied Sciences, Gautam Buddha University, Greater Noida, Uttar Pradesh, India

<sup>4</sup> Department of Civil Engineering, Netaji Subhas University of Technology, Delhi (West Campus), India

Abstract: In the modern era, medical institutions offer patients high-quality, reasonably priced treatment, but they require sophisticated technology. But even with significant advancements in the computerization and digitalization of medicine, effective and reliable management solutions are still lacking. Medical operations are very complex, so high-level management is required. Machine learning techniques might be very useful in resolving these issues since they are scalable and adaptable to complex patterns. This study suggests that machine learning could improve human comprehension and oversight of healthcare operations, leading to more efficient healthcare delivery. The goal of the current study is to examine how machine learning methods can be used to detect diseases, various clinical trials, drug development, robotics-based surgery, organ image processing, and various challenges of machine learning in the medical industry. Finally, along with challenges, the study concludes that machine learning practices become essential for healthcare organizations of the modern era.

**Keywords:** Clinical trial, Drug development, Health care, Machine learning, Organs image processing, Treatment.

#### **INTRODUCTION**

"Machine Learning" (ML) is the branch of Artificial Intelligence (AI) that studies how to replicate human learning processes and improve their accuracy over time utilizing data and algorithms. ML includes various statistical techniques through

Neeta Verma, Anjali Singhal, Vijai Singh & Manoj Kumar (Eds.) All rights reserved-© 2024 Bentham Science Publishers

<sup>\*</sup> **Corresponding author Ajay Satija:** Panipat Institute of Engineering & Technology, Panipat, Haryana, India; E-mail: ajaysatija999@gmail.com

which computers learn from domain-related dataset. The present study explores the role of ML in the healthcare industry. Healthcare is a well-known domain that is benefitted from various ML techniques [1 - 3]. The human lifetime is enhanced through the advancement of medical facilities that are supported by an advanced healthcare system equipped with tools based on ML techniques.

These days, case studies of different diseases are being researched, and Big Data methods are being used to retain electronic records of these cases.

The electronic records include real-time information on clinical trials, which include patients' visits to doctors, disease symptoms records, patients' medical test information, and further prescription. In order to find and correct any possible prescription mistakes, Artificial Intelligence (AI) can thus examine the patient's medical records in addition to prescribed drugs. These electronic records become helpful for decision-making of patients' diseases [4 - 6].

The clinical results of predictive analysis have saved time and cost of medical tests through which every individual patient gets suitable therapies and benefits [7 - 9].

Healthcare Machine Learning Foundations need high-quality and diverse datasets as these are crucial for training accurate ML models. The ML applications must adhere to strict ethical guidelines to ensure patient privacy and data security. ML ought to provide explanations for their predictions to gain trust of healthcare professionals and facilitate decision-making. The organizational and administrative aspects of providing healthcare, such as scheduling appointments in bed, supervising from a distance, and handling other tasks like creating the roster, greatly benefit from this technology.

Healthcare professionals spend time on redundant tasks such as maintaining and managing records and claims handling, which prevents them from offering the required medical care. Because machine learning has various features and applications, it has grown more and more important in the healthcare industry [10].

ML algorithms are capable of accurately predicting the course of a disease, the results of treatment, and the fate of the patient by analyzing vast volumes of patient data. ML can find patterns in medical pictures, such as MRIs and X-rays to help in the detection of illnesses like cancer [11]. Natural Language Processing enhances clinical decision-making, ML approaches may extract important information from unstructured medical data, such as patient records and doctor's notes.

Satija et al.

ML algorithms can analyze vast amounts of molecular data to identify potential drug candidates and optimize drug development processes. This helps tailor treatment plans to individual patients based on their unique characteristics. improving treatment efficacy and minimizing adverse effects [12]. ML can assist in the early detection and accurate diagnosis of diseases, as well as predicting disease progression and patient outcomes. ML algorithms have been applied to discover patterns of abnormal skin, tumour domain areas, bleeding areas, etc. To identify and fix any pharmaceutical errors. AI can evaluate the prescription drugs and the patient's medical history. Optimizing hospital operations, resource allocation, and patient flow can result in cost savings and increased efficiency. All things considered, machine learning has the power to completely transform the healthcare industry by enhancing operational effectiveness, treatment results, and diagnosis. When everything is said and done, machine learning can dramatically change the healthcare sector by improving diagnosis, treatment outcomes, and operational effectiveness. The primary goal of the current study is to investigate machine learning's important role in the healthcare sector.

# **RESEARCH OBJECTIVES**

High performance computing is quick and able to manage big, complicated data silos is produced, as modern technology becomes more and more popular in the healthcare industry.

Healthcare facilities are made possible by automated machine learning. Healthcare workers can now make full use of real-time data harvesting, innovative techniques, and effective programming interfaces offered by ML technology.

The major research objectives of the present study are:

a) To study the need for ML in the Healthcare Industry.

b) To explore various challenges of ML in the medical Industry.

c) To explore the role of ML applications in healthcare's subareas: Medical.

# NEED FOR MACHINE LEARNING IN THE HEALTHCARE INDUSTRY

The important reasons for machine learning in healthcare are disease predictive analytics, disease identification and diagnosis, personalized treatment plans, drug discovery and development, health monitoring and wearables, operational efficiency, fraud detection and security, remote patient monitoring, and population health management. In literature, the above factors are discussed at the micro level. Both the standard of medical care and the capacity to manage complicated illnesses are continuously improving. There are still numerous

# Multimodal Deep Learning in Medical Diagnostics: A Comprehensive Exploration of Cardiovascular Risk Prediction

# Sonia Raj<sup>1,\*</sup> and Neelima Bayappu<sup>1</sup>

<sup>1</sup> Manipal Institute of Technology, Manipal Academy of Higher Education (MAHE), Manipal, Karnataka-576104, India

Abstract: Machine learning algorithms have been important in identifying and predicting cardiovascular risk. These algorithms use a variety of data sources, including patient histories, clinical measures, and electronic health records, to discover people who could get cardiovascular problems. Methods of deep learning, a subset of machine learning hold the promise of enhancing the accuracy and effectiveness of cardiovascular risk prediction models. In this research, retinal images, clinical data, and various clinical features are employed to harness the capabilities of multimodal deep learning for predicting cardiovascular risk. The integration of these modalities enables a holistic assessment of an individual's cardiovascular health, contributing to the advancement of precision medicine in the realm of Cardiovascular Disease (CVD). The impact of this research extends beyond cardiovascular risk prediction, as it exemplifies the transformative potential of machine learning in healthcare. By empowering medical challenges with cutting-edge technology, our work addresses the urgent need for early risk assessment, patient stratification, and personalized interventions. This showcases how the synergy of different data types and deep learning can lead to improved clinical decision support, reduced healthcare costs, and, ultimately, enhanced patient outcomes. The potential to deploy such multimodal deep learning models in clinical practice has the potential to revolutionize the field of cardiovascular health and set a precedent for the broader role of machine learning in healthcare.

**Keywords:** Clinical data, Cardiovascular Risk Detection (CVD), Image data, Multimodal fusion, Machine Learning (ML), Multimodal Deep Learning (MDL).

### INTRODUCTION

In the 21<sup>st</sup> century, the swift progress of technology is reshaping our world. Amid these advancements, the widespread integration of deep learning techniques has an impact across diverse domains.

<sup>\*</sup> Corresponding author Sonia Raj: Manipal Institute of Technology, Manipal Academy of Higher Education (MAHE), Manipal, Karnataka-576104, India; E-mail: sonia.mitmpl2023@learner.manipal.edu

#### Multimodal Deep Learning

Deep learning, as a versatile and scientific system, comprises a spectrum of techniques that can be meticulously trained and fine-tuned to deliver precise predictions by discerning patterns and extracting valuable insights from the vast troves of information within its ecosystem.

It possesses the remarkable quality of adaptability, ensuring that when circumstances and data sources evolve, deep learning models can be reconfigured and reemployed to tackle a wide spectrum of challenges. This adaptability and versatility are at the core of deep learning's transformative influence.

In the domain of cardiovascular disease prediction and other critical healthcare applications, deep learning assumes a pivotal role in revolutionizing the landscape of medical diagnostics. As individuals increasingly demand precise and reliable diagnostic outcomes, the quality of the data underpinning these predictive models becomes paramount. Within this realm, the integration of multimodal deep learning models has surged in significance, particularly driven by the everevolving strides in science and technology. These advanced models have the capacity to seamlessly merge data from various facets of a patient's health, enabling a higher degree of precision, predictability, and interpretability in the realm of medical diagnostics. This synthesis of data sources within multimodal deep learning represents a pivotal juncture in the evolution of healthcare, facilitating personalized, data-driven approaches that hold the promise of enhancing patient outcomes and significantly mitigating the burden of cardiovascular diseases. Generating a diverse dataset for medical research involves capturing a comprehensive range of information, encompassing basic personal details like patient ID, name, gender, age, height, and weight. In addition to these demographic factors, numerical medical test results, including blood type, blood pressure (BP), BMI, and body microelement levels, significantly contribute to the richness of the dataset. Additionally, the diagnostic process is further enriched by incorporating specialized imaging data, including electrocardiography (ECG), and magnetic resonance imaging (MRI), along with insights from facial expressions and body postures. These diverse modalities play crucial roles in enhancing the depth and accuracy of the diagnostic information available. Traditionally, health experts rely on their experience and subjective judgment when making medical diagnoses. However, this process can be influenced by bias, and the sheer volume of patients can burden diagnostic efficiency. Multimodal deep learning models are evolving to leverage all these data types.

In addition to traditional medical imaging modalities, such as MRI and CT scans, cardiovascular risk detection has extended its scope to include the analysis of retinal and fundus images. These images, obtained through non-invasive and readily accessible methods, offer valuable insights into a patient's vascular health.

Retinal images can reveal microvascular abnormalities, such as arteriolar narrowing, arteriovenous nicking, and microaneurysms, which are indicative of systemic conditions, including hypertension and diabetes, both of which significantly increase the risk of cardiovascular diseases (CVDs). Fundus images provide a comprehensive view of the eye's posterior segment and the retinal vasculature, offering a unique perspective for assessing cardiovascular risk factors. Deep learning models have demonstrated their ability to analyze these images and identify subtle vascular changes associated with increased CVD risk. Integrating the analysis of retinal and fundus images into cardiovascular risk prediction allows for a non-invasive, cost-effective, and early screening approach, potentially preventing CVDs and associated complications. This innovative use of retinal and fundus images exemplifies the expanding role of deep learning in bridging ophthalmology and cardiology to provide a holistic view of a patient's health.

# DATA PREPARATION AND PREPROCESSING

Data preparation and preprocessing are fundamental steps in the methodology, particularly when dealing with a multimodal dataset consisting of retinal images and clinical data for cardiovascular risk prediction and other predictions as well. To ensure the accuracy and reliability of the analysis, a meticulous data preparation process is essential.

For the retinal images, a series of preprocessing steps are conducted to enhance their quality and facilitate subsequent analysis. This involves image resizing and normalization to ensure a consistent format and scale. Techniques such as contrast adjustment, noise reduction, and image enhancement are applied to improve the overall image quality and make subtle vascular abnormalities more discernible. Additionally, retinal image segmentation may be employed to isolate specific regions of interest, such as the optic disc and blood vessels, for a more focused analysis.

On the clinical data front, a comprehensive data cleaning process is initiated to handle missing values, outliers, and inconsistencies. Integration of clinical data with retinal images may necessitate harmonization and standardization of patient identifiers and metadata. Feature engineering techniques are applied to extract relevant information from clinical variables. This process could involve encoding categorical data, normalizing numerical attributes, and creating derived features that capture the interaction between different risk factors. The integration of retinal images and clinical data requires special attention to ensure a seamless fusion of these modalities. Mapping retinal features to relevant clinical variables and ensuring that both modalities are synchronized for each patient is a crucial

**CHAPTER 6** 

# Hypertension Detection System Using Machine Learning

# Amrita Bhatnagar<sup>1,\*</sup> and Kamna Singh<sup>1</sup>

<sup>1</sup> Ajay Kumar Garg Engineering College, Ghaziabad, Uttar Pradesh, India

Abstract: The medical condition known as hypertension, or high blood pressure, is characterized by persistently elevated blood pressure against the arterial walls. Generally speaking, an individual should maintain blood pressure from 120/80 mm Hg. Whenever blood pressure continuously registers at 130/80 mm Hg or above, hypertension is frequently diagnosed. The exact origins are unknown, but factors that accelerate its growth include obesity, high-stress levels, aging, increased sodium intake, and decreased physical activity. Numerous organs and systems inside the body can be significantly impacted by hypertension or high blood pressure. It can cause several major health issues and diseases, including renal disease and stroke if left unchecked and untreated. When it comes to the identification and treatment of hypertension, or high blood pressure, machine learning can be an invaluable tool. It can help medical practitioners with several procedures, such as risk evaluation, early detection, and individualized care. Decision-support tools that provide treatment suggestions based on the most recent medical research and patient-specific data are one way that machine learning can help healthcare providers. This can assist physicians in making better-informed choices regarding medication and lifestyle modifications. Patients with hypertension can benefit from individualized therapy regimens designed with the help of machine learning. A variety of machine learning algorithms are available for the prediction of hypertension and related risk variables, including decision trees (DT), Random Forests (RF), gradient boosting machines (GBM), extreme gradient boosting (XG Boost), logistic regression (LR), and linear discriminant analysis (LDA). The quality of the available dataset and the suitable technique are critical to the effectiveness of machine learning in the detection and management of hypertension.

Keywords: Feature scaling, Hypertension, Healthcare, Random forest, Risk assessment, Stroke.

\* Corresponding author Amrita Bhatnagar: Ajay Kumar Garg Engineering College, Ghaziabad, Uttar Pradesh, India; E-mail: amritapsaxena@gmail.com

## **INTRODUCTION**

A hypertension detection system, particularly the one based on machine learning, may possess several key characteristics to effectively identify and predict hypertension in individuals [1]. Hypertension is a significant contributor to cardiovascular diseases and mortality, emphasizing the need for effective predictive tools. This study explores the potential of deep learning, specifically long short-term memory (LSTM) networks, in predicting the onset of hypertension using electronic health records (EHRs) [2]. Leveraging a dataset of 233,895 adult patients from a large U.S. health system, we compare the performance of LSTM networks with the widely used XGBoost model applied to aggregated features.

The population is divided into two longitudinal datasets (A and B) based on the diagnosis date. The models are trained on dataset A using cross-validation to ensure generalization to unseen data. Subsequently, the models are applied to dataset B for performance evaluation. Additionally, we experiment with two different time windows preceding the onset of hypertension to assess their impact on model performance.

This research aims to contribute to the evolving field of predictive healthcare analytics, specifically in identifying individuals at risk of developing hypertension. By utilizing advanced deep learning architectures and leveraging longitudinal EHRs, we aim to provide insights that could enhance early intervention strategies and improve patient outcomes.

Blood pressure, a complex polygenic multifactorial trait, is influenced by diverse genetic, molecular, and physiological pathways. The predictive power of elevated blood pressure, whether measured in clinical settings or through ambulatory means, is well-established in the context of cardiovascular events and mortality. While substantial progress has been made in understanding blood pressure regulation through genetic and physiologic studies, the integration of multi-omics data has emerged as a promising avenue for identifying novel biological pathways and potential therapeutic targets.

Omics studies, encompassing genomics, metabolomics, and other high-throughput technologies have generated vast datasets, offering valuable insights and hypothesis-generating information. However, the challenge lies in integrating diverse dimensions of data, especially in the context of multifactorial traits such as blood pressure regulation. Machine learning, as a versatile tool, enables the integration of data from multiple sources without imposing rigid assumptions, presenting an opportunity to derive comprehensive insights from multimodal data.

#### Hypertension Detection System

Hypertension stands as a pivotal and preventable contributor to cardiovascular diseases (CVD), stroke, chronic kidney disease, and dementia, resulting in a substantial global health burden. In 2015 alone, it was responsible for approximately 8.5 million deaths, particularly prevalent in low- and middle-income countries. Within this context, Iran reports a hypertension prevalence of 25%. The identification of well-established risk factors, such as age, gender, family history, smoking, alcohol consumption, central obesity, overweight, and physical inactivity, forms a critical component of hypertension prevention and management.

Obesity, a significant concern in recent years, is closely associated with hypertension and other cardiovascular risks. Body mass index (BMI), despite its limitations, remains a widely used metric for anthropometric measurements and assessing health risks, including hypertension. However, recognizing the limitations of BMI, complementary measures such as waist circumference, waist-to-hip ratio (WHR), and body composition analysis have gained importance. These additional measures enhance the prognostic efficiency of BMI, providing a more comprehensive evaluation of health risks associated with obesity.

The literature underscores the importance of body fat distribution as a crucial determinant of cardiovascular morbidity and mortality, surpassing the significance of increased fat mass alone. This emphasizes the need for a detailed assessment of body composition to improve the accuracy of health risk estimations. In this context, exploring alternative anthropometric measures and incorporating detailed body composition analysis may offer more nuanced insights into the relationship between obesity and hypertension, thus informing more effective strategies for risk assessment and intervention.

Hypertension, a serious disorder with widespread global prevalence, poses a significant threat to public health due to its association with life-threatening conditions, primarily cardiovascular diseases. It is estimated to contribute to 13 to 19% of all deaths worldwide annually, with projections indicating that approximately 1.56 billion people will experience hypertension by 2025. Elevated blood pressure affects around 22% of the world's population aged 18 years or older, with particular concern in countries such as Indonesia, where about 34% of the population aged 15 years or older has high blood pressure [3].

Despite the high prevalence, awareness of elevated blood pressure remains low, with only 8.8% of affected individuals in Indonesia being aware of their condition. Uncontrolled hypertension increases the risk of severe complications, including coronary heart disease, heart failure, stroke, myocardial infarction, atrial

# **Data Collection and Preparation for Medical Applications for Machine Learning**

Prateek Jain<sup>1,\*</sup>, Abhishek Saxena<sup>2</sup>, Rohit Bathla<sup>1</sup>, Rachna Behl<sup>1</sup> and Urvashi Rahul Saxena<sup>1</sup>

<sup>1</sup> Manav Rachna International Institute of Research & Studies, Faridabad, Haryana, India <sup>2</sup> Manav Rachna University, Faridabad, Haryana, India

Abstract: The latest developments in Artificial Intelligence (AI) and Machine Learning (ML) technology have led to significant progress in foreseeing and detecting health crises, understanding disease prevalence, and analyzing disease states and immune responses, to name a few applications. The growing abundance of electronic health data represents a significant prospect within the healthcare field, offering the potential for advancements in both research and practical healthcare enhancements. Nevertheless, to effectively harness these data resources, healthcare epidemiologists need computational methods capable of handling vast and intricate datasets. Over the last ten years, the utilization of machine learning (ML) in the healthcare sector has played a pivotal role in automating tasks for physicians, improving clinical capabilities, and enhancing the availability of healthcare services. Machine learning (ML), which focuses on developing tools and techniques for recognizing patterns in data, can be an asset in this regard. This advancement underscores the critical importance of data at every stage of ML, from model creation to its implementation. In this chapter, we offer a perspective that centers around data, examining the innovations and obstacles that are shaping the landscape of ML in healthcare.

**Keywords:** Artificial Intelligence, Clinical capabilities, Computational techniques, Healthcare, Machine learning.

# INTRODUCTION

Healthcare is a broad concept that encompasses a system dedicated to enhancing medical services to meet the healthcare needs of individuals. In the healthcare sector, collaborative efforts are undertaken by patients, physicians, vendors, health organizations, and IT companies to manage and restore health records. In the last decade, the Indian healthcare industry has gained recognition as a rapidly growing sector globally [1].

<sup>\*</sup> Corresponding author Prateek Jain: Manav Rachna International Institute of Research & Studies, Faridabad, Haryana, India; E-mail: prateekjain2010@gmail.com

Integrating digital technologies into the healthcare sector has brought about ongoing challenges in terms of application and practicality. The unification of diverse health systems has been slow, and realizing a fully integrated global healthcare system still needs to be completed.

The intricate and varied nature of human biology, coupled with individual patient differences, consistently underscores the essential role of human expertise in disease diagnosis and treatment. Nevertheless, the advancement of digital technologies has become increasingly crucial for healthcare professionals in delivering optimal patient care.

Progress in data technologies, encompassing enhancements in storage capacity, computational capabilities, and data transfer speeds, has facilitated the widespread incorporation of machine learning, particularly within the healthcare domain. Given the intricate factors influencing quality healthcare provision to individuals, recent medical trends underscore the importance of adopting a personalized or "precision medicine" approach [2].

# **MACHINE LEARNING**

The digital world is rife with data in this Fourth Industrial Revolution (4IR) or Industry 4.0 era. Examples of this data include cybersecurity, mobile, social media, business, Internet of Things (IoT), and health data. The key to developing intelligent analyses of these data and correspondingly clever and automated applications is understanding artificial intelligence (AI), and specifically machine learning (ML). There are many kinds of machine learning algorithms in the field, including supervised, unsupervised, semi-supervised, and reinforcement learning. Furthermore, deep learning, a subset of a larger class of machine learning techniques, is capable of large-scale, intelligent data analysis.

Real-world applications rely heavily on data management tools and approaches that can quickly and intelligently extract insights or meaningful knowledge from data. These tools are critically needed. In the context of data analysis and computation, machine learning (ML) has expanded quickly in recent years, usually enabling applications to operate intelligently [2]. ML is widely regarded as the most well-liked recent technology in the fourth industrial revolution (4IR or Industry 4.0) and typically gives systems the capacity to learn and improve from experience automatically without being particularly coded [3].

"Industry 4.0", generally refers to the continuous automation of traditional industrial processes and manufacturing, including exploratory data processing, using new smart technologies like machine learning automation. Machine learning algorithms are therefore essential for the intelligent analysis of these data

and the creation of related real-world applications. Four main types of learning algorithms can be distinguished: semi-supervised, supervised, unsupervised, and reinforcement learning. Fig. (1) depicts the categorization of various types of Machine Learning Algorithms.

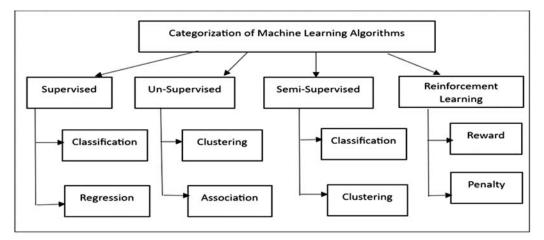


Fig. (1). Categorization of various types of machine learning algorithms.

# Various Types of Machine Learning Algorithms

The Machine learning algorithms have been classified as supervised, unsupervised, semi-supervised and reinforcement. This section of the chapter illustrates each of the type in detail.

# Supervised Algorithm

Learning a function that maps an input to an output through supervised learning usually involves using sample input-output pairs [4]. To infer a function, it makes use of labeled training data and a set of training examples. Under supervised learning, a task-driven technique is used when certain objectives are determined to be achieved from a given set of inputs. The two most popular supervised tasks are "regression," which fits the data, and "classification," which divides the data. One use of supervised learning is text classification, which is the process of predicting the class label or mood of a text segment such as a tweet or a product review.

# Unsupervised Algorithm

Unsupervised learning is a data-driven technique that examines unlabeled datasets without the requirement for human intervention [4]. This is frequently used for exploratory reasons, groupings in findings, generative feature extraction, and the

# **Growing Importance of Machine Learning in Healthcare to Determine Potential Risk**

Suchismita Mishra<sup>1,\*</sup>

<sup>1</sup> Inderprastha Engineering College, Ghaziabad, Uttar Pradesh 201010, India

Abstract: The growing convenience of electronic healthcare data represents a significant opportunity within the healthcare segment, offering the potential for both pioneering discoveries as well as practical applications aimed at improving the overall quality of healthcare. Nevertheless, for healthcare epidemiologists to fully harness the potential of all these data, there is a pursuing need for computational techniques capable of handling extensive and intricate datasets. Machine learning (ML), which involves the investigation of tools and methodologies for discovering hidden patterns within data, develops as a valuable resource in this context. The cautious implementation of Machine Learning techniques with electronic healthcare data embraces the potential of a comprehensive transformation of patient risk assessment, traversing across the entire spectrum of medical disciplines and predominantly impacting the domain of infectious diseases. Such a transformation could ultimately lead to the development of precise interventions designed to mitigate the proliferation of healthcare-associated pathogens. Healthcare epidemiologists are facing an increasingly demanding task of processing and deciphering extensive and intricate datasets. This challenge arises in the cycle with the expanding role of healthcare epidemiologists, paralleled by the growing prevalence of electronic health data. The availability of substantial volumes of high-quality data at both the patient and facility levels has opened new avenues for exploration. Specifically, these data hold the potential to enhance our comprehension of the risk factors associated with healthcareassociated infections (HAIs), refine patient risk assessment methodologies, and unveil the pathways responsible for the intra- and interfacility transmission of infectious diseases. These insights, in turn, pave the way for targeted preventive measures.

Historically, a significant portion of clinical data remained unutilized, often due to the sheer magnitude and intricacy of the data itself, as well as the absence of suitable techniques for data collection and storage. These valuable data resources were frequently underappreciated and underutilized. However, the advent of novel and improved data collection and storage methods, such as electronic health records, has presented a unique opportunity to address this issue. Especially, machine learning has begun to permeate the realm of clinical literature at large. The prudent application of

<sup>\*</sup> Corresponding author Suchismita Mishra: Inderprastha Engineering College, Ghaziabad, Uttar Pradesh 201010, India; E-mail: suchismita.mishra8@gmail.com

#### Growing Importance

Machine Learning within the domain of healthcare epidemiology (HE) holds the promise of yielding substantial returns on the considerable investments made in data collection within the field. In the context of this research work, the initiative has been given by elucidating the fundamental principles of Machine Learning, subsequently investigating its relevance and applications within the realm of healthcare epidemiology, reinforced by illustrative instances of successful research endeavours.

Finally, we outline some of the reasonable considerations essential for the design and execution of ML methodologies within the field of healthcare epidemiology. Within the scope of this research, an effort has been initiated by providing an introductory overview of the fundamental principles of Machine Learning.

Subsequently, it is explored into an exploration of how Machine Learning stands poised to revolutionize healthcare epidemiology, substantiating our discussion with illustrative instances of successful applications.

**Keywords:** Clinical data, Data-driven computation, Healthcare epidemiologist, Healthcare-associated infections (HAIs), Machine learning, Patient risk stratification.

# INTRODUCTION

The term "Machine Learning (ML)" encompasses assorted numerical methodologies enabling computers to learn from experience without explicit programming. Such kind of learning manifests as alterations in algorithmic functionality, demonstrated by an ML system discerning faces through analysis of a myriad of photographs depicting diverse individuals. The two primary branches of ML, *i.e.* unsupervised and supervised learning, strengthen its multifaceted applications. Within the expansive realm of healthcare, a pivotal industry globally, the integration of ML technology emerges as a transformative force, promising a renaissance analogous to the substantial advancements witnessed in the past century.

The healthcare sector, frequently at the forefront of adopting cutting-edge technologies, has seamlessly integrated Artificial Intelligence (AI) and ML, mirroring their universal influence in business and e-commerce. ML, operating at the intersection of computational prowess and healthcare imperatives, has already demonstrated its value through the utilization of Big Data tools in data analytics, particularly in the context of Electronic Medical Records (EMR). Beyond this, ML's trajectory holds a great promise for future implementation, accentuating its role in enhancing the worth of automation as well as the intelligent process of decision-making within primary and tertiary patient care along with public healthcare systems.

In the context of the clinical trial research, machine learning technologies arise as indispensable tools. The application of refined predictive analytics to assess clinical trials of these applicants enables medical specialists to navigate massive data arrays, leading to reduced costs and time associated with medical tests. ML applications further contribute to enhancing clinical trial efficiency by assisting in the determination of optimum sample size, thereby boosting efficacy along with minimizing the potential for data errors, particularly over the integration of Electronic Health Records.

ML's impact extends to addressing challenges in the insufficiency of well-trained radiologists globally. Through ML algorithms, the healthcare industry gains the capability of dealing with individualized therapies that are both dynamic and efficient, leveraging personal health data and predictive analytics. The potential for ML in research and clinical trials is immense, facilitating the identification of latent trial participants through predictive research based on assorted data points such as previous medical interactions and social media activities. Real-time observation of trial participants, coupled with electronic record utilization, further enhances the precision and efficiency of clinical trials, with the overarching aim of optimizing sample sizes and minimizing data-related errors.

The significant potential of ML in healthcare encompasses a gamut of applications, ranging from the refinement of patient care and public health systems to the optimization of clinical trials and research endeavors. The integration of ML technologies not only reflects the evolution of healthcare practices but also holds the promise of substantially improving the quality of life for a global population.

# NECESSITY OF MACHINE LEARNING IN HEALTHCARE

The uninterrupted enhancement of healthcare services and the evolving capacity to address complex diseases are indisputable progressions. However, persistent challenges, particularly in determining optimal dosages and treatment durations for individuals or patient groups with some degree of clinical studies, such as children, underscore the need for innovative solutions. In recent years, Machine Learning (ML) has emerged as a successful integration into pediatric care, offering the capability to predict personalized and optimal treatments for children [1, 2].

The advent of COVID-19 pandemic has propelled ML to the forefront of organizational strategies seeking competitive advantages in an environment marked by volatility and improbability. From operational streamlining to catalysing Research and Development (R&D), ML has contributed to assisting hospitals and health systems in navigating unique challenges. ML technology, a

159

# **Challenges and Opportunities for the Healthcare**

Prateek Jain<sup>1,\*</sup>, Rachna Behl<sup>1</sup>, Abhishek Saxena<sup>2</sup> and Rohit Bathla<sup>1</sup>

<sup>1</sup> Manav Rachna International Institute of Research & Studies, Faridabad, Haryana, India <sup>2</sup> Manav Rachna University, Faridabad, Haryana, India

Abstract: Machine learning technology is a rapidly growing field aiming to create systems replicating human intelligence. In the healthcare sector, machine learning is not meant to replace human physicians but to provide better solutions to healthcare problems. It plays a critical role in the development of automated computational approaches. It has numerous applications in radiology, computer-aided drug design, virtual health assistance, clinical decisions, disease outbreaks, healthcare management, and administration. Security and privacy risks are a significant concern with AIpowered healthcare systems since the healthcare sector has distinct security and privacy requirements to safeguard patients' medical information. Despite this, using machine learning in healthcare has many benefits, including faster analysis of large datasets, improved safety of clinical trials, better insights into predictive screening, higher accuracy, reduced healthcare costs, and increased efficiency. Although many AI and machine learning applications have been successfully deployed in medical research and continue to deliver favorable results, challenges still need to be addressed. In this book chapter, we delve into the latest challenges and opportunities that the healthcare industry faces. We explore the changing landscape of healthcare and provide insights into how technological advancements, regulatory changes, and shifting patient expectations are shaping the future of healthcare delivery. Whether you're a healthcare professional, policymaker, or just interested in the industry, this chapter will provide valuable insights and a fresh perspective on the challenges and opportunities faced by the healthcare industry today.

Keywords: Artificial intelligence, Healthcare, Machine learning.

# **INTRODUCTION**

#### **Artificial Intelligence**

There is a growing assertion that Artificial Intelligence is taking on a more significant role in educational technology, management sciences, and operational

<sup>\*</sup> Corresponding author Prateek Jain: Manav Rachna International Institute of Research & Studies, Faridabad, Haryana, India; E-mail: prateekjain2010@gmail.com

research. Intelligence is the capacity to acquire information for addressing intricate challenges and it will supplant human capabilities across various domains.

Artificial Intelligence (AI) is a specialized field within the realm of computer science dedicated to crafting innovative computer systems. These Intelligent Systems aim to mimic human-like intelligence, enabling the development of systems capable of human-like reasoning. AI finds its use in various applications such as robotics, expert systems, computerized translation tools, speech recognition, natural language statements, audio investigation, simulations, and theorems for problem-solving [1].

Artificial Intelligence (AI) is the capability of an artificial entity to tackle complex problems by utilising its intelligence. Intelligence refers to the computational aspect of an entity's ability to achieve real-world objectives. It encompasses the capacity to think, visualise, remember, understand, recognise patterns, make decisions, adapt to changes, and learn from experience. AI focuses on making computers exhibit more human-like behaviour and achieving this in a fraction of the time it would take a human, which is termed artificial intelligence. AI is concerned with forcing the boundaries of practical computer science, striving to produce universal, adaptable, and competent systems of autonomously acquiring studies and solution strategies by applying general knowledge to specific situations.

Popular perception often associates AI with robots and self-driving cars. However, this perspective needs to pay attention to one of the Artificial Intelligence's most crucial and practical applications: analysing vast amounts of daily data. AI can help us achieve exceptional speed and scalability in gathering insights and automating processes if applied strategically. Fig. (1) displays the interrelated fields of AI.

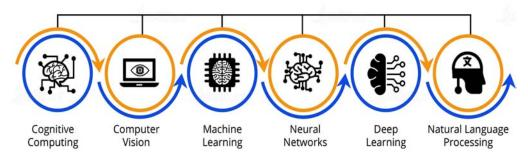


Fig. (1). Fields of AI.

**Challenges and Opportunities** 

# **Types of Artificial Intelligence**

# **Based on Capabilities**

# Narrow Artificial Intelligence

Narrow Artificial Intelligence, also known as "weak Artificial Intelligence," is specialised in performing specific tasks with intelligence. It is the most prevalent and currently accessible form. The training for this Artificial Intelligence is given exclusively for a single task, and its operation lies within the predefined boundaries of that specific task. Consequently, when it encounters situations beyond its designated domain, it may exhibit unexpected failures. Apple's Siri is a prime illustration of Narrow Artificial Intelligence, albeit its capabilities are limited to specific functions. Forexample: providing product recommendations on an e-commerce platform, enabling, and identifying images.

# **General Artificial Intelligence**

General Artificial Intelligence is more advanced than Narrow Artificial Intelligence because it can handle various tasks and adapt to new challenges. It can understand, learn, and apply knowledge in multiple domains like humans. It can switch tasks, learn, reason, and apply knowledge, exhibiting flexibility and adaptability. It can understand and engage in natural language, solve complex problems, and surpass Narrow AI. Despite its tremendous potential, achieving General AI remains a problematic and ongoing challenge. AI systems are designed to have the same breadth and depth of intelligence as humans.

# **Based on Functionalities**

# <u>Reactive Machines</u>

Purely reactive machines represent the most fundamental form of Artificial Intelligence.

These AI systems cannot retain past experiences or memories for future decisionmaking. Instead, they concentrate solely on the current situation and respond based on the best possible course of action, *e.g.*, IBM's Deep Blue system and Google's AlphaGo.

# Limited Memory

Machines with limited memory possess the capacity to retain past experiences or specific data temporarily, but this storage is time-restricted. They can make use of this stored information for a finite duration. For example, self-driving cars can

**CHAPTER 10** 

# **Fundamentals of Machine Learning in Healthcare**

Farooq Shaik<sup>1,\*</sup>, Rajesh Yelchuri<sup>1</sup> and Jatindra Kumar Dash<sup>1</sup>

<sup>1</sup> SRM University AP, Andhra Pradesh, India

Abstract: Machine learning (ML), a subset of artificial intelligence (AI), is revolutionizing industries by leveraging statistical algorithms that learn from data and experiences. Unlike traditional programs following predetermined sequences, ML algorithms discern patterns and predict outcomes through extensive datasets. This transformative technology has profoundly impacted diverse sectors, including manufacturing, finance, retail, transportation, entertainment, and healthcare. The influence of ML is amplified by the accessibility of extensive datasets and the escalating computational prowess of modern systems. As ML algorithms progress, they are fundamentally reshaping business operations, streamlining processes, enhancing decision-making, and fuelling innovation across sectors. The impact of machine learning algorithms on healthcare applications and the usage of diverse data sources, such as electronic health records, medical imaging, wearable devices, and genomic data, is discussed in this chapter.

**Keywords:** Fundaments of ML, Health science, Machine learning, ML in health science.

## INTRODUCTION

Machine learning [1] has significantly transformed the healthcare industry, revolutionizing how we analyze and interpret medical data. This chapter provides a detailed exploration of the fundamental principles of machine learning in healthcare, delving into its diverse applications.

Machine learning (ML), a subset of Artificial Intelligence (AI) [2], involves a computer program improving its performance in a specific task T, assessed by a metric P, through experience E. To make changes to the models or make improvements, you need to stay well-informed about the advancements in both machine learning and healthcare.

<sup>\*</sup> **Corresponding author Farooq Shaik:** SRM University AP, Andhra Pradesh, India; E-mail: farooq shaik@srmap.edu.in

Neeta Verma, Anjali Singhal, Vijai Singh & Manoj Kumar (Eds.) All rights reserved-© 2024 Bentham Science Publishers

It is a specific topic devoted to creating models that let computers gain knowledge and make judgments and predictions without the need for explicit programming. This is accomplished through the application of statistical techniques and algorithms, enabling computers to recognize patterns and relationships within data. Subsequently, this acquired knowledge is harnessed to make informed predictions or decisions.

# MACHINE LEARNING IN HEALTHCARE

ML has the potential to revolutionize the field of healthcare by facilitating precise diagnoses, tailoring treatment [3] plans to individual patients, and ultimately improving patient outcomes. Large amounts of medical data may be analyzed by machine learning algorithms, which can also reveal complex patterns. This valuable information can then be used by physicians to make accurate choices about patient health. It finds applications in several critical areas of healthcare, such as disease diagnosis, medical imaging analysis, drug discovery, patient monitoring, and predictive analytics. These applications hold immense promise in enhancing operational efficiency, reducing costs, and elevating the quality of patient care. By revealing latent patterns and producing insightful inferences, machine learning has the potential to propel substantial progress in the healthcare sector.

# **Types of Machine Learning**

Machine learning algorithms can be categorized into the following three groups as shown in Fig. (1):

- a) Supervised Learning
- b) Unsupervised Learning
- c) Reinforcement Learning

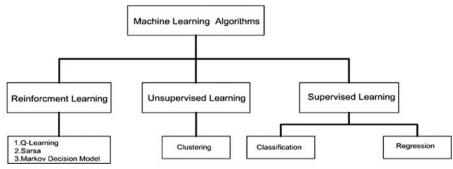


Fig. (1). Types of machine learning.

# Fundamentals of Machine

### Supervised Learning

It is a method where a computer program is trained on a labeled data set [4]. Input/output pairs are provided to teach the algorithm how to map inputs to outputs; for instance, a spam filtering system can be trained on labeled emails to distinguish between spam and non-spam messages. The algorithm learns from these examples, identifying patterns to predict the classification of new emails. Supervised learning can be divided into regression, used for predicting continuous outputs, such as house prices, and classification, for discrete outputs, like email classification. Popular supervised learning algorithms include linear regression, logistic regression, decision trees, random forests, support vector machines (SVMs), and artificial neural networks (ANNs).

# Unsupervised Learning

One kind of machine learning is called unsupervised learning [5], which uses unlabeled data to train algorithms, without pre-defined labels or outputs. These algorithms aim to identify structures and connections within the data on their own, allowing for the exploration and discovery of hidden structures. A popular method in unsupervised learning is clustering, which puts related data points in groups according to traits they have in common, while dimensionality reduction reduces the number of features in a dataset while retaining important information. Popular clustering methods include hierarchical clustering, PCA, k means, and autoencoders. Customer segmentation, anomaly detection, image and speech recognition, and data reduction are just a few of the uses for unsupervised learning.

# Semi-supervised Learning

Semi-supervised learning [6] is a machine learning technique that blends supervised and unsupervised learning. The unlabeled data is intended to be used to increase the precision of predictions made with the labelled data by revealing patterns and linkages. This technique is especially useful when obtaining tagged data that is challenging or expensive, as it reduces the requirement for on labelled instances. Natural language processing, data mining, speech and picture identification, and other domains make extensive use of semi-supervised learning. Well-liked algorithms with unique methods for utilizing unlabeled data to enhance prediction performance are self-training and multi-view learning.

# **Reinforcement Learning**

Reinforcement learning [7] is a subfield of machine learning. It involves an agent that learns to make decisions by interacting with its environment and gaining

**CHAPTER 11** 

# **Healthcare Machine Learning Insights**

Ajay Kumar<sup>1</sup>, Kanika Singhal<sup>1,\*</sup> and Kirti Kushwah<sup>1</sup>

<sup>1</sup> Inderprastha Engineering College, Ghaziabad, India

Abstract: Machine learning can potentially improve the medical industry by providing different healthcare opportunities. Medical records that previously required human intervention can now be processed using a machine-learning algorithm in seconds. It can learn like humans and adjust to new inputs in a very efficient way. The quality of treatment has also improved. The correct diagnosis of disease and analysis of additional data on a patient's condition using machine learning is helping doctors to make the process simple and efficient. Doctors can simplify and expedite the process with the aid of machine learning, which facilitates accurate disease diagnosis and extra data analysis regarding a patient's condition. Machine learning algorithms also help in discovering unexpected patterns in clinical trials. But things are not as simple as they seem to be. Opportunities are always paired with challenges. The results we get from machine learning algorithms depend on the quality of data we feed into it and there is no guarantee of the fact that medical data is always precise and accurate. There may be gaps in records and it may be inaccurate. Lack of quality data to build precise algorithms can be a major challenge. In this chapter, we will be presenting the opportunities provided by machine learning in healthcare and also the challenges that are making things difficult.

**Keywords:** Algorithm, Digitization, Diagnosis, Healthcare, Intelligence, Machine learning, Medical.

# **INTRODUCTION**

We live in the age of algorithms, where machine learning (ML) and deep learning (DL) technologies are revolutionizing various industries such as manufacturing, transportation, and management. In healthcare, doctors collect medical information about each patient and use community knowledge to determine the best treatment. Consequently, knowledge plays a crucial role in addressing health issues, and continuous learning is essential for improving patient care [1]. Machine literacy leverages data to advance fields such as computer vision, natural

<sup>\*</sup> Corresponding author Kanika Singhal: Inderprastha Engineering College, Ghaziabad, India; E-mail: kanikasinghal28@gmail.com

language processing (NLP), and automatic speech recognition (ASR), leading to innovations like self-driving cars, voice assistants, and automated translation. When integrated with medical databases, machine learning's ability to extract valuable insights from data becomes particularly significant. Advances in medicine driven by machine learning include diabetic retinopathy diagnosis, breast cancer pathology detection, autism detection through comorbidity clustering, and large-scale phenotyping. Despite these advancements, the direct application of machine learning in healthcare is still limited. Millennials and Gen Z are immersed in a digital world, and most consumers are already accustomed to technology-driven solutions.

The majority of consumers are already looking for their digital needs, such as placing online orders for food, purchasing cars with nationwide delivery, and shopping online rather than visiting physical stores. Millennials and Gen Z are living digital lives. Our goal is to enhance the overall experience of our patients by implementing various initiatives such as online scheduling and access to boost the effectiveness of in-person appointments, automated follow-up visits, telemedicine integration, and direct patient interaction. With the combination of rising operating costs, workforce shortages in all areas of healthcare, and a "do more with less" approach, healthcare companies are being forced to turn to technology to improve their business [1]. The utilization and scheduling of nonhuman resources, such as beds, operating rooms, and facilities, will continue to be increasingly strategically employed. Suppliers get credibility. Healthcare organizations are under pressure to expand their company through technology due to a number of factors including growing operational expenses, a shortage of workers in all sections of the industry, and a "do more with less" mentality [1]. There will be a continued strategic application of the scheduling and the use of non-human resources, such as operating rooms, beds, and facilities.

This is particularly important given the recent artificial suppression of chronic illness and preventative treatment following the COVID-19 pandemic. A recently passed section of the 21<sup>st</sup> Century Cures Act requires providers to provide electronic access to payment records and protected health information. This will alter the landscape of consumers' rights to openness. To enable patients to access patient data online, businesses must switch to patient portals or other systems. They also need to start decommissioning Electronic Health Record (EHR) system silos. With more straightforward access to their records, consumers today anticipate being empowered and informed along the process. Machine learning (ML) is an interdisciplinary field with roots in mathematics, statistics, knowledge analytics, and data science, making it difficult to define [2]. ML is a special type of artificial intelligence that collects data from training data. Since the tree root has multiple branches and sub-branches, we do not tell the machine where to look

#### Healthcare Machine

during this learning process. ML analyzes methods and algorithms for discovering patterns in data. These patterns can then be used to improve our understanding of the current environment (e.g., identify risk factors for infection) or predict the future (e.g., predict who will become infected). ML leverages ideas from optimization, statistics, and computer science. Almost any ML problem can be formulated as a dataset optimization problem. ML can be divided into four types: These include supervised learning, semi-supervised learning, unsupervised learning, and reinforcement learning. Compared with traditional thesis-driven statistical analysis, ML focuses on the prophetic delicacy of the model. Epidemiologic styles have traditionally driven the process of data generation in health care. ML styles give new answers to a variety of questions, but the lack of effective integration between the two disciplines is a serious problem, especially when data scientists and epidemiologists unite in the same platoon. It is necessary to convey the abstract community between the two different but nearly affiliated disciplines. We aim to give an overview of several applicable ML generalities and the compass in healthcare. Particular attention is paid to the bracket of machine literacy models and to explaining the details of the different algorithms that can be used [3]. This methodological review provides an overview of applicable machine learning algorithms for informed decision.

# LITERATURE REVIEW

Recently, Artificial Intelligence has included many data, machine reading and writing functions, robots used to analyze and evaluate problems, which results in repair services (according to Hossen and Armoker, 2020; Dharani and Krishnan, 2021; Duan, 2022). The healthcare industry relies on data revision and analysis to develop strategies and support the evolution of quality control. Recently, medical information has begun to be collected, and its measurements have increased exponentially. For example, by looking at different widgets, including treating experts, judges, and widgets and apps that people use, such as electronic health records (EHRs), medical records, etc., Data analysis and modification are essential to the healthcare sector's strategy development and quality control advancement. Since it started to be gathered recently, the amount of medical data has grown tremendously. They generate a lot of information quickly, for instance, when they examine various widgets, such as medical records, judges, and treatment experts, as well as widgets and applications that people use, such electronic health records (EHRs). As to Antoniou (2018), Liu (2020), and Xie (2020), the restoration decision does not encompass the current state of affairs.

In this field, AI technology has the ability to capture data, organize data, perform quality checks, and provide results that can be effectively used for medical applications (according to Comito, 2020). This work is continuously carried out

# **Revolutionizing Healthcare: The Power of Machine Learning**

Monika Sharma<sup>1,\*</sup>, Dimple Tiwari<sup>1</sup>, Neeta Verma<sup>2</sup> and Anjali Singhal<sup>2</sup>

<sup>1</sup> ABES Engineering College, Ghaziabad, Uttar Pradesh 201009, India <sup>2</sup> Inderprastha Engineering College, Ghaziabad, Uttar Pradesh 201009, India

Abstract: Machine learning is a challenging platform employed across various fundamental domains to investigate diverse patterns within extensive datasets. Gradually, the outcomes of machine learning influence crucial decisions in pertinent fundamental areas concerning healthcare and biomedicine. Frequent changes in the domain of technology like deep learning, artificial networks, machine learning, and big data have been dealt with the best opportunities to give more applications in healthcare. Efficient healthcare communication is crucial for accurately conveying and disseminating information to aid and educate patients and the general public. Machine learning has demonstrated its applicability in healthcare, particularly in facilitating intricate dialogue management and conversational adaptability. In speedy progress in the medical environment, some domains like machine learning, deep learning, big data, and AI-based systems fundamentals are to be managed and held accountable in healthcare. Machine learning is a subset of Artificial Intelligence that contains some computer systems which can perform the huge task of developing different fundamentals on the basis of human needs in healthcare. Machine learning (ML) technology has had a profound impact on healthcare, offering innovative solutions to various challenges in the industry. Machine learning algorithms analyze medical images, clinical data, and genetic information to assist in the early detection and accurate diagnosis of diseases, such as cancer, diabetes, and cardiovascular conditions. Machine learning accelerates the drug discovery process by analyzing large datasets to identify potential drug candidates and predict their efficacy and safety profiles. Machine learning models predict patient admission rates, optimize resource allocation, and improve hospital operations, leading to better efficiency and cost-effectiveness.

Nowadays, Machine learning is centered on creating algorithms that can adjust to new data and uncover patterns. It is a prime exemplar of data mining principles, capable of inferring correlations and incorporating them into novel algorithms. The objective is to replicate human learning abilities, leveraging experience to accomplish tasks with minimal external (human) intervention.

<sup>\*</sup> Corresponding author Monika Sharma: ABES Engineering College, Ghaziabad, Uttar Pradesh 201009, India; E-mail: monika1512015@gmail.com

#### **Revolutionizing Healthcare**

**Keywords:** Artificial Intelligence, Disease diagnosis, Healthcare, Health informatics, Machine learning.

# **INTRODUCTION**

In healthcare, machine learning serves as a valuable tool aiding medical professionals in patient care and clinical data management.

It is a facet of Artificial Intelligence that entails programming computers to emulate human thinking and learning processes. Its applications in healthcare span from collecting and organizing patient data to detecting healthcare patterns and suggesting treatments [1]. The recognition of machine learning's capacity to enhance decision-making and minimize risks within the medical domain has sparked the emergence of numerous promising career paths in hospitals and healthcare companies. The International Data Corporation (IDC) forecasts a significant surge in the AI market's worth in India, predicting it to be more than double from 2020 to 2025.

This growth trajectory is poised to spur the emergence of new startups, elevate the demand for AI expertise, and create abundant career prospects within this domain.

The realm of machine learning in healthcare is progressing and surprisingly more approachable than commonly perceived. While terms like "artificial intelligence" and "machine learning" might appear daunting, these concepts predominantly hinge on essential mathematical and programming competencies. Mastery of the basics sets the stage for delving into intricate machine learning ideas and complexities. This knowledge build-up unveils fresh prospects for innovation and a multitude of career pathways within the healthcare sector [2].

In this chapter, we will explore all possible machine learning based fundamentals for healthcare environment. Also how the different fundamentals-based machine learning algorithm is able to fulfill all the needs of patients and human beings is explained. The main aim of this chapter is to give knowledge about various fundamentals in healthcare.

Besides elucidating the core principles of many fundamentals of machine learning in healthcare, this section aims to inspire and encourage further research in the field of machine intelligence-driven healthcare. In this chapter, we have to introduce an overarching complete overview of a machine learning-based foundation and algorithm that operates autonomously across various machine learning algorithms and healthcare datasets [3]. These can be employed even when only statistics from the training dataset are accessible or, in specific instances, when access to the training dataset is restricted, albeit with reduced

Sharma et al.

effectiveness. With this, we aim to explain all possible machine learning fundamentals for healthcare which helps to explore and analyze different medical notes for improving patient outcomes.

# APPLICATIONS OF HEALTHCARE USING MACHINE LEARNING

Machine learning has various applications in healthcare, spanning from diagnostics to personalized medicine. Here are some specific applications:

# Medical Imaging

ML algorithms analyze pictures with the help of X-rays, MRIs, CT scans, and other imaging techniques to assist in diagnosing diseases like cancer, identifying anomalies, and aiding in treatment planning.

# **Predictive Analytics and Risk Stratification**

ML models use patient data to predict disease risks, potential complications, and patient outcomes, helping healthcare providers intervene earlier and personalize treatment plans.

# **Drug Discovery and Development**

ML helps in drug target identification, virtual screening of compounds, and predicting drug efficacy, speeding up the drug development process and potentially reducing costs.

# Personalized Medicine and Treatment

By analyzing genetic data, patient history, and other factors, ML enables the customization of treatment plans, medications, and interventions for individual patients.

# **Clinical Decision Support System**

ML algorithms assist healthcare professionals by providing insights and recommendations based on data analysis, aiding in diagnosis, treatment selection, and patient monitoring.

# **Healthcare Operations and Resource Management**

ML generates hospital operations by auspicating patient admission rates, managing resources efficiently, and improving scheduling to enhance patient care.

# A Scientific Implementation for Medical Images to Detect and Classify Various Diseases Using Machine Learning

Rati Goel<sup>1,\*</sup> and Suchismita Mishra<sup>1</sup>

<sup>1</sup> Inderprastha Engineering College, Ghaziabad, Uttar Pradesh 201010, India

Abstract: Reconstruction of medical images is imperative for the comprehension of clinical anomalies. Various processes and techniques are employed to generate efficient anatomical representations of the human body in medical imaging. This technique provides physicians with a visual depiction of internal organs, aiding in the verification of ongoing treatments, accurate diagnoses, and treatment planning. Medical imaging encompasses diverse methods such as ultrasound, X-rays, MRI, and CT scans, with the choice depending on the condition of the ailment, such as kidney stone diseases, breast cancer, and brain tumors. However, the quality of medical images can becompromised due to different sources of noise and blurriness. This chapter introduces an advanced image processing methodology to detect diseases in medical images, particularly brain tumors, kidney stones, and breast cancer using ultrasound and MRI images. The proposed approach involves converting RGB medical images into grayscale, removing labels, and adjusting image intensity to enhance the contrast of biomedical images. Median filtering is applied to eliminate noise, and the Discrete Wavelet Transform (DWT) is utilized for brain tumor detection. The filtered medical image output is subjected to morphological and k-means clustering segmentation. To classify the images into two categories benign and malignant, Convolutional Neural Network (CNN) classifiers are employed. The final system analysis involves evaluating, specificity, accuracy, and sensitivity through the preparation of a confusion matrix. The classification system demonstrates an accuracy of approximately 95%. This presented technique holds potential in supporting doctors with early detection for precise patient treatment.

**Keywords:** Brain tumor, CNN and confusion matrix, Image enhancement, Kmeans clustering, Kidney stone, Medical imaging, Median filters, MRI, Noise, Segmentation, Ultrasound.

\* **Corresponding author Rati Goel:** Inderprastha Engineering College, Ghaziabad, Uttar Pradesh 201010, India; E-mail: rati.python@gmail.com

#### **INTRODUCTION**

The reconstruction of medical images is imperative for a profound understanding of clinical abnormalities, encompassing conditions such as brain tumors, kidney stone diseases, and breast cancer.

Imaging has emerged as a fundamental component in biomedical and clinical research, allowing physicians to visually represent interior organs for subsequent clinical analysis and intervention. A myriad of medical imaging modalities, including ultrasound, CT (Computed Tomography), and MRI, are indispensable for effective clinical research, planning, and diagnosis [1].

In the realm of disease detection, image processing techniques play a pivotal role, leveraging modern computing capabilities to develop highly accurate screening systems for disease identification and anomaly assessment. Various imaging modalities tailored to specific diseases necessitate distinct methods or algorithms, such as MRI for ligament injuries and X-rays for bone injuries [2]. The selection of imaging techniques by medical professionals is contingent upon the type of disease and the strengths and weaknesses inherent in each modality. Our study focuses on ultrasound and MRI imaging, which provide information on kidney stones, brain tumors, and breast cancer, enabling the identification of tumors, cysts, cancers, swelling, stone appearance, measurement of renal stone size (calculi), identification of urine flow blockages, and detection of anomalies [3].

However, ultrasound and MRI images are not immune to challenges, particularly in terms of poor quality attributed to speckle noise and disturbances that diminish image quality. Factors such as image quality and the expertise of radiologists are critical in the diagnostic process. Speckles in ultrasound and MRI images represent a major source of degradation, making the recognition of complex abnormalities like calculi challenging through visual perception. Therefore, when selecting an imaging modality, physicians must carefully consider risks and potential benefits to maximize the overall diagnostic advantages. Although image enhancement techniques can improve image quality [4], segmentation techniques in image processing are crucial for detecting brain tumors, kidney stones, and other abnormalities. The primary objective of our proposed method is the accurate detection of tumors, breast cancer, and kidney stones through segmentation techniques. This work introduces an automated method for brain tumor, stone, and cancer detection, aiming to enhance accuracy, yield, and reduce diagnosis time. Each imaging technique possesses distinct advantages and disadvantages, emphasizing the need for a tailored approach in medical imaging.

# **Computed Tomography (CT)**

Computed Tomography (CT) images are generated through the utilization of Xray photons employing digital reconstruction techniques. The X-ray beam, produced by a tube passing through the patient, is captured by detectors. This captured beam is then reconstructed to form a three-dimensional image. The CT scanner employs various reconstruction algorithms at different angles to produce an image. Common clinical applications of CT studies include CT Brain, Pelvic CT, CT angiography, and Cardiac CT [5]. These applications are instrumental in locating abnormalities in the body, such as tumors, abscesses, and abnormal blood vessels.

# Ultrasound

Ultrasound provides cross-sectional images of the body, constructed using highfrequency sound waves. The ultrasound procedure involves no radiation exposure, ensuring a safe process with minimal known adverse effects [6]. Sound waves, emitted by the transducer at a specific frequency, return as echoes at frequencies dependent on the traversed tissues. The returned sound waves are digitized and appear as dots or echoes on the screen. In cardiovascular ultrasound, these echoes are employed to visualize peripheral vascular structures of the heart, while abdominal ultrasound assesses the anatomy of the liver and gallbladder.

# Magnetic Resonance Imaging (MRI)

Magnetic Resonance Imaging (MRI) is a radiological methodology that employs magnetic radiation to assess detailed internal structures, primarily used for soft tissues. An MRI scanner typically comprises two powerful magnets. Initially, water molecules in the body align in one direction and are subsequently scattered. The alignment of hydrogen atoms is altered by turning on and off the second magnetic field. When the magnetic field is turned off, these hydrogen atoms revert to their original state [7]. The scanner detects these changes to create a detailed cross-sectional image, facilitating visualization of internal structures like joints, muscles, and other anatomical components.

# Fluoroscopy

Fluoroscopy visualizes body structures in real-time through continuous emission and capture of X-ray beams on a screen [8]. High-density contrast agents may be employed to differentiate various structures, aiding in the assessment of the anatomy and functions of these structures.

# **Exploring the Fundamental Concepts of Machine Learning for Medical Enhancement**

Rohit Bathla<sup>1</sup>, Prateek Jain<sup>1,\*</sup>, Rachna Behl<sup>1</sup> and Abhishek Saxena<sup>2</sup>

<sup>1</sup> Manav Rachna International Institute of Research & Studies, Faridabad, Haryana, India <sup>2</sup> Manav Rachna University, Faridabad, Haryana, India

Abstract: Machine learning (ML), a subset of artificial intelligence (AI), has recently gained prominence in the technology domain and is driving advancements in the healthcare system. This innovation enables healthcare professionals to prioritize patient diagnosis over time-consuming and intricate treatment procedures, significantly transforming the healthcare sector. Considering the challenges posed by shortages and high demand for skilled practitioners in healthcare systems, the emergence of machine learning presents a promising solution. Consequently, it offers hope for countries grappling with overburdened healthcare systems and a shortage of healthcare professionals. Utilising healthcare data can provide valuable insights, such as pinpointing ideal trial samples, gathering extra data points, continually analysing data from trial participants, and minimising data-related errors. Employing a machine learning-based approach aids in detecting early symptoms of an epidemic or pandemic, allowing more time to focus on patient health and care rather than data entry or information retrieval. This chapter examines the prospects and scope of Machine Learning in healthcare. The key Machine Learning applications for healthcare are identified and discussed. The ML-based solutions are utilised to lower overall healthcare expenses, improve the general efficacy of hospitals and healthcare systems, and provide a variety of treatment alternatives. Machine learning will soon influence hospitals and doctors.

**Keywords:** Artificial intelligence, Blockchain, Healthcare, Medicine, Machine learning.

# INTRODUCTION

## **Overview of Machine Learning**

The field of machine learning (ML) in healthcare is developing quickly and uses advanced computational methods to evaluate and understand complicated medical

<sup>\*</sup> Corresponding author Prateek Jain: Manav Rachna International Institute of Research & Studies, Faridabad, Haryana, India; E-mail: prateekjain2010@gmail.com

data. It has much potential to enhance diagnostic precision, optimize patient outcomes, and streamline healthcare procedures.

The pharmaceutical business, which has traditionally been reluctant to adopt new technologies, is now experiencing an enormous change.

The sector is concentrating on emerging technologies, including machine learning (ML), blockchain, Artificial Intelligence (AI/ML), and the Internet of Things (IoT). The introduction of new technologies brings with it issues for organizations.

Combined with outside factors like weather and pollution exposure, machine learning finds a wide range of applications in health maintenance, feeding on case management of common ailments to enhance patient health data. Large datasets can be broken down using ML approaches, which can assist healthcare practitioners in producing medical solutions that are precise and customized to each patient's unique needs. Because machine learning can sift through millions of data points and find potentially hazardous ones, it is being utilized increasingly to detect dangers. Fig. (1) displays the interrelated fields with machine learning.

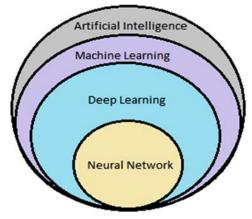


Fig. (1). Interrelated fields of machine learning.

Within AI, it is a subset. Without explicit modelling, machine learning models pick up knowledge from experiences as people do. These machine learning models adapt, evolve, learn, and grow independently when subjected to new data. Put differently, machine learning entails the discovery of useful information covertly. The chosen algorithm is trained as part of the machine-learning process. The final machine learning algorithm might be created using known or unknown training data. Subsequently, the ML algorithm is applied to the new data to see if it functions properly. The next stage is to compare the prediction and results with

#### Medical Enhancement

each other to see if the ML algorithm performed as intended. The ML algorithm is trained repeatedly until the data scientist receives the proper output if the outcomes and the prediction do not match. This makes it easier for the machine learning algorithm to train continually and can generate a very good response with steadily improving accuracy over time. The ML life cycle process is depicted in the following picture, which explains how subject matter and business stakeholders are involved at various stages. Understanding that the ML lifespan is a participatory process is crucial. In the healthcare industry, machine learning is used to extract knowledge from massive medical datasets to improve patient outcomes, streamline daily tasks for healthcare workers, expedite medical research, and boost operational effectiveness.

# Ranking

It can facilitate the search by prioritizing the relevant information.

# Prediction

It can forecast the distribution of future events based on historical patterns and available data.

# Classification

ML algorithms can assist in classifying and regulating the type of illness or medical condition a patient is coping with.

# Automation

It can handle routine, repetitive operations like inventory management, data entry, appointment scheduling, *etc.*, that require more time and effort from physicians and patients.

# **Suggestions**

ML systems can offer crucial medical information without requiring ardent search efforts.

# **Anomaly Detection**

This technique is used in the healthcare industry to identify recurring patterns and determine whether further action is necessary.

# **SUBJECT INDEX**

# A

Abnormalities 35, 55, 73, 80, 123, 148, 149, 203, 212, 249, 254, 283, 285 cardiovascular 148 genetic 35 microvascular 80 AdaBoost algorithms 65 AI-based 28, 88, 127, 146, 186 framework for stress detection 88 learning techniques 28 technologies 146 telemedicine platforms 127, 186 AI-powered 127, 159, 186 healthcare systems 159 remote monitoring devices 127, 186 Algorithms 168, 173, 201 instructing 173 linear 168 robust 201 Alzheimer's 32, 88, 177 disease 32, 88 protein 177 Analytics 4, 146, 147, 150, 206 conduct source 147 health monitoring and predictive 206 Anomaly detection 19, 28, 72, 121, 170, 182, 193, 209, 210, 273, 290, 300 algorithms 72 Anthropometric 97 measurements 97 measures 97 Anti-proliferative effects 205 Applications of hypertension detection system 108 Architecture 49, 71, 85, 88, 89, 110, 240, 264, 298 advanced neural network 240 deep-learning 85 Artificial intelligence 29, 222 applications 29 technologies 222

Artificial neural networks (ANN) 17, 27, 45, 65, 106, 146, 166, 170, 193, 238, 241 Automated 66, 279 technique 66 tumor detection 279 Automatic speech recognition (ASR) 220 Automating pulmonary embolism 87 Autonomous vehicles 274

#### B

Bain tumor 265, 266 Bayes' theorem 106, 201 Big data methods 61 Billing fraud detection 278 Biomedical text mining 297 Biometric identification method 89 Blockchain integration 126, 185 Blood 16, 80, 146 cancer 146 vessels 16.80 Blood pressure (BP) 79, 82, 85, 95, 96, 99, 102, 109, 113 readings 102 regulation 96 Brain cancer 202 Brain tumor(s) 248, 249, 253, 258, 260, 267, 268 detection 248, 267 MRI images 258 research 253 Breast cancer 31, 34, 48, 201, 205, 220, 248, 249, 252, 253, 257, 259, 260, 264, 268 cells 252 MRI Images 253, 257, 259 pathology detection 220 Breast malignancies 205

# С

Cancer 17, 86, 176, 177, 178, 199, 201, 205, 213, 227, 228, 232, 234, 252, 253, 260, 262, 264, 265 colorectal 178 lung 213 ovarian 205 pancreatic 205 prognosis prediction 86 risk prediction 178 therapies 177 Cardiometabolic syndrome detection 89 Cardiovascular 16, 57, 78, 79, 80, 81, 85, 89, 91.96.97 disease (CVD) 16, 57, 78, 79, 80, 81, 85, 89, 91, 96, 97 risks 81.97 Cater, tailored segmentation techniques 260 Cerebrospinal fluid 253, 260 Chatbots AI-powered assistants 213 Chemical composition 251 Clustering technique 28 CNN technique 32 Combining imaging 84 Common algorithms 12 Comprehensive data 80, 82 Computational 118, 126, 137, 172, 185, 275 complexity 126, 185 methods 118, 275 prowess 137, 172 Computed tomography (CT) 31, 47, 49, 71, 90, 150, 249, 250 pulmonary angiography 90 Computer 65, 70, 149, 171, 191, 193, 219, 274, 275, 288 program 191, 193 vision 65, 70, 149, 171, 219, 274, 275, 288 Computerized 47, 160 tomography 47 translation tools 160 Computing technology 222 Convolution neural 28, 31, 32, 45, 51, 52, 53, 56, 57, 86, 87, 89, 90, 204, 208, 238, 264, 288 networks 52, 238, 264 network and multilayer perceptron 90 networks (CNNs) 28, 31, 32, 45, 51, 52, 53, 56, 57, 86, 87, 89, 204, 208, 264, 288 Coronary artery calcium (CAC) 85

COVID-19 25, 33, 63, 66, 123, 138, 177, 220, 223, 235, 276 drug discovery 177 health education 276 outbreak forecasting 123 pandemic 63, 66, 123, 138, 220, 223, 235 CT angiography 250

# D

Data mining 5, 17, 169, 193 Decision 108 support tools 108 Decision tree (DT) 16, 17, 27, 32, 88, 95, 104, 106, 166, 168, 169, 199, 200, 204, 242, 285 algorithms 17, 27, 169 learning 200 method 32 Deep 50, 54, 57, 86, 203, 205, 208, 280, 287, 288 Boltzmann machines 50 neural networks 54, 57, 86, 203, 205, 208, 280. 287. 288 Deep learning 25, 30, 31, 34, 44, 45, 51, 54, 56, 78, 86, 172, 177, 275 applications 30 approach (DLA) 51, 177 architectures 54 -based screen techniques 31 techniques 34, 44, 45, 56, 78, 86, 172, 275 technology 25 Demographic 84, 100, 227 information 84, 100 segments 227 Depression 32, 34, 199 Devices, wristband 210 Diabetes 17, 147 mellitus 17 monitoring tools 147 risk 17 Diabetic 31, 66, 85 retinopathy 31, 66 retinopathy screening 85 Digital 31, 226 health information 226 imaging and communications in medicine 31 Discrete wavelet transform (DWT) 248, 265

#### Verma et al.

#### Subject Index

Disease(s) 10, 25, 32, 48, 61, 79, 89, 143, 147, 150, 173, 194, 238, 248, 249, 264, 288 cancer-based 238 cardiac 89 chest 238 detection 48, 143, 147, 150, 173, 194, 249, 264.288 environmental-related 10 forecasting liver 143 kidney stone 248, 249 life-threatening 143 lung 32 populations 25 prediction, cardiovascular 79 symptoms records 61 thoracic 32 Disorders 31, 35, 81, 97, 104, 125, 184, 206 depressive 206 neurological 81 prevalent eye 31 DNA copy number 205 Drug 62, 72, 140, 234, 303 detection process 140 development processes 62, 234, 303 -related hazards 72

# E

Editing 33 altered genetic 33 nucleotide 33 EHR(s) 30, 89, 201, 298 analysis 298 data 89 systems 30 and machine learning techniques 201 Electrocardiography 79 Electroencephalograms 195 Electronic 1, 3, 10, 25, 30, 57, 66, 83, 87, 89, 90, 96, 101, 109, 137, 194, 201, 221, 236, 278, 282, 297, 298 health records (EHRs) 1, 3, 10, 25, 30, 57, 66, 83, 89, 90, 96, 101, 109, 194, 201, 221, 278, 282, 297, 298 medical record (EMR) 87, 137, 236

#### F

Filtering methods 55

#### Prediction in Medicine 309

Fitness trackers and health monitoring devices 3 Fluorescein angiography (FA) 251 Fluoroscopy 250 Forecast 15, 73 outbreaks 73 services 15 Forecasting 8, 9, 10, 11, 15, 19, 20, 30, 68, 69, 140, 143, 146, 150, 240 diseases 146 drug interactions 11 epidemic 240 pneumonia 30 FURIA's performance 211 Fuzzy unordered rule induction algorithm (FURIA) 211, 212

# G

Generative adversarial networks (GANs) 51, 210, 299 Genetic engineering applications 33 Genotype information 89 Geographic information system (GIS) 9 Growth trajectory 233

# H

Health 2, 3, 24, 44, 46, 62, 73, 78, 79, 82, 85, 96, 97, 102, 138, 143, 144, 147, 149, 150, 173, 206, 207, 222, 227, 230, 235, 237, 239, 277, 282, 283 cardiovascular 78, 102 consumer 173 heart 143 information systems 2 insurance commission (HIC) 207 monitoring 24, 62, 206, 227, 237, 239 public 73, 97, 235 risk management 147 systems 96, 138, 150, 235 vascular 79 Health care 21, 208 providers 21 systems 208 Health forecasting 20 research 20 tools 20 Healthcare-associated infections (HAIs) 136, 137

Healthcare data 1, 2, 5, 7, 11, 14, 15, 26, 27, 28, 29, 35, 48, 49, 61, 62, 65, 71, 72, 74, 106, 113, 123, 124, 125, 126, 136, 139, 140, 142, 146, 147, 148, 149, 159, 171, 182, 185, 186, 187, 198, 209, 211, 214, 220, 227, 229, 230, 233, 244, 245, 271, 273, 275, 276, 280, 282 datasets 106, 211, 233 delivery 1, 72, 74, 139, 140, 159, 244 ecosystem 5, 11, 214 electronic 136 environments 26, 233 industry 1, 2, 27, 28, 29, 35, 61, 62, 71, 149, 186, 187, 229, 273, 276 machine learning 171 Management 126, 185 management systems 5 organizations 1, 2, 7, 124, 125, 142, 148, 198, 220, 227, 230 systems 11, 14, 15, 48, 49, 139, 140, 146, 147, 271, 276, 280, 282 technology 113 workforce development 186, 187 Healthier lifestyles 10, 109, 173 Heart disease 74, 97, 127, 130, 200, 230, 238 coronary 97, 238 data 200 Hemodynamic decompensation 90 Hemorrhagic fever outbreak 240 Hepatitis 17 C virus (HCV) 17 disease prediction 17 Hepatocellular carcinoma 210 Huntington's disease 35 Hybrid 17, 200 approach 17 fuzzy decision tree approach 200 Hyperplane, margin 27 Hypertension 95, 96, 97, 98, 99, 100, 101, 102, 103, 104, 105, 106, 107, 108, 109, 110, 113 detection 101, 102, 103, 106, 107, 108, 110 management of 95, 113 risk factors 109 Hypertensive retinopathy 110

# Ι

Image(s) 24, 48, 54, 55, 56, 88, 141, 203, 249, 254, 256, 257, 259, 260, 261

analysis techniques 55 cervical cytopathology 56 CLEF database 203 enhancement techniques 249, 256, 257 preprocessing 54, 254 processing 24, 48, 249, 254, 257, 259 recognition algorithms 141 segmentation 56, 88, 259, 260, 261 techniques 249, 254 Imaging 24, 46, 47, 71, 114, 148, 234, 249, 251 magnetic-resonance 71 techniques 46, 234, 249, 251 technologies 148 Imaging methods 45, 46, 48, 91, 251 medical 45, 46, 48 ophthalmic 251 Immunotherapy 33 Infectious diseases 9, 136, 140, 146, 151, 176, 278 chronic 146 outbreaks 140 Ionizing radiations 46 IoT 123, 128, 133 devices 128 sensors and wearable devices 133 systems 123

# K

Kidney 33, 66, 248, 249, 251, 260, 267, 268 disease 66 stone formation 251 stones 248, 249, 251, 260, 267, 268 transplants 33

# L

Landscape, immunogenic 208 Linear 95, 198, 238 discriminant analysis (LDA) 95, 238 regression algorithm 198 Learning algorithms 25, 34, 36, 105, 120, 122, 123, 200, 264 -based techniques 25, 34, 36 constructing machine 36 feed-forward neural network machine 264 techniques 105, 123

#### Verma et al.

#### Subject Index

Linear regression 12, 50, 112, 167, 168, 193, 196, 198, 238 combining 238 Logistic regression (LR) 95, 105, 112, 193, 199, 206, 212, 240, 241, 284, 289 Long short-term memory (LSTM) 54, 96, 106, 208, 289 Lymph node metastasis (LNM) 85

#### Μ

Machine 25, 172 first Artificial intelligence 25 intelligent 172 Machine learning 16, 17, 24, 25, 26, 27, 28, 29, 31, 33, 34, 45, 47, 49, 56, 60, 64, 65, 66, 67, 68, 69, 70, 71, 88, 119, 120, 121, 123, 138, 139, 140, 159, 163, 164, 171, 173, 178, 179, 182, 192, 194, 196, 200, 219, 228, 232, 237, 238, 239, 240, 244, 275, 276, 284, 301, 302 ethical 276 algorithms 24, 27, 67, 68, 70, 71, 119, 120, 123, 173, 182, 192, 219, 244, 284 applications 24, 25, 29, 34, 67, 139, 140, 159, 163, 237, 239, 275, 276 approaches 26, 28, 29, 66, 121 for medical imaging 56 influence 232 methods 17, 33, 60, 88, 121, 200 processes 69 systems 164, 171, 194, 196, 244, 301 techniques 16, 17, 31, 45, 47, 49, 65, 70, 71, 119, 121, 178, 179, 238, 240 technologies 64, 138, 159, 276, 302 tools 228 Magnetic resonance 31, 46, 47, 49, 57, 79, 81, 83, 84, 248, 249, 250, 253, 300, 303 angiography (MRA) 49 imaging (MRIs) 31, 46, 47, 49, 57, 79, 81, 83, 84, 248, 249, 250, 253, 300, 303 Medical 16, 17, 64, 123, 124, 141, 142, 143, 145, 147, 148, 181, 182, 191, 192, 219, 221, 224, 286, 287, 296, 300, 301 billing automation 123, 145, 182 coding 296 data 123, 124, 141, 142, 143, 181, 182, 191, 192, 219, 221, 286, 287 datasets 16, 17, 64 devices 147, 224

#### electronic 147 image synthesis 300 machine learning 301 sector research 148 Medical imaging 54, 56, 192, 277 analysis 54, 192, 277 applications 56 Medication 3, 100, 243, 244 antihypertensive 100 management 3, 243, 244 MEK protein 177 Mental health 73, 195, 279 Mild cognitive impairment (MCI) 88 ML-based 25, 29, 32, 33, 35, 36, 66, 124, 183 analysis 66 fraud detection systems 124, 183 methods 32 techniques 25, 29, 33, 35, 36 ML-powered devices 235 Mobile health 110 MRI imaging 249 Multi-omics data 96 Multiple linear regression (MLR) 205

# Ν

Naïve-Bayes methods 238 Natural language 20, 53, 67, 142, 172, 193, 195, 235, 275, 287, 288, 289, 294, 295, 296, 298 generation (NLG) 294 processing (NLP) 20, 53, 67, 172, 193, 195, 235, 275, 287, 288, 289, 294, 295, 296, 298 processing techniques 142 Networks, artificial 232, 241 Neural network (NN) 16, 27, 28, 45, 51, 55, 57, 66, 86, 87, 88, 89, 90, 106, 201, 204, 239, 241, 264, 288, 289 approach 27 -based methods 66 configuration 264 construction 57 Neurons, artificial 27, 28 Next-generation sequencing 126, 143, 144, 184 **NLP 20** algorithms 20 techniques 20 Noise 46, 54, 166, 222, 248, 257, 258, 277

#### Prediction in Medicine 311

impulsive 257, 258 Non-linear filtering technique 257 Noninvasive technique 46

### 0

Optical coherence tomography (OCT) 251

#### Р

Pathways 90, 136, 204 cardiac accessory 90 metabolic 204 Positron emission tomography (PET) 31, 46, 49, 71 Predicting diseases 9, 17, 57 Primary care trusts (PCT) 21 Probabilistic methods 21 Problems, neurological 277 Pulmonary embolism (PE) 87, 90

# Q

Quantile regression mapping (QRM) 21

# R

Radiological images 83, 288 Radiology therapy 145 Random forest (RF) 33, 88, 95, 105, 106, 167, 193, 198, 200, 204, 206, 238, 285, 289 algorithms 33, 238 principles 200 Random tree algorithms 240 Real-time whispers 195 Recurrent neural network (RNNs) 28, 44, 45, 51, 53, 54, 89, 90, 106, 208, 239, 240, 289 Reinforcement learning (RL) 24, 25, 28, 29, 30, 119, 120, 121, 122, 170, 171, 192, 193, 275, 287 Remote pharmacy services 3 Renal disease 66, 95 Restricted Boltzmann machines (RBMs) 51 Retinal 31, 79, 80 disorders 31 vasculature 80

S

Segmentation, brain tumor 253 Sensors, smartphone 110 Skills 26, 47, 243, 292, 301 computing 26 procedural 301 Skin cancer 208 Stroke 30, 66, 90, 95, 97, 143 acute ischemic 90 Support vector machines (SVM) 17, 27, 50, 88, 105, 167, 193, 196, 197, 201, 204, 205, 238, 242, 284 Systems 30, 47, 70, 98, 99, 111, 113, 125, 160, 161, 184, 199, 206, 210, 239, 280, 291, 302 cognitive behavioural analysis 206 magnetic resonance imaging 47 robotic 70

# Т

Transcription factors (TFs) 204 Tumours 31, 71, 148 malignant 148

# U

Ultrasound 46, 47, 250 cardiovascular 250 imaging 46, 47 methods 46

# V

Variables, demographic 198 Viral infections 199 Virtual reality (VR) 243, 244 Voting methods 55 VR environment 243

# W

Whole-slide images (WSIs) 201 Wireless transmission 113 Wolff-Parkinson-white syndrome 90 Workflow of deep learning 49

Verma et al.

Subject Index

# X

X-ray 46, 47 imaging system 46 radiography 46 technology 47

#### **Prediction in Medicine 313**



# Neeta Verma

Prof. Neeta Verma completed Ph.D. in computer science. She is working as professor in the Department of Computer Science Engineering, Inderprastha Engineering College Ghaziabad, India. She has more than 27 years of teaching experience with different engineering colleges. Her research area includes machine learning, data mining, weather forecasting, and soft computing. She has published over 30+ research articles in the international refereed journals and conferences. She has supervised Ph.D. scholars.



# Anjali Singhal

Prof. Anjali Singhal has over 22 years of research and teaching experience and is currently working as the professor at Inderprastha Engineering College in India. She had completed a Ph.D. in computer science & engineering. Her specializations are machine learning, database management systems, and information security. She has published many research articles in international refereed journals and conferences. She has published many patents and a number of chapters with reputed publishers. She is a professional member of IEEE.



# Vijai Singh

Prof. Vijai Singh currently working as professor and head CSE at Inderprastha Engineering College with 17 years of teaching/research experience in academia. He has completed Ph.D. and M.Tech in computer science & Engg from UTU Dehradoon (State University). He is GATE qualified. He has published over 30 research articles in international refereed journals and conferences. He has completed three sponsored research projects and is also a professional member of IEEE, CSI, and IACSIT Singapore.



# Manoj Kumar

Dr. Manoj Kumar completed Ph.D. from The Northcap University. He has more than twelve years of research and teaching experience and is currently working on the post of associate professor-Cyber Security at University of Wollongong in Dubai. His specializations are machine learning and medical imaging, information security, digital image processing, and digital forensics. He has published over 125 research articles in international refereed journals and conferences. He has delivered several guest lectures, seminars, keynotes and chaired many sessions at various reputed conferences. He has published over 10 books with famous publishers like Springer, Taylor & Francis and CRC Press, etc. He has received the Best Researcher Award in 2020, 2021 from internationally recognized bodies. He has mentored two research projects and is a member of ACM, IAENG, ISTS and UACEE, etc.